A Novel Approach of Energy Efficient Routing Protocol Using Pleach and PSO_ACO in WSN

Jansi bansal¹, Aseem Sharma² ¹student, SVIET, ECE, Patiala, Punjab ²Assistant Professor, SVIET, ECE, Patiala, Punjab

Abstract- Wireless sensor network (WSN) is a group of nodes that are connected to each other by wireless connection. WSN work on the dynamic topology of the network because positions of nodes in the wireless network are changing continuously. The nodes in WSN are basically made up of small electronics device which are used for sensing, computing and transmitting the data. The nodes are run on the battery power during communication process. The battery consumption in WSN is very high due to high computation operations on it. In the recent years WSN grows as a highlypopular research area andits practical applicability also increased to provide effective computation. By considering the network structure routing is categorized into two parts that are flat and hierarchical routing. In this proposed work cluster are made by Grey Wolf optimization (PSO_ACO) on the basis of distance and energy parameters. The cluster head is also selected on the basis of PSO_ACO and Pleach in three different metrics. At the end the performance evaluation of the proposed work is compared with the existing approach Low Energy Adaptive Clustering Hierarchy (LEACH) on the parameters of throughput, dead node, alive nodes and energy.

I. INTRODUCTION

WSNs are the application based networks which consist of a number of sensor nodes. WSN is a composition of hundreds of sensor devices which communicate with wireless networks with the help of limited energy consuming routing protocols.Wireless Sensor networkshare dense wireless networks of small, inexpensive, low-power, distributed autonomous sensors which accumulate and propagate environmental data to facilitate monitoring and controlling of physical environments from remote locations with better accuracy. Generally, it is assumed that each sensor in a network has certain constraints with respect to its energy source, power, memory and computingcapabilities. It contains a gateway that provides wireless connectivity back to the wired world and distributed nodes.

WSN nodes have constrained battery limit. To build the life expectancy of WSN the usage of vitality in a productive way is a most normal issue. As the utilization of WSN are expanding step by step and has numerous varieties like target following condition observing, air contamination checking and so on. These applications require fast correspondence between sensor nodes. The main goal of this research is to provide the energy efficient routing protocol. These protocols are used to provide efficient data transfer between sensor and the sink. In the development of the protocol energy consumption is the main concern because the energy resources of sensor nodes are limited.

RELATED STUDY

Shekle et al. proposed a congestion-aware routing protocol in the wireless sensor network. It works on the opportunistic theory and selects the optimized route. For scheduling on the network, it uses sleep mechanism. The proposed protocol reduced the congestion on the network and enhances the node's life and entire network life time. It also reduced the partitioning of the network. It mainly used to provide the appropriate path on the wireless network to the nodes [1].

II.

Jumira et al. describe about a routing approach named as energy efficient beaconless geographic routing with energy supply (EBGRES). It provides source to sink loop free routing. It reduces the communication overhead without using neighbor. It can determine the duty cycle of the each node and estimates the budget for each node. Every node send data packet and then control the message. This technique works on the handshake and timer assignment function. In this paper, lower and upper bounds estimated hops are used to count the energy consumption [2].

Luo, H. et al formulatethe energy efficient data gathering algorithm. In this paper, a novel routing algorithm termed as adaptive fusion steiner tree (AFST) is designed. It gives an optimization on cost for data transmission and fusion. It also helps to evaluate the benefits and cost of data fusion along information routes. It adaptively adjusts weather fusion a particular node. AFST performs better than existing algorithms like secure localization technique (SLT), shortest path routing tree (SPT) and minimum fusion steiner tree (MIFST). It has been concluded based on analytical and experimental results [3].

Chang, et al presented a routing protocol named as maximum energy cluster head (MECH). It has the properties of selfconfiguration and hierarchical tree. In several aspects, MECH has improved Low-Energy Adaptive Clustering Hierarchy (LEACH). In MECH, clusters are formed based on radio range and number of cluster members. The topology of the cluster network is distributed more equally and based on construction of cluster. It also propose a hierarchical tree routing method that can reduce the distance of the cluster-head to the base station [4].

Zhang et al. define a novel approach based on geographic routing called as Energy-Efficient Geographic Routing (EEGR). In this, geographical information and power characteristics are used for forward decision making. It is a loop-free protocol and based on hop count for sensor to sink packet delivery. This paper analyzed the energy dissipation and energy consumption. The simulation results of this paper show that EEGR provides better results by using the local information [5].

Wu, Shibo et al. presented the geographical power efficient routing (GPER) for wireless sensor network. In this routing process, each node is able to make local decision based on how far to transmit the data. It works in very scalable and power efficient way. Each node establishes a sub-destination in its maximum radio range. The node, however, may decide to relay the packet to this sub-destination through an intermediary node, if it preserve power. The simulation result of this paper shows that it saves the energy and provides more efficient results [6].

Agrawal, Deepika, et al. introduced an unequal clustering algorithm which is based on Fuzzy rule to enhance the lifetime of the wireless sensor network in this paper. It balanced the energy consumption by making the unequal clusters. Cluster heads are selected by using the fuzzy logic. Density, energy and base station distance are the input variables of the network. Rank and competition radius are the outputs of the fuzzy system. The performance of the proposed algorithm is compared with existing protocols and found that the proposed algorithm performs effectively in this work[7].

Kirubakaran et al. IW- MAC (invite and wait) protocol is proposed to provide efficient wireless sensor networks. This protocol is used to provide the efficient use of battery power by sensor nodes. It transfers the minimum control packets and maximum data packet in the given time. Energy on the nodes is used to transfer the data and reduce the overhead of control packets and channel reservation. This approach is used to save the energy during the data transmission on the nodes[8].

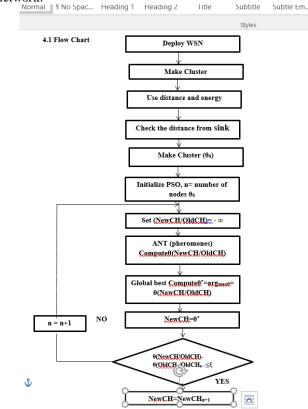
Gowtham et al. proposed congestion control and packet recovery in cross-layer approach. It reduced the problem occurred by the traffic like congestion and contention on the data link layer and transport layer. This protocol recovers the missing packets by storing the copy of the data packets. To avoid the congestion on the network it assigns the priority to the nodes for transmitting data. On the basis of priority, the packets are transmitted to the next node. The packet which has the highest priority transmitted first and then next according to the assigned priority. The performance of the packet is tested on the simulator and gives effective results[9].

ISSN: 2393-9028 (PRINT) | ISSN: 2348-2281 (ONLINE)

Swain et al. work on the diagnosis of fault in the wireless network and proposed a protocol for it named as Heterogeneous Fault Diagnosis Protocol. This protocol consists of three phases that are clustering phase, fault detection phase, and fault classification phase. This method detects the faulty nodes and classification is done by using probabilistic neural network protocol. The simulation result of the proposed method is tested on NS-2 simulator[10].

III. PROPOSED METHODLOGY

This section of the paper explains the proposed methodology of the work that is based on the wireless sensor network and Grey Wolf Optimization algorithm with LEACH. The LEACH algorithm is basically a media access control protocol which is used for clustering and routing in the wireless network. This algorithm is mainly used in this work to reduce the energy consumption to create and maintain the clusters in network.



Proposed Technique

Step 1: Deploy the wireless sensor network.

Step 2: Make the cluster of nodes in WSN

Step 3: Use the distance and energy of the nodes.

Step 4: Check the distance from the sink node.

Step 5: Initialize the PSO_ACO and input the population as nodes.

Step 6: Set (NewCH/ OldCH) = - ∞

INTERNATIONAL JOURNAL OF RESEARCH IN ELECTRONICS AND COMPUTER ENGINEERING

A UNIT OF I2OR

IJRECE VOL. 6 ISSUE 3 (JULY - SEPTEMBER 2018)

Step 7: After this compute the fitness function objective function.

Step 8: Update the value of cluster head θ^*

Step 9: Analyze the value of dead node, live node, throughput and energy of nodes.

IV. RESULTS AND DISCUSSION

In this section the comparison of three algorithms PSO_ACO Leach, PLEACH Leach and Leach algorithm is performed. The comparison based on the number of rounds and the nodes in the cloud. The comparison I based of the following parameters Live Nodes, Dead Nodes, Throughput, Average residual Energy.




Fig.1: Number of live nodes in PSO_ACO Leach, PLEACH Leach and Leach

The above given Figure.1 represents the live nodes in the number of rounds on the three algorithms PSO_ACO Leach, PLEACH Leach and Leach. The Blue line on the graph represents the PSO_ACO Leach, red line represents the PLEACH leach nodes and Yellow Line represents the Leach. The round starts from the 0 to 1000 and the maximum number of live node is present in round 200 and changes according to the number of nodes changes.

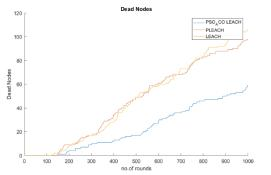


Fig.2: Number of Dead nodes in PSO_ACO Leach, PLEACH Leach and Leach

The above given Figure. 2 represents the Dead nodes in the number of rounds on the three algorithms PSO_ACO Leach, PLEACH Leach and Leach. The Blue line on the graph represents the PSO_ACO Leach, red line represents the PLEACH leach nodes and Yellow Line represents the Leach.

ISSN: 2393-9028 (PRINT) | ISSN: 2348-2281 (ONLINE)

The round starts from the 0 to 1000 and the minimum number of dead node is present in round 150 and changes according to the number of nodes changes.




Fig.3: Throughputs on PSO_ACO Leach, PLEACH Leach and Leach

The above given Fig.3 represents the throughput in the number of rounds on the two algorithms PSO_ACO Leach and PLEACH Leach. The Blue line on the graph represents the PSO_ACO Leach, red line represents the PLEACH leach nodes and Yellow Line represents the Leach. The throughput of the grey wolf optimization algorithm with Leach is better than the existing PLEACH and Leach.




Fig.4: Average Residual Energy on PSO_ACO Leach, PLEACH Leach and Leach

The above given Figure 1.4 represents the average residual energy in the number of rounds on the two algorithms PSO_ACO Leach and PLEACH Leach. The Blue line on the graph represents the red line represents the PLEACH leach nodes and Yellow Line represents the Leach. The average residual energy of the grey wolf optimization algorithm with Leach is better than the existing PLEACH and Leach.

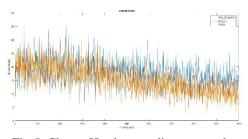


Fig.5: Cluster Heads according to rounds

IJRECE VOL. 6 ISSUE 3 (JULY - SEPTEMBER 2018)

The above given Figure 1.5 represents the cluster head in the number of rounds on the two algorithms PSO_ACO Leach, PLEACH Leach and Leach algorithm. The Blue line on the graph represents the PSO_ACO Leach red line represents the PLEACH leach nodes and Yellow Line represents the Leach. The spike in the graph represents the changes in the algorithms according to the rounds.

V. COCNCLUSION

In the proposed work particle swarm optimization algorithm is used to provide the optimal result in the nodes of WSN. PSO ACO work on the biological behavior of the swarms provides n effective solution. In this work PSO ACO is used for selection of cluster heads according to their size. It works on the alive nodes, dead nodes and the energy consumption by the nodes. The results depicts that the PSO_ACO performs better than the existing approach PLEACH LEACH and Leach in every scenario. The proposed is enhanced by including more parameters to take the decision in cluster selection. The approaches based on the cluster head characteristics are important in energy efficient routing. The data delivery rate is enhanced by reducing the nodes failure. The scheduling mechanism is also used to achieve the effective performance and it is useful in the achievement of future goals.

VI. REFERENCES

 Shelke, Maya, AkshayMalhotra, and Parikshit N. Mahalle."Congestion-Aware Opportunistic Routing Protocol in Wireless Sensor Networks." Smart Computing and Informatics.Springer, Singapore, 2018.63-72.

ISSN: 2393-9028 (PRINT) | ISSN: 2348-2281 (ONLINE)

- [2]. Jumira, Oswald, RiaanWolhuter, and SheraliZeadally. "Energy-efficient beaconless geographic routing in energy harvested wireless sensor networks." Concurrency and Computation: Practice and Experience 25.1 (2013): 58-84.
- [3]. Luo, H., Luo, J., Liu, Y., & Das, S. K. (2006). Adaptive data fusion for energy efficient routing in wireless sensor networks. IEEE Transactions on computers, 55(10), 1286-1299.
- [4]. Chang, Ruay-Shiung, and Chia-JouKuo. "An energy efficient routing mechanism for wireless sensor networks." Advanced Information Networking and Applications, 2006.AINA 2006.20th International Conference on Vol. 2.IEEE, 2006.
- [5]. Zhang, Haibo, and Hong Shen. "Eegr: Energy-efficient geographic routing inwireless sensor networks." Parallel Processing, 2007.ICPP 2007.International Conference on.IEEE, 2007.
- [6]. Wu, Shibo, and K. SelcukCandan. "GPER: Geographic power efficient routing in sensor networks." Network Protocols, 2004.ICNP 2004.Proceedings of the 12th IEEE International Conference on.IEEE, 2004.
- [7]. Agrawal, Deepika, and SudhakarPandey. "FUCA: Fuzzy-based unequal clustering algorithm to prolong the lifetime of wireless sensor networks." International Journal of Communication Systems 31.2 (2018).
- [8]. Kirubakaran, M. K., and N. Sankarram. "IW-MAC: a invite and wait MAC protocol for power efficient wireless sensor networks." Journal of Ambient Intelligence and Humanized Computing (2018): 1-12.
- [9]. Gowtham, M. S., and KamalrajSubramaniam. "Congestion control and packet recovery for cross layer approach in MANET." Cluster Computing (2018): 1-8.
- [10].Swain, RakeshRanjan, Pabitra Mohan Khilar, and Sourav Kumar Bhoi. "Heterogeneous fault diagnosis for wireless sensor networks." Ad Hoc Networks 69 (2018): 15-37.