# Supporting Full Duplex Communication Using Enhanced AOMDV Protocol in Ad hoc Networks

P.Suneetha, PG student(Dsce) ,E.C.E Department QIS College Of Engineering And Technology, K.C. Kullayappa Naik, Associate professor, E.C.E Department QIS College Of Engineering And Technology, Ongole, Andhra pradesh,523001.

*Abstract*- In order to proficiently maintain a bidirectional data flow among a source and destination pair, a 'bidirectional route' must be generated on each Full Duplex (FD) connection in the route. We have the Ad hoc On-demand Multipath Distance Vector routing (AOMDV) protocol seeks to detect various disjoint paths for a source and destination pair. But, the AOMDV protocol does not support Full Duplex (Bidirectional) communication as destination will not record reverse path to source and cannot transfer data simultaneously. To overcome from such issue, in this paper we modified AOMDV protocol into BAOMDV it support Full Duplex communication, while path discovery destination will track all reverse path to source under link disjoint communication and later destination will transfer data to source from same reverse path without interference.

*Keywords-* Mobile Ad hoc Networks, Routing, Full Duplex Transmission, Packet Delivery Ratio

### I. INTRODUCTION

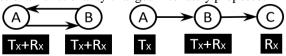
Recent developments in ad hoc Wi-Fi networking have removed the requirement of constant infrastructure (primary base station as required in mobile networking) for conversation among users in a community and elevated the possibility of Wi-Fi networking. These networks termed as cellular advert hoc networks (MANET) are a collection of independent terminals that speak with every different by means of forming a multihop radio network and keeping connectivity in a decentralized way. MANET and, particularly, Wi-Fi sensor networks (WSNs) are locating increasing applications in communication between users in a battlefield, emergency-relief-personal coordinating efforts, earthquake aftermath, natural disaster comfort, wired houses, and in nowadays enormously mobile enterprise surroundings. Ad hoc wireless networks were a famous challenge of research due to its simple protocol and its independence from constant infrastructures.

Ad hoc On-Demand Distance Vector Routing (AODV) gives loop free routes even at the same time as repairing broken hyperlinks due to the fact the protocol does now not require worldwide periodic routing commercials the demand on the general bandwidth to be had to the mo bile nodes is considerably less than in the ones protocols that do necessitate such commercials. AODV uses symmetric links between neighboring nodes. It does not attempt to comply with paths between nodes whilst one of the nodes cannot hear the alternative one.

In the basic AODV route discovery technique, a opposite path to the source is formed at intermediate nodes and the destination on listening to the primary copy of a course request. Additional copies of the same direction request which may additionally arrive through trade opposite paths are omitted. In addition, the vacation spot replies handiest to the first course request. The route respond from the vacation spot traces back the opposite course hop through hop and all through this procedure sets up the forward direction to the destination at every hop. AOMDV augments the primary AODV course discovery process in two methods. First, alternate loop-loose opposite paths are shaped at intermediate nodes and the destination by using the routing information received via duplicate direction request copies. Second, the destination generates more than one route replies. These replies travel along more than one loop-loose opposite paths to the supply established for the duration of the route request propagation section to yield more than one loop-loose ahead paths to the vacation spot.

On the opposite hand, the design of community protocols for directional communication has received lot of attention currently. Since the usage of directional antenna can incorporate the sign electricity within a slender beam, it decreases the interference amongst neighboring nodes, will increase the spatial reuse, and maintains the signal best over a long distance hyperlink. Further, a node ready with multibeam smart antennas (MBSA) can transmit and acquire packets in multiple beams concurrently.

Recently, a network which includes full duplex (FD) links with multi-beam directional functionality; similarly, a directional MAC scheme for FD nodes with multibeam directional functionality changed into lately proposed.



(a) Full-duplex (bidirectional) (b) Full-duplex (secondary transmission) Fig.1: Two Dissimilar types of FD communication among nodes

A UNIT OF I2OR

### IJRECE VOL. 7 ISSUE 2 APR.-JUNE 2019

In order to efficiently guide a bidirectional records waft among a source and vacation spot pair, a 'bidirectional direction' ought to be fashioned on every FD hyperlink within the direction. An illustration of multipath bidirectional routes is given in Fig.1, in which bidirectional routes are shaped between the supply node S and destination node D (routes SA-E-H-D and S-B-F-I-D). The use of FD nodes can permit the bidirectional information transmission on every hyperlink inside the path.

### II. RELATED WORK

Among the on-demand conventions, multipath conventions have a generally more noteworthy capacity to decrease the course revelation recurrence than single way conventions. Onrequest multipath conventions find numerous ways between the source and the goal in a solitary course revelation. In this way, another course disclosure is required just when every one of these ways come up short.

Late research on full-duplex chiefly focuses on the equipment execution of full-duplex radio handsets. For instance, it has understood a solitary channel full-duplex framework over 802.15.4 radios through uninvolved reception apparatus retraction joined with simple self impedance crossing out. Some different examinations further improved their structure. As of late, Bharadia et al. actualized the primary practical, full-duplex WiFi radio with a private reception apparatus. Be that as it may, we don't know about any work on MAC plot appropriate to full-duplex, multi-bar radio connections. They will utilize full-duplex connections for bypass bar interchanges, and a stream can experience another bar if current bar is occupied, and utilizes a transfer hub with fullduplex capacity to accomplish reroute transmissions.

J. Qi, F. Hu, X. Li, Koushik K M and S. Kumar have manufactured a 3-ENT (all through effective, sticking strong, and savvy interchanges) MAC conspire for portable, fullduplex, and multi-bar airborne systems. The throughputproductive MAC depends on the mix of rateless codes and multi-shaft information conveyance. The counter sticking capacity is accomplished through encoding of between landing times between parcels. Also, the intelligent traffic forecast models can assist the hub with preparing the cradle parameters in each bar so as to accomplish a smooth, low misfortune rate interchanges. Their subsequent stage work will concentrate on the full-duplex directing plan under multishaft receiving wires. Particularly they will plan a cross-layer steering/MAC conspire dependent on multi-bar throughput enhancement show.

A novel multi-pillar directing convention dependent on precious stone chain development was proposed by K. Bao, F. Hu, E. Bentley and S. Kumar. The cross-layer directing plan means to completely abuse the capability of MBDAs by improving the use rate of shafts. An unmistakable component of RDC directing is that it set up a couple of sideways around

### ISSN: 2393-9028 (PRINT) | ISSN: 2348-2281 (ONLINE)

the principle way, so as to use the numerous light emissions hub for simultaneous parcel transmission and gathering tasks. A ripple to-ripple, limited schedule control was additionally intended to accomplish pipelined transmissions in various swells. Their reproductions have shown the unrivaled throughput and postpone execution of the proposed plan.

### III. FRAMEWORK

### A. Overview of the Proposed System

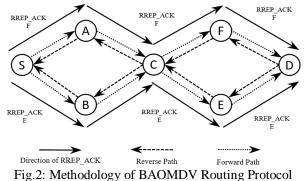
In this paper we proposes a new BAOMDV routing protocol this is capable of forming more than one, completely overlapped bidirectional routes between a supply and destination pair within the mobile advert-hoc network, inclusive of directional FD nodes. The BAOMDV scheme uses the route request (RREQ) and route respond (RREP) packets to shape the routes. But, routing desk structure is modified to help directional verbal exchange by way of introducing the 'Next hop beam' area, which shows the course of the beam in which a packet desires to be despatched with a purpose to attain the 'Next-hop' node towards the vacation spot. Further, the reverse routes are fashioned to use the precise same nodes as of their forward routes. Thus, our scheme guarantees the same range of forward and reverse paths between every source and destination pair. Note that the overlapped bidirectional routes are more efficient given that they use fewer nodes and/or beams along the trails. From the routing attitude, they reduce the variety of high-priced route discoveries in the community. In cellular scenarios, our scheme could outperform the existing schemes considering that more opportunity opposite routes can be formed. From the MAC layer angle, they introduce less overhead and greater efficaciously assist bidirectional visitors on the link per beam.

### B. Methodology

In BAOMDV, we attempt to do the equal for opposite routes as nicely via the use of the RREP\_ACK packet. Specifically, when a RREP is acquired and the forward direction is installation, the source responds to each time-honored RREP with an RREP\_ACK packet, to confirm all the link-disjoint routes that would be stored in the routing table at the destination.

RREP\_ACK packet consists of the reverse route's last hop (Last-rphop) and ahead course's remaining hop (Last-fphop) that is unique for each of the more than one link-disjoint path from supply to vacation spot to make sure the disjointness of each course.

At destination node, whilst a RREP\_ACK packet is acquired, the opposite course to supply is updated. The reverse direction fashioned the usage of RREP\_ACK is usually link-disjoint because the RREP\_ACK traverses again the hyperlink-disjoint ahead path formed by the RREP packets. The opposite direction to supply obtained from the RREP\_ACK is stored inside the routing desk of destination. Once the route is mounted, the destination node can begin its date transmission to source.

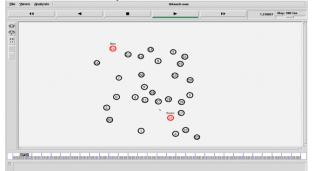


From the fig1, the source node S generates both RREP\_ACK(F) and RREP\_ACK(E) in response to RREP(F) and RREP(E), respectively. RREP\_ACK(F), which has the 'Last-rphop' as A and 'Last-fphop' as node F, is forwarded the use of S-A-C-F-D direction. Whereas the RREP ACK(E). which has the 'Last-rphop' as node B and 'Last-fphop' as node E, is forwarded the usage of S-BC-E-D path. At the destination node D, when RREP\_ACK(F) is checked and it is determined that it has a hyperlink-disjoint course, the path from the vacation spot to the source [D-F-C-A-S] is established. Similarly some other route [D-E-C-B-S] is set up the use of RREP\_ACK(E).

Finally, supply node S has two forward routes [S-A-C-FD] and [S-B-C-E-D], and the vacation spot node D has opposite routes [D-F-C-A-S] and [D-E-C-B-S]. Thus through the usage of our BAOMDV routing protocol, we are able to shape an identical quantity of absolutely overlapped forward and opposite paths among source and destination nodes.

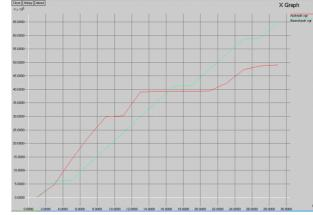
### IV. EXPERIMENTAL RESULTS

Our experiments are doing through the NS2 simulator. In our experiment, we are developing both AODV protocol and Modified BAOMDV protocol. To design these two protocols, we need to create network by giving the node size in the simulator. After generating the network, the route discovery will be processed from the source to destination for both AODV and BAOMDV protocols.



During network simulation, we can see data transfer from source to destination and from destination to source via reverse path simultaneously.

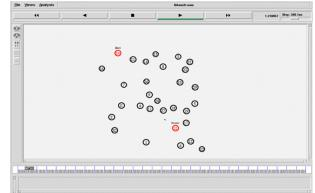
After data transmission through the both protocols, we can view the packet delivery ratio among the two protocols by using NS2 command.



### Packet delivery ratio:

30	241.77	243.14
40	236.96	247.19
50	19.35	67.76
60	11.83	32.02
	50	50 19.35

The above graph describes that the packet delivery ratio comparison between the AODV and BAOMDV protocols. In above graph red line is for AODV PDR and green line is for BAOMDV PDR.



INTERNATIONAL JOURNAL OF RESEARCH IN ELECTRONICS AND COMPUTER ENGINEERING A UNIT OF I2OR 1848 | Page

### 30,0000 Peddel Pay.sgr 20,0000 Peandodel Pay.sgr Baomodel Pay.sg

### End TO End delay ratio:

S.No	Nodes	AODV (milli sec)	BAOMDV (milli sec)
1	30	50.73	20.662
2	40	39.352	15.419
3	50	59.627	20.667
4	60	40.755	11.232

In above graph x-axis represents time and y-axis represents PDR at that time.

### V. CONCLUSION

In this paper, we investigated wireless ad-hoc networks equipped with FD nodes. We discussed the necessity of finding the multiple disjoint bidirectional routes in the network that make the most efficient use of FD nodes. The limitations of AOMDV and OAOMDV, in finding the multiple bidirectional routes for FD nodes, were studied. A novel, enhanced BAOMDV routing protocol was designed that overcomes the limitations of existing AOMDV based routing protocols in finding the completely overlapped bidirectional routes. Our simulation results demonstrated the advantage of our BAOMDV scheme over AOMDV and OAOMDV schemes, in terms of packet delivery ratio and end-to-end delay,

## ISSN: 2393-9028 (PRINT) | ISSN: 2348-2281 (ONLINE)

### VI. REFERENCES

- P.Suneetha, K.C.Kullayappa Naik, Achieving, "Bidirectional Ad-hoc On-Demand Multipath Distance Vector(BAOMDV) routing Protocal"l, QIS College Of Engeneering and Technology, Ongole, May 2019.
- [2]. J. Qi, F. Hu, X. Li, Koushik K M and S. Kumar, "3-ent (Resilient, Intelligent, and Efficient) Medium Access Control for Full-Duplex, Jamming-Aware, Directional Airborne Networks," Computer Networks, doi: 10.1016/j.comnet.2017.09.002, September 2017.
- [3]. J. I. Choi, M. Jain, K. Srinivasan, P. Levis, and S. Katti, "Achieving Single Channel, Full Duplex Wireless Communication," in Proceedings of the Sixteenth Annual International Conference on Mobile Computing and Networking, ser. MobiCom '10. New York, NY, USA: ACM, 2010, pp. 1–12.
- [4]. E. Aryafar, M. A. Khojastepour, K. Sundaresan, S. Rangarajan, and M. Chiang, "MIDU: Enabling MIMO Full Duplex," in Proceedings of the 18th Annual International Conference on Mobile Computing and Networking, ser. Mobicom '12. New York, NY, USA: ACM, 2012 pp. 257–268.
- [5]. D. Bharadia, E. McMilin, and S. Katti, "Full Duplex Radios," SIGCOMM Comput. Commun. Rev., vol. 43, no. 4, pp. 375–386, Aug. 2013
- [6]. M. Jain, J. I. Choi, T. Kim, D. Bharadia, S. Seth, K. Srinivasan, P. Levis, S. Katti, and P. Sinha, "Practical, Real-time, Full Duplex Wireless," in Proceedings of the 17th Annual International Conference on Mobile Computing and Networking, ser. MobiCom '11. New York, NY, USA: ACM, 2011, pp. 301–312.
- [7]. K. Bao, F. Hu, E. Bentley and S. Kumar, "Diamond-Shaped Mesh Network Routing with Cross-Layer Design to Explore the Benefits of MultiBeam Smart Antennas," 25th Int. Conf. Comp. Comm. Net. (ICCCN), pp. 1-5, August 2016.
- [8]. C. Perkins, E. Belding-Royer and S. Das, "Ad hoc On-Demand Distance Vector (AODV) Routing," IETF, RFC 3561, July 2003.
- [9]. M. K. Marina and S. R. Das, "Ad hoc on-demand multipath distance vector routing," Wirel. Commun. Mob. Comput., vol. 6, pp. 969-988, 2006.
- [10]. Y. YuHua, C. HuiMin and M. Jia, "An Optimized Ad-hoc Ondemand Multipath Distance Vector (AOMDV) Routing Protocol," Asia-Pacific Conf. on Commun., Perth, Western Australia, pp. 3-5, October 2005.
- [11]. W. Cheng, X. Zhang and H. Zhang, "RTS/FCTS Mechanism based FullDuplex MAC Protocol for Wireless Networks," Proc. IEEE GLOBECOM, pp. 5017-22, December