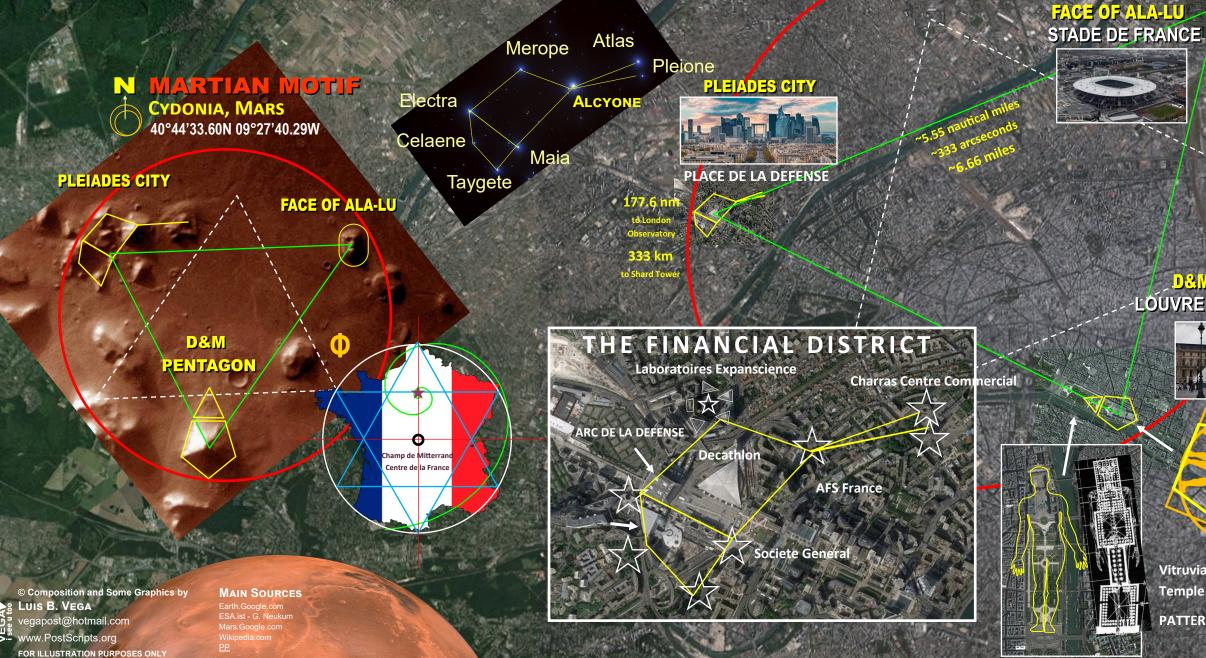
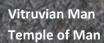
PARIS CYDONIA STAR MAP MARTIAN MOTIF TRIANGULATION PATTERN



Ala-lu **Rebel King**

D&M PENTAGON LOUVRE GLASS PYRAMID





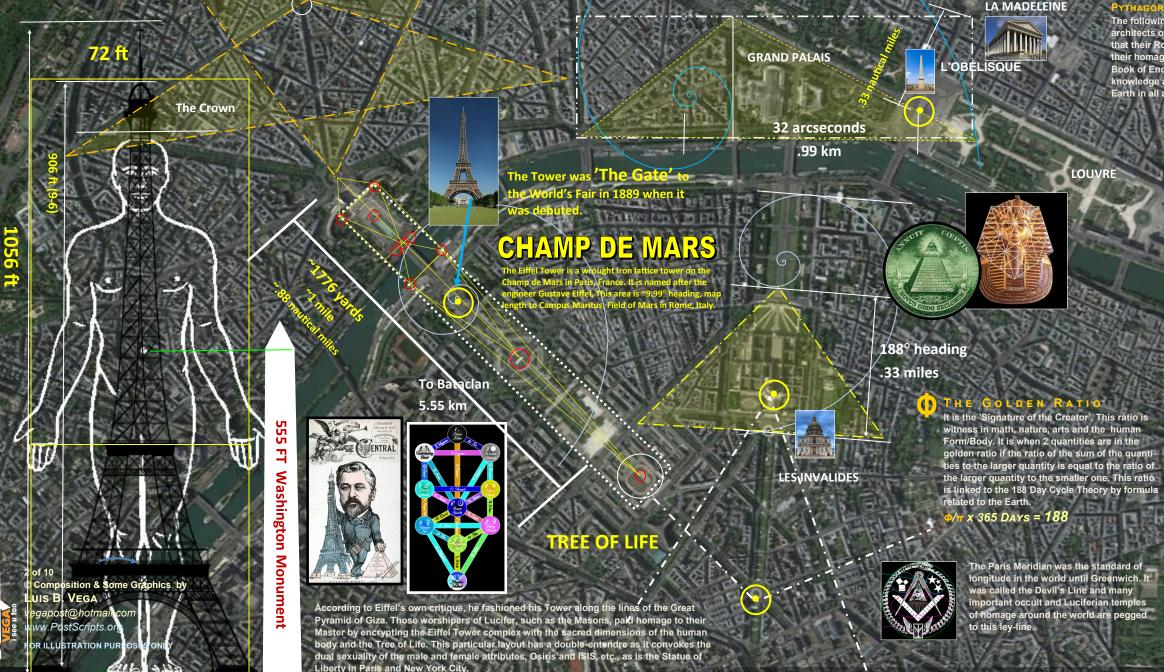
PATTERN



Google earth

Imagery Date: 6/20/2014 48°52'52.06" N 2°15'05.42" E elev 59 ft eye alt 15.58 mi

Out of all the modern Luciferian world capitals, Paris is by far the most elaborate in terms of the extent to which the designers and architects went to fashion the city grid to sacred ley-lines based on the ancient Atlantean and occultic measurements.. The city core layout is replete with a wealth of sacred geometry and measurements. This particular illustration is just but one portion of the highlights that show the incorporation of the Tree of Live motif, the Golden Mean or Section phi ratio and the iconoclastic illuminati All-Seeing Eye pyramids of the Fallen Ones. The unique landmarks such as the Eiffel Tower for example are tashioned to the phi ratio but more than that, it is in proportion the human form, or the body. The core layout of the city is a tribute to the gods of Egypt and Babylon with a primary theme and emphases on the god of Mars, aka, Lucifer.



aris

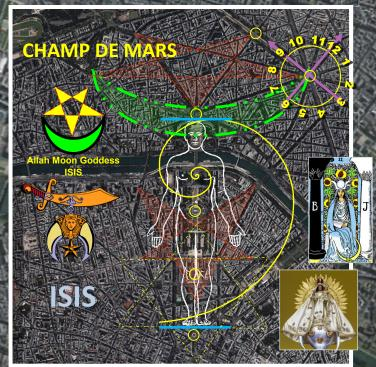
2

ABG

720 UB

5-22.0882

The following are but a few examples of the amazing amount of sacred Geometria that the architects of Paris infused into the core of the city. Since the Kings of France believed that their Royal Blood was of divine right and origin, they spared no expense to encrypt their homage to their celestial masters. Such were given the forbidden knowledge per the Book of Enoch of how to make war, have abortions and work with metals. That secret ledge and more have been regulated by their secret societies that lord it over all the Earth in all aspects of institutions



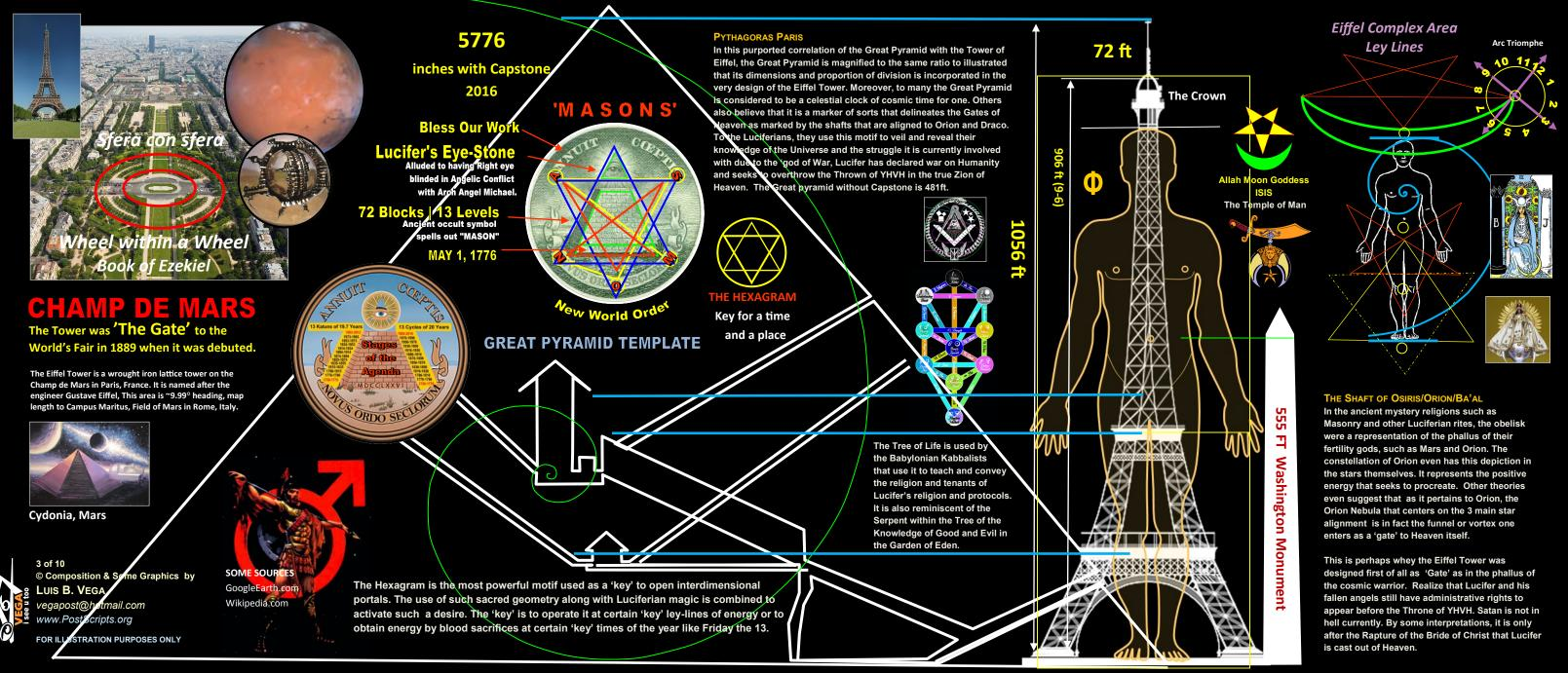
In one possible rendition of the sacred ley-lines, one can extrapolate a duality of the depiction. On one hand, the Eiffel Tower complex incorporates the proportion of a human body and in phi ratio no less. This is interwoven with the Tree of Life motif and can be attributed also to the female goddess ISIS, Queen of Heaven as she is perched on the Crescent Moon. The elongated pentagram at the core also serves to fashion double wings as in a Cherub. The Male attribute is rendered with the human body is reversed and the Eiffel Tower becomes the phallus. In this position the various other ley-lines correspond exactly.

Google earth

Imagery Date: 4/15/2014 48°51'32.38" N 2°18'46.93" E elev 113 ft eye alt 19841 ft 🔘

PARIS A LA PLEIADES

The purpose of this illustration is to suggest that based on Eiffel's own assertions, the Tower was a rendition of the Great Pyramid of Giza. The illustration will depict the possible correlations that are based on the signature phi ratio proportions of each. Moreover the Great Pyramid as is the Eiffel Tower is a microcosm of the human body. Each level has an anatomical correlations directly associated to the organs of a human body. As the human body has the nervous system enveloped like a serpent in the spinal column, the 33 vertebras is seen to many as a 'pyramid' with the chakras of similar ley-lines as energy points that channels current of electricity from the brain. In essence each mental though is converted to chemical signals and manifested in biological elements/tissues, etc. In similar fashion the Earth, as a living organism is fashioned in a similar model.





17 M 140 The purpose of this illustration is to approximate several lay-lines that appear to depict the classical Luciferian occultic signatures. The core template centers on the Louvre. This study strongly suggests that the Louvre is patterned after the Luxor Temple of Man. There is a distinct bend in the Temple as in the River Seine. The proportions are that of a human body and in phi ratio. Moreover the Template appears to be superimposed with the other Luciferian motif of the Owl or Molech. It has outstretched wings. This Owl motif stares with a seemingly 3rd eye that corresponds to the phallus of

196925 the Temple Man template. The end of the Owl configuration terminates at the Place de la Concorde with apparent feather markings. 15.27

S CAR STOR





SOME SOURCES GoogleEarth.com Wikipedia.com

nother possible association of this Temple of Man template is that the configuration also nearly matches the layout of Washington CD. The White House, Obelisk, Jefferson Memorial, the Mall and Owl that encompasses the Capital Building are like the Louvre layout.

PALA

LA MADELEINE

5

5

F1 Ga

miles

GARNIER

The Louvre complex appears to be a mirror of

mathematical measureme with corresponding 666 associations and other

occultic and Cabbalistic motifs as the Pentagram

The Pentagram is slanted to convey the other

Luciferian signature of As Above, So Below with one wing of he Owl going down

and the other going up.

88 nautical miles circumference from

'head' to start of

Place de la Concorde

miles to Versailles TOP OF 'PYRAMID'

L'OBÉLISQUE

ass sections

SSEMBLEE NATIONALE



FLIFE

Template

REE

0.000

The Temple of Man The Tree of Life m elongated to resemble the Obe

The Temple's geometry is based on human proportions. Some suggest that as the Earth is as a 'body' in form, so is the Cosmos. The proportions of the human body can be found embodied likewise in the Earth's geometry of the temple's proportions (Golden Ratio). The Luxor temple is, among other things, a symbolic representation of both the human Body and Earth's circuitry that is affected by energy Point (chakras) and energy vortices locations. The Temple of Man is a perfect example of how ancient architecture was used as a symbolic representation of the physical body being projected beyond the physical realm.

> The same Luciferian templates are dedicated to the god of War, Mar and Molech are the 'stamp' of who runs the world; for the time being. Another motif is the Tree of Live. The Louvre with its extension of the Champs Elysee configures these ley-lines of energy with the serpent running through the points.

> > This study strongly suggests that the fransfer of power, that is spiritually, politically, economically and militarily from Egypt to France occurs as the Obelisk was transferred by Napoleon, who was a type and shadow of the coming AntiChrist. The Louvre complex is signifying the completion of the Obelisk that was removed to the Place de Concorde along with the Louvre nirrors the Temple of Man of Luxor. This transference of the 'Spirit of Egypt' and their 'gods' occurs also in such places as the Vatican, the City of London, Washington DC, Philadelphia and other ancient pyramid sites. The Obelisks served as a sort of antennae that synchronized the local resonances for extra-sensory activities controlled by the Priestly class in league with Luciferian Fallen Angels that bestowed power and authority.

le earth

The purpose of this illustration is to suggest that the Champ Elysees ley-line is an encrypted motif of the Tree of Life with a Serpent running through the main energy points. The Tree of Life specifically composes the extension from the Louvre crystal Pyramid to the Porte Maillot. This proportion also approximates the phi ratio proportions as the Obelisk of the Place de la Concorde is the center of the spiral phi ratio when the Arc De Triomphe renders a proportion relative to the start of the body of the Owl Molech in the Louvre gardens. This study will show that these ley-lines are associated to key energies as several key numerical coefficients are highlighted. For example the Tree of Life motif as specifically laid out in the Champ Elysees is replicated almost exactly as the main avenue of the city core of Philadelphia, USA. The Museum of Art is patterned after the Louvre. The Tree of Life motif is highly esteemed by the Luciferians as a throwback to the Garden of Eden when Lucifer as the Shining One, the Serpent beguiled the first humans in the Tree. At that point in time, Eternal Life was forfeited due to the deception of Satan. This is not to say that all those inhabitants that live in such Luciferian world capitals are accomplices. The Luciferian places of habitation are replete with their occultic numerology, sacred geometry and demonic energies that does influence events and people at certain places and at certain times when infused to coincide with certain key ley-lines when invoked with ritualistic blood-letting sacrifices. In this particular Tree of Life and Serpent bey.

One of the probable reasons why the Pentagram is used and incorporated in such Luciferian world capitals is because it represents the number 5. This sacred geometric motif is the one geometric design layout that can reproduce itself endlessly and exactly. It basically has the power of reproduction and "immortality" that the Luciferians seek to control and be the masters of, Eternal Life itself. This is in part their Great Work. ~7 km x 365 DAYS = 188 ~1.3 miles Grand Arche ~3.32 km De La Defense ~33 arcseconds CHAMP ELYSEES LEY-LINE

The sacred ley-lines of the Camp Elysees suggests that perhaps the incorporation of the Tree of Life motif is depicting the 'Serpent' that runs through the energy points. The suggested outline depict this very notion of a Serpent design but specifically that of a cobra. This would hold also to the Egyptian iconography of the respective pyramid, pentagrams a layouts throughout the city core.

© Composition & Some Graphics by

LUIS B. VEGA

/egapost@hotmail.com

FOR ILLUSTRATION PURPOSES ONLY

2002

www.PostScripts.org



Pleone



Maia Taygete

SOME SOURCES GoogleEarth.com Wikipedia.com

FORT DU MONT VARLERIEN











e of Life

PORT EMAILLOT

The Tree of Life with the Serpent running through it is highly suggestive but it is a very encrypted motif that is a favorit signatures of the Luciferians. As the theme of the Paris core city layout is thematic of the Egyptian gods, it would not be that far-fetched in insinuating that the Serpent rendered is in fact a Cobra.

ARC TRIOMPHE

The Luxor Obelisk is the Egyptian obelisk that was originally located at the entrance to the Luxor Temple, in Egypt. The column was acquired as a 'gift' from Egypt but many antiquities have been acquired by the exploits of Napoleon in the invasion of the Middle East, Egypt, the Levant, etc. This is the very Temple of Man that the Louvre complex is suggested to be laid out to. This Obelisk was positioned exactly on the Winter Solstice.

TOUR EIFFEL

The Statue of Liberty that was given to America by the French Masons is an example of a fusion of Isis and Orion. It is a monument to Lucifer the Light Bearer. He is worshiped by the Luciferians as the coming Osiris. That will be resurrected in the New World Order of the Golden Dawn of Atlantis.

The Serpent, Cobra depiction infused with the Tree of Life is also superimposed by the Owl configuration that is suggested to be another one of the Luciferian's signature occultic grid formations The image is that the Owl is at the apex of the Tree of Life or on top of the 'Pyramid' as the All Seeing Eye of Horus, the Eye of Lucifer. This motif is exactly replicated in Washington DC layout to inclu its Obelisk, the Washington Monument

PLACE CONCORDE

LOUVRE PYRAMIC

1.193

A STATE

11 1.20

CHAMP DE MARS PARIS. FRANCE

The purpose of this illustration is to suggest an approximation of the Louvre complex correlating to not only the Luxor Temple of Man template but that the precise latitude corresponds to the Year-to-Latitude theory. It is suggested that certain key monuments, pyramids, ley-lines and the like are pegged to certain latitude that corresponds to a year trajectory. If this theory is correct then the Louvre complex with the Crystal Pyramid suggests a timeline that according to the Luciferian agenda. It suggests that this time line is based on a 7 year cycle of time. The precise core time table is that of 2009-2012-2015-2022. Another theory is that the Luciferian motif of the truncated unfinished Pyramid has its Pyramidion that depicts this encrypted timeline of 200-2015-2022. Perhaps this timeline is when the Great Work is to be completed and the New World Order is to be initiated. According to the letters of Albert Pike, it will involve a 3rd World War centered in the Middle East that will draw the European and other nations into the fight. This in turn would usher in the New World Order and the last AntiChrist before Jesus' return as foretold in the Bible narrative

48°51'2"N 2°20'09E

Luxor Temple of Man Template

ALL REAL TOWN

LUXOR TEMPLE - The Temple of Man

Schwaller de Lubicz, a French mathematician measured and mapped the Temple at Luxor, Egypt. The temple incorporates Sacred Geometry and has human body proportions. Some suggest the Temple is a mirror or facsimile of the cosmic grand design as being fashioned as a 'body'. The Temple corresponds to the terrestrial coordinates in terms of latitudes & longitude. Schwaller postulated the concept that 'Man' as a being is at the center of the Universe. The Luxor Temple is a physical expression of this correspondence known as the 'Anthropo-Cosmos Man'. The Temple of Luxor describes the structure of the human body, incorporating its energy centers, or the Chakras. For example, the Temple correlates to the Earth's equator both horizontally and vertically with the Energy and Vortices Grids Theories.

The Temple's geometry is based on human proportions. Some suggest that as the Earth is as a 'body' in form, so is the Cosmos. The proportions of the human body can be found embodied likewise in the Earth's geometry of the Temple's proportions to the Golden Ratio. The Luxor Temple is, among other things, a symbolic representation of both the human body and Earth's circuitry that is affected by energy points or chakras and Energy Vortices locations. The Temple of Man is a perfect example of how ancient architecture was used as a symbolic representation of the physical body being projected beyond the physical realm

The Giza Py plex is su te for he core city to be the mai ley-lies. For e the study s that perhaps There is th called lle c is is wh ere th

ain Islands of Paris

OWL MOLECH

*** **** ******

000

い田

2000

ITEP'S EYE-STONE Alluded to having Right eye

blinded in Angelic Conflict with Arch Angel Michael.

Ancient occult symbol

spells out "MASON" **Y 1, 1776**

According the to the Sacred Hebrew Scriptures, Humanity is the Crown of YHWH's Creation made in His Image and likeness as told in Genesis. The distinctive receptacle of this image and likeness is the human form or body. Is unique among all of Creation. The human body functions in frequency and resentence cycles of time. For example the body's cells regenerate completely every 7 years, etc. According to Genesis, YHVH fashioned the 1st humans out of the red clay of Earth and fused it to life, making it a living Soul from the very Breath of YHVH. Humanity is both physical and spiritual. Due to sin, the human bodies decay and die as they are composed of the base elements of Earth itself. This death and decay was not the original plan, thus the spirit, soul and body of a human had to be redeemed by the physical body and blood of one that was not subject to such death.

This was Jesus Christ. At the cross, the Creator YHVH now can enable the soul, spirit and body of humans to be 'reborn' and thus commune once more directly with GOD the Father through Christ the SON in and by the power of the Holy Spirit (Pneuma) because of Christ's redemptive work against the treachery of Lucifer's deception. Jesus' Followers await the redemption of the physical bodies at the resurrection of the Death-at the time of the Rapture.

They will be given a new 'Glorified Body' of pure light that is indestructible and eternal. This is the Promise of Redemption, of spirit, soul and body as the Earth will also be made new at the end of human time based on the account of the book of Revelation chapter 22.

6 of 10 © Composition & Some Graphics by LUIS B. VEGA vegapost@hotmail.com www.PostScripts.org

SOME SOURCES GoogleEarth.com Wikipedia.com

FOR ILLUSTRATION PURPOSES ONLY

PYRAMIDION OF TIME

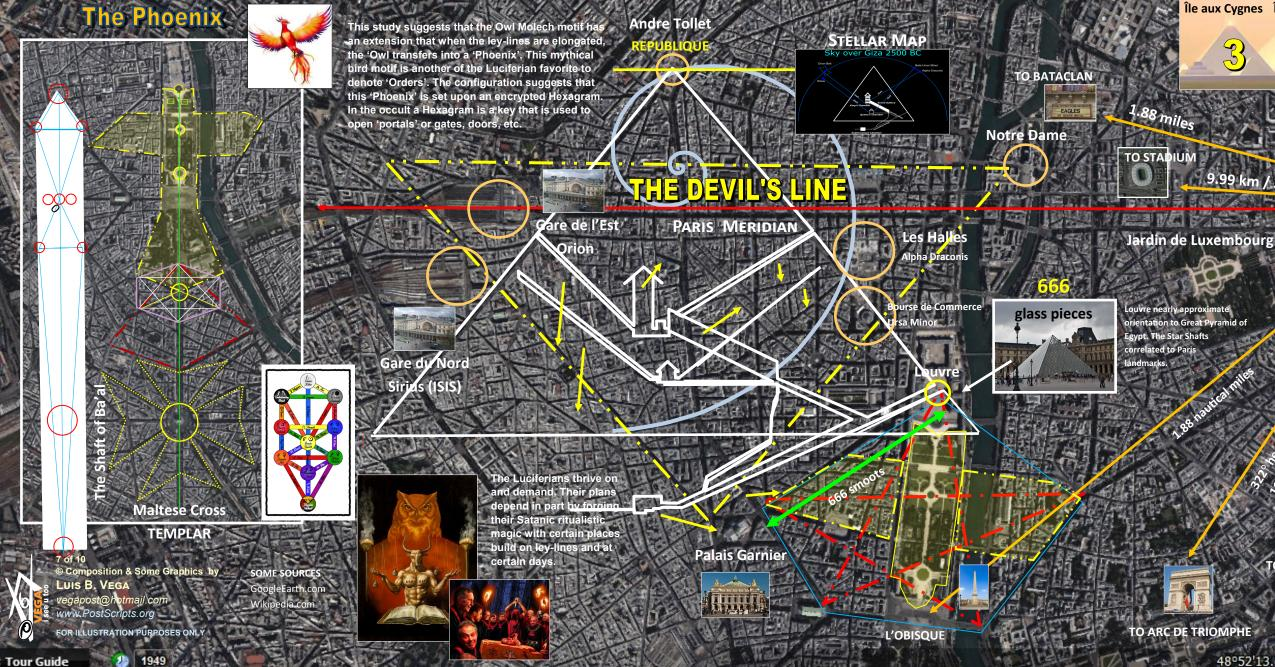
nches with Capstone 201

5776

Temple of Man

Google earth

The purpose of this illustration is to suggest that the crystal Pyramid of the Louvre is on a ley-line that composes an adjacent depiction of the Great Pyramid of Giza layout. The illustration is an approximation of the street grid north of the Louvre Pyramid. It appears that all of the main components of the Great Pyramid are present although skewed. The various yellow arrows will point to the possible correlation between the street grid and the Great Pyramid design. In particular the lay-line from the Louvre Pyramid runs to the Palais Garnier that resembles the Descending Shaft to the Pit. There appears to be a correlation to an Ascending Shaft as the 'Pyramid' is bisected by the avenues of San Martin, Bonne Nouvelle, etc. Another possible ley-line correlation suggest that the 'Star Shafts' that orient themselves to Orion and Draco constellation are also depicted in the street grid although again very skewed. What is also very telling is that this 'Great Pyramid' template is in approximate phi ratio to the Paris Meridian or Devil's Line. This line is pegged to the Paris Observatory established by King Louis XIV. From this point of reference several measurements will be highlighted to certain famous landmarks that this study suggests have an encrypted significance of where they are situated by design.



Île aux Cygnes Île San Louis Île de la Cite



322 arcseconds

CULE

The Giza Pyramid complex is suggested to be the main template for he core city leylies. For example, the study suggests that perhaps the 3 main Islands of Paris correlated to the 3 Pyramids of Giza. There is the main and biggest Island called Île de la Cité. The next one is called Île Saint-Louis. The smallest is called Île aux Cygnes. This is where the replica of the Statue of Liberty is located at.

Paris Observatory



The spirit of Molech is that of Abortion and sacrificial blood letting. Current official abortion rates in France are reported to range around 200,000/year. Unofficial statistics peg this rate at about 1 million

Google earth



TO PLACE DE LA DEFENSE

48°52'13.11" N 2°21'01.20" E elev 152 ft eye alt 24794 ft 🚺

THE SUN KING HIDDEN ENCRYPTED LEY LINES OF PARIS

The purpose of this chart is to show that the layout of the Field of Mars that encompasses the Eiffel Tower complex ley-line grids. This study suggest that the layout configures an Islamic Star and Crescent motif. This symbol is ancient and is pre-Islamic in use and understanding. It is actually an ancient Luciferian motif signifying the Queen of Heaven, Isis or Sirius. It is the counterpart of Orion and the Moon Goddess that modern 'Virgins' appear with the Crescent Moon at their base. 125. 112

61

1

12.44

Allah Moon Goddess

21.1

CHAMP DE MA

ARC DE TRIOMPHE

11

4

322

1

The occultic counterpart of the 'Virgin of Heaven' is taken from the Book of Revelation chapter 12. This motif is a depiction of the cosmic struggle between the Christs, the Virgins, the Manchilds and the the Manchilds and the Seed of the Woman and the Serpent, Lucifer that fell from Heaven and was expelled for his insubordination, pride and rebellion.

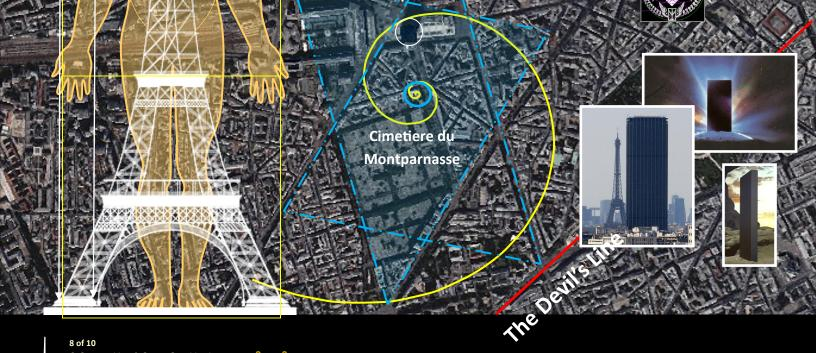
An extension of the ley-lines to incorporate the human form appears to also render the iconic Vitruvian Man motif with arms and legs at rest and outreach, superimposed.

and E U 0

The Skull and Bones motif is highly suggestive although it has a strong resemblance to the layout that is suggested along with the many Pentagrams and Hexagrams through the Paris city core.

(37) 21465

Tour de Montparnasse





© Composition & Some Graphics by LUIS B. VEGA vegapost@hotmail.com

FOR ILLUSTRATION PURPOSES ONLY

ABODE OF THE SUN KING HIDDEN ENCRYPTED LEY LINES OF VERSAILLES

The purpose of this chart is to show the layout of the Versailles Palace complex outside Paris, France. The various ley-lines and their measurements will highlight the notion that such a place incorporates the Luciferian motifs found in other places around the globe to include the sacred Owl layout as the center piece. To some this motif is an encrypted symbol for the ancient god of Molech. At the apex or pinnacle of the whole Versailles configuration is a sacred geometric layout combination of a Hexagram, Pentagram and Cube. These ley-lines are in line with the notion that at certain places and at certain times, portal or gates can be pierced using Luciferian magic rituals accompanied by blood sacrifices.

ABOVE

heading

1110

SO BELOW

VERSAILLES

Calvary 'Skull'



The ornate décor of the gates of Versailles shows the intricate design that even follows the phi ratio pattern in its proportions. Being the palace abode of the Sun King, it would be not out of the question to have incorporated the Golden Mean.

.88 miles

a de la

Apollo

6

Gardens

Ε



Most if not all of the world's monarchs, kings, princes and rulers have incorporated the sacred geometry of the ancient Luciferian mystery religions. Such rule the globe at the bequest of their Fallen Cherub that bestows them temporal powers of the nations as the 'god of this world' for the time being.

TREE OF LIFE

The extended by-lines of the Versailles grid suggests a Tree of Life template. The man-made lake is in a configuration of a cross but in this case by way of the orientation is a un-side down one that the Luciferians ascribe to counter the powers of the Hory Spirit of the Christians.

In Cabbalism, the 16 square grid is one of the many Keys that is used to ward off supposed evil demonic entities.



Louis XIV, known as Louis the Great and the Sun King, was a monarch of the House of Bourbon who ruled as King of France from 1643-1715.



.44 nautical miles sq

33

1.76 miles

.44 nautical miles s 2 miles sq

The core palace and the grater Owl motif is suggested to also follow the Vitruvian Man template as it corresponds to various angles and proportions of the human body.

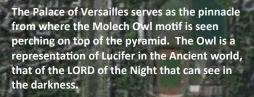
MOLECH



PYRAMIDION TIME



The core of the Versailles complex grid layout is the Palace. It is itself a template of the grater Owl motif of Molech. It has 3 'doors' that perhaps is mirrored to the ancient temples that faced the rising sun. 88 mile







5776 inches with Capstone

2012

2009

ew World Ord

Bless Our Work

Ancient occult symbol spells out "MASON"

72 Blocks | 13 Levels MAY 1, 1776

NOT UNEQUAL TO MANY NEC PLURIBUS IMPAR



9 Of 10

© Composition & Some Graphics by LUIS B. VEGA vegapost@hotmail.com

1st

Some Source Google Earth Wikipedia.con ONE OUT OF MANY E PLURIBUS UNUM American Counterpart





FOR ILLUSTRATION PURPOSES ONLY

www.PostScript.org

DE OF THE SUN KING HIDDEN ENCRYPTED LEY LINES OF TERROR BOI

The purpose of this chart is to is to illustrate the possible connection of various Paris ley-lines that could have had a direct connection to the Bataclan massacre. This segment will provide a short political suggestion behind the apparent False Flag. The Eagles of Death Metal, the band performing at the theater when the attacks began is an American rock band from Palm Desert, California, formed in 1998. The song Kiss the Devil was playing when the Islamic terrorists acclaimed Allah Akbar then 'boom'. The Satanic lyrics meshed with the call of Allah for blood murder to those that refuse to submit to the Luciferian Moon Goddess's will, ISIS. This was another Luciferian blood ritual sacrifice reminiscent of 9-11, the great Islamic Luciferian feast day of attack. On Friday the 13th a perfect brew of Luciferian ley-lines, Satanic music, an occult high holy day and Islam fused as one product of terror and death used by the Talmudic Globalists to further their diabolical New World Order.



This study suggests that the Luciferians incorporated a particular lay-line on a particular day, Friday the 13th. This ritual was performed while unsuspecting or suspecting minions of his cadre initiated the rite through the magic ritualistic spell through Satanic music as the bombs of Islamic death exploded in the crowd. The counterfeit religious elements throughout history have only left carnage, death, theft and destruction. It is the spirit of a rejected offering of Cain against Abel. It is the spirit and the signatures of Lucifer and his minions including the security agencies on Earth that orchestrate such events.

2008-Omen

Friday the 13th, 2015 in Nov Bataclan staff with threats of events. The number 7 is a co **uns**e pro-lsr

nfronted the Kise the Devil pt the Truth

Cybele, Mother Earth-Gaia or ISIS The Theatre was Jewish owned for about 40 years since 1976 but was reportedly sold approximately 2 months from the attack of Friday the 13 in November of 2015 (5776). The date the theatre was sold was on September 11, 2015 or 9-11.







METAL

PLACE DE LA NATION



A False Fla



BASTILLE gainst Christianity a intersection is in ph ease their demonic and Fallen Angelic ng to advance their Luciferian global pla



.66 miles





ON LES EMMERDE

The second

.66 miles





ld Ord

n is as Jesu:

ss Our We

Ancient occult symbol spells out "MASON"

72 Blocks | 13 Levels

MAY 1, 1776



Jean Baptiste Lamarck

1776 smoots To Paris Observatory

d his Fallen Angels Bataclan was a sacrifice to Luci and spirit demons coveting the need for blood-letting various ley-lines in tandem with certain Satanic high holy days energized by Satanic music and capped by a religion of murder initiated a further advance to the Agenda of the Synagogue of Satan.











The Luciferians want Assad out because Syria:

- 1. Has no Rothschild Central Bank
- 2. Permits no GMO in food supply
- 3. Bans Monsanto seed monop
- 4. Independence Forging Policy
- 5. Does not support Israe
- 6. Fighting CIA/MOSSAD ISIS creation
- 7. Seeks to build offshore oil/gas pipeline
- 8. No IMF Rothschild foreign debt
- 9. Only secular Muslim nation in ME
- 10. Is not a puppet of the Globalists

10 of 10 www.PostScript.org

© Composition & Some Graphics by LUIS B. VEGA vegapost@hotmail.com

le Earth

FOR ILLUSTRATION PURPOSES ONLY

The purpose of this illustration is to suggest that the entire Champ de Mars in Paris is configured to the approximate dimensions of the actual Giza pyramid plateau of Egypt. It would stand to reason that if Eiffel inferred that the Tour was in actuality a template of the Great Pyramid, then upon this assumption, the Tour Eiffel becomes the key in laying out the Giza template over the Champ de Mars. When one superimposed thus the Giza pyramid complex onto the Champ de Mars with the Tour Eiffel corresponding to the Great Pyramid then some amazing correlations occur. This Giza pyramid complex template first of all has to be at an approximate 45 degree angle and rotated 180 degree to account for the suggested correspondence of significant landmarks in the Champ de Mars and adjacent vicinities. Based on the observable Giza pattern that is pegged to the Tour Eiffel or pyramid and the Tour Montparasse corresponds to the 3rd pyramid.

GRAND PALAIS

What is astonishing is that the ley-lines of the Giza pyramid complex nearly almost are identical in slope. One has to take into account the scaling of the Champ de Mars complex in regards to the Giza template. The Giza pyramid complex in Egypt is approximately .72 miles from the corner of the Great Pyramid to the corner of the 3rd pyramid is. Interestingly, from the corner of the Tour Eiffel to the Tour Montparasse is 1.72 miles, thus the template has a difference of a factor of 1. As previously noted the Tour Eiffel is designed with the proportions of the Great Pyramid and the human form. The central pyramid corresponding to the UNESCO world headquarters. It is very telling of just who seeks to have preeminence in the world affairs and quest to unify the world under the false pretenses of peace and safety

ORION



From this north direction of the circle, a 33 degree arch to the right corresponds to the Place de la Concorde where L'Obelisque is situated. This Obelisk is in phi io to the pyramid template The ratio spiral bisects the Gre amid template intersecting one side at the precise phi ration point and exiting at the midpoint out of the other side.

The phi spiral delineates the separation between the 2nd and 3rd pyramid precisely. A circle can be incorporated from the 2 edges of the outer pyramids. This circle center point corresponds to the corner of the 2nd pyramid. The axis is perpendicular to the Paris Meridian or Devil's Line. The Hexagram that is configured within the entire circle suggests that in such a place functions as a Star Gate due to the energy ley-

© Composition & Some Graphics by LUIS B. VEGA egapost@hotmail.com /ww.PostScripts.org

FOR ILLUSTRATION PURPOSES ONLY



Giza - Plains of Mars



Tour Eilfe

The Champ de Mars in Paris being a model of the Giza pyramid complex shows that the pyramid complex has a correlating ley-line to the Sphinx that when superimposed onto the Paris city core if corresponds precisely to the Grand Palais. It is a large historic site, exhibition hall and museum complex.



Four Montparasse

LES INVALIDES

LOBELISQUE

nage/Landsat

0

of it from orbit.

1949

It is suggested that the actual Giza pyramid complex functioned much like this also and that it served, among many other things a timeclock that tracked cosmic, celestial, Earthi time and the Precession of the Equinoxes. It is directly connected with the celestial Star Gates associated with Orion-Sirius and Braco-Ursa Minor, etc. It is after all the well-know researched fact that the Giza pyramid complex is configured to the star beloof Orion.

MONOL

MAN

The Tour Montparasse is designed like a monolith. The Tour Montparasse is oddly out of place with the architecture of the Paris city core. The tower was voted the second-ugliest building in the world. What this study also suggests is that in keeping with the Mars theme of the ley-lines of Paris, the configurations then have to have a corresponding black monolith. Why? It is because such monoliths have been discovered on Mars One of the Mars meetitb discovered on Mars. One of the Mars monolith is a rectangular boulder discovered on the surface of Mars. According to NASA's Buzz Aldrin, there are confirmed monoliths not only on Mars but on Phobos. It was the Mars Orbiter on a reconnaissance that took the first pictures

48°51'17.85" N 2°18'46.58" E elev 127 ft eve alt 30542 ft

Google earth

577

PARS A LAORIO

Paris i. The purpose of this illustration is to suggest that the Les Invalides in Paris is pattern after the Vatican St. Peter's Basilica and Piazza. The similarity is in the proportion of the core that also appears to be correlating to the Orion star alignment and in anthropomorphic proportions. Les Invalides in on a north-south ley-line as the Vatican is in a east-west axis.

Les Invalides

Composition & Some Graphics by SOME SOURCES UIS B. VEGA GoogleEarth.com

Vatican

Image Landsat

and states.

FOR ILLUSTRATION PURPOSES ONLY

Vatican Outline

Betelgeuse

MINTAKA

A AND AND COM

OR

Bellatrix

Google earth

48°51'26.85" N 2°18'34.29" E elev 160 ft eve alt 9650 ft

PARIS PLEIADES STAR MAP MARTIAN MOTIF TRIANGULATION PATTERN THE FINANCIAL DISTRICT



Laboratoires

Expanscience



PYRAMID' - TOP VIEW Decathlon



Charras Centre Commercial

PLEIADES CITY

AFS France

Societe General

Merope

Mai

Atlas

Pleione

ALCYO

Celaena

Electra

Taygete

tion and Some Grap UIS B. VEGA egapost@hotmail.cor FOR ILLUSTRATION PURPOSES ONL MAIN SOURCES

ARC DE LA DEFENSE

Tour Guide

CYDONIA, MARS 40°44'33.60N 09°27'40.29W

FACE OF ALA-LU





0 Champ Mitterrand

Google Earth

Imagery Date: 8/6/2017 48°53'37.07" N 2°14'49.68" E elev 0 ft eye alt 9278 ft 🔘