Implementation and Analysis of Channel Response in Wireless OFDM System

Mehak Saini¹, Priyanshu Tripathi^{*2}, K K Saini³ ¹Aricent Pvt. Ltd, Gurgram, Haryana, India ^{2,3}Department of Electronics and Communication Engineering Hindu College of Engineering Sonepat, INDIA ¹mhk.saini1904@gmail.com,²prk.tripathi@gmail.com,³dphce2015@gmail.com

Abstract— Orthogonal Frequency Division Multiplexing (OFDM) based systems are strong candidates for an air interface of future higher generation mobile wireless systems, which provide high data rates and high mobility. In this work, channel response is analyzed in presence AWGN and mean square error (MSE) of different estimators is calculated. Different estimators used in this work are LS Estimator and MMSE estimator. Performance wise MMSE estimator is better than LS estimator has but MMSE estimator has more complexity than LS estimators. Hence this works present modifications to both MMSE and LS estimators that use the assumption of a finite length impulse response. The performance is presented in terms of mean-square error (MSE)

Keywords- OFDM, LS Estimator, MMSE estimator, Channel estimation, MSE.

I. INTRODUCTION

Recently, Orthogonal frequency-division multiplexing (OFDM) systems [1] are investigated significantly since this technique has been employed in the European digital audio broadcasting (EDAB) system [2], OFDM in fading channel environments has gained a broad interest. For instance, it is employed to digital TV broadcasting [3]. The use of differential phase-shift keying (DPSK) in OFDM systems avoids the tracking of a time varying channel. However, this limits the number of bits per symbol and results in a 3 dB loss in signal-to-noise power ratio (SNR) [4]. In [5] and [6], an OFDM system using 16-QAM has been investigated. In the design of wireless OFDM systems, the channel is usually assumed to have a finite-length impulse response. In order to reduce Inter block interference and preserve orthogonality of the tones, A cyclic extension, longer than its channel response, is put between consecutive blocks [7]. This paper discusses channel response and mean square error in wireless OFDM systems. Minimum mean-square error (MMSE) and least-squares (LS) channel estimators are used to find channel impulse response. Performance wise MMSE estimator is better than LS estimator has but MMSE estimator has more complexity than LS estimators. Hence this work present modifications to both MMSE and LS estimators that use the assumption of a finite length impulse response. The performance is presented in terms of mean-square error (MSE).

II. DESCRIPTION OF THE PROBLEM

The aim of this work is to present modifications to both MMSE and LS estimators. The following are the assumptions

A. Assumptions

• The assumption of a finite length impulse response system.

B. System operation

For the simulations a system is considered operating with a bandwidth of 500 kHz, divided into 64 tones with a total symbol period of 138 microseconds, of which 10 microseconds is a cyclic prefix. Sampling is done with a rate of 1/2 MHz and also 5 out of 69 samples which are contained in the cyclic prefix (i.e. L = 5) are used. 50K channels are randomized per average SNR, each consisting of five pulses, of which four have uniformly distributed delays over the interval 0-10 microseconds, while one tap is always assumed to have a zero delay, corresponding to a perfect time synchronization of the sampling instants. The multipath intensity profile is assumed to be $\phi(\tau) \cong e^{-\tau / \tau_{rms}}$, where τ_{rms} is ¹/₄ of the cyclic extension. Monte-Carlo simulations to generate the Rgg for this channel model are used in this. This covariance matrix together with the true noise variance σ_{n^2} is used in the MMSE estimations to follow[8]-[13].

III. INGREDIENTS REQUIRED FOR CHANNEL ESTIMATION

The ingredients required for channel estimation are presented as following.

A. Generation Of G Matrix

The G matrix are given as:

$$s = s + e^{-j (\pi (1/N)*(K+(N-1))*\tau} (m)*((\sin \pi * \tau (m))/(\sin \pi * 1/N)*\tau (m-k))$$

Also
$$g(k+1)=s/sqrt(N)$$

Finally, G = g'

Where g' is the transpose of channel matrix G.

By use of these equations channel matrix G is evaluated, the simulation graph of which is given below.

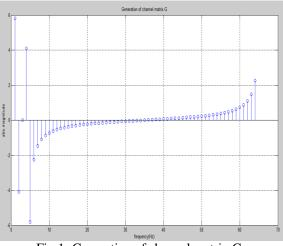


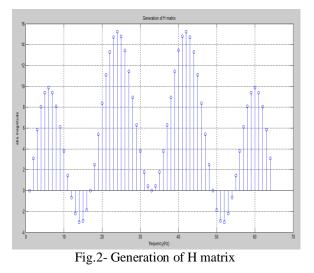
Fig.1- Generation of channel matrix G

B. Generation Of H Matrix

Now the next ingredient for channel estimation is H matrix which is derived by the given formula as G is to be used in this therefore H is given as

H matrix is basically a channel impulse matrix and given as $H=Y_{out}/X_{in}$ where Y_{out} and X_{in} are the output and input channel responses respectively[14].

By simulation taking the discrete points at different frequencies at x axis, the result is given below in Fig.2.



Now XFG is an another matrix to be used in the channel estimation which is given as

XFG=X*H

Where X is the channel input matrix and H channel impulse matrix. The XFG matrix is also plotted in Fig.3

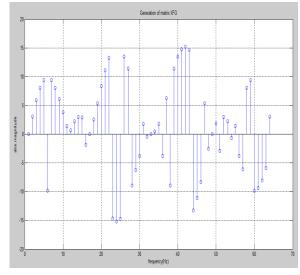


Fig.3- Generation of matrix XFG

C. Noise

The noise is also to be considered in the channel estimation as AWGN i.e. Additive White Gaussian Noise which adds complex Gaussian noise to the channel. If the simulation is performed then the following plot between absolute magnitude v/s frequencies in hertz of noise is seen in Fig.4.

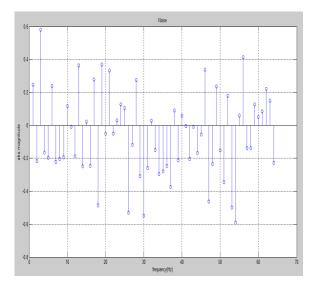


Fig.4- Plot of Noise

D. N Sequence

```
If the FFT of the noise is to be taken, N sequence is derived as

N=fft (noise)
```

Now the plot of N is given as shown in Fig.5 Now at different frequencies the value of N is taken in absolute magnitude. IJRECE VOL. 5 ISSUE 4 OCT.-DEC. 2017

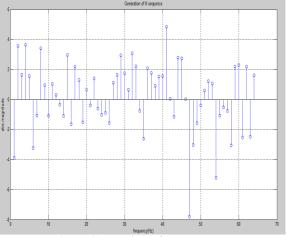


Fig.5- Generation of N sequence

E. OUTPUT RESPONSE OF CHANNEL Y

Output response of the channel is given by the following equation

Y = XFG + N

XFG and N are calculated above so we get Y as the sum of these in the plot given below in Fig.6 where Y is the output channel response[15]-[20].

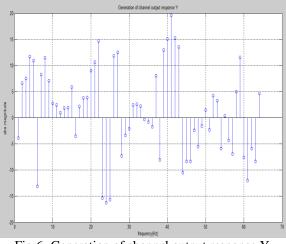


Fig.6- Generation of channel output response Y

F. AUTOCOVARIANCE MATRIX

 R_{gg} is covariance matrix can be estimated by using the following simulation as from the calculation of Rgg i.e. auto covariance matrix.

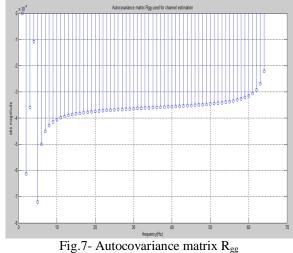
Various strategies can be adopted to use the frequency correlation. The optimal linear minimum mean-squared error that is called LMMSE estimate of h for all possible linear estimators h' becomes

$$h'_{MMSE} = A h'_{LS}$$

where, $A = R'_{gg} \cdot R^{-1}_{gg} = R_{gg} (R_{gg} + \sigma_n^2 XX^H)^{-1})^{-1}$

and R_{gg} is the channel autocorrelation matrix, i.e. it is a matrix that correlates channel attenuations of the sub carriers.

ISSN: 2393-9028 (PRINT) | ISSN: 2348-2281 (ONLINE)



Similarly auto covariance matrix R_{yy} is used in the estimation and can be calculated same as R_{gg} being done and the plot of this is given below in Fig.8.

The equations for the auto covariance matrix R_{yy} are nearly same as presented for the auto covariance matrix R_{gg} above.

where,
$$A = R'_{yy} \cdot R^{-1}_{yy'} = R_{yy} (R_{yy} + \sigma_n^2 XX^H)^{-1})^{-1}$$

Therefore above equations are used for the auto covariance matrix R_{yy} . The MMSE estimator $h'_{M MSE}$ is, for complexity reasons, of little practical value. Not only does Equation assume knowledge of the channel correlation and the SNR, it also requires N multiplications per estimated attenuation, and the dependency on the pilots or decisions X may require frequent recalculation of the matrix A

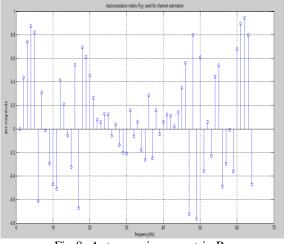


Fig.8- Autocovariance matrix Ryy

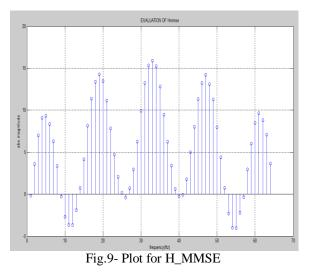
G. EVALUATION OF H_MMSE

Now ingredients for channel estimation are ready and now the estimated channel response is calculated by the use of MMSE estimator that is given as H_MMSE and plot is shown as below. For calculation of this, the formulas given in [21]-[29] are to be used.

INTERNATIONAL JOURNAL OF RESEARCH IN ELECTRONICS AND COMPUTER ENGINEERING

IJRECE VOL. 5 ISSUE 4 OCT.-DEC. 2017

MMSE response is to be taken at different frequencies across the channel. In the plot at X axis frequency is taken in hertz and across Y axis absolute magnitude is taken. MMSE estimator is, for complexity reasons, of little practical value. Their performances can be made very close to that of the optimal MMSE estimator. They are generic in the sense that they use assumed (fixed) channel correlation and SNR for the design of 'A' matrix which is given in section 4.1.6. They are low-complexity in the sense that they require significantly fewer than N multiplications per estimated attenuation. H_MMSE is used for the channel estimator that is minimum mean square channel estimator [30]-[44].



H. MEAN SQUARE ERROR

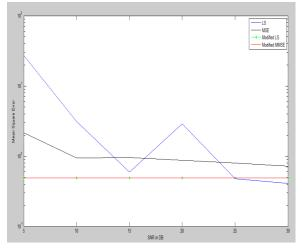


Fig.10- SNR v/s MSE for an OFDM system

SNo.	ESTIMATORS	MSE				
1	LS	27.1017	3.1384	0.5962	2.8910	0.4784
2	MLS	0.4866	0.4868	0.4869	0.4869	0.4869
3	MMSE	2.1417	0.9464	0.9598	0.8729	0.7956
4	MMMSE	0.4867	0.4869	0.4870	0.4869	0.4869

ISSN: 2393-9028 (PRINT) | ISSN: 2348-2281 (ONLINE) ross IV. CONCLUSION

Channel estimation can be performed by many ways: either inserting pilot tones into all of the sub carriers of OFDM symbols with a specific period or inserting pilot tones into each OFDM symbol. Study of channel estimation based on block type pilot arrangement is presented, and it is observed that this type of arrangement performs better when the channel is changing slowly[45]-[48]. The MMSE estimator has good performance but high complexity. The LS estimator has low complexity, but its performance is not as good as that of the MMSE estimator. Modifications to both MMSE and LS estimators are done and it makes use of the assumption of a finite length impulse response. Now these modified estimators are implemented and compared with the unmodified estimators, it is seen that MMSE estimators have good performance but high complexity. Therefore, to minimize the circuit complexity modified MMSE estimator is used.

V. FUTERE SCOPE

For future research the method to determine the channel taps and improved efficiency of the system may be considered. Also the channel can be estimated by using different modulation schemes and their performance can be compared. We can also go for different methods suitable for estimating channel during fast fading by determining the number of pilots and their positions.

VI. REFERENCES

- Anudeep Goraya, Maninder Singh, Manwinder Singh, Block Based channel Estimation Algorithm For OFDM System" International Journal of Computer Applications (0975 – 8887)" Volume 13– No.3, January 2011
- [2]. Sinem Coleri, Mustafa Ergen, Anuj Puri, and Ahmad Bahai, "Channel Estimation Techniques Based on Pilot Arrangement in OFDM Systems", IEEE Transactions On Broadcasting, Vol. 48, NO. 3, September 2002
- [3]. Leonard J. Cimini, Jr., "Analysis and simulation of a digital mobile channel using orthogonal frequency-division multiplexing", IEEE Trans. Comm., Vol. 33, no. 7, pp.665-675, July 1985.
- [4]. M. Alard and R. Lassalle, "Principles of modulation and channel coding for digital broadcasting for mobile receivers", *EBU Review*, no. 224, pp. 3-25, August 1987.
- [5]. B. Marti et al., "European activities on digital television broadcasting" from company to cooperative projects", *EBU Technical Review*, no. 256, pp. 20-29, 1993.
- [6]. J. Proakis, Digital Communications. Prentice-Hall, 3rd ed., 1995.
- [7]. D. video broadcasting systems, "Digital Broadcasting Systems for Television, sound and data services," *European Telecommunications Standards Institute*, April 1996.
- [8]. J.K. Cavers, "An Analysis of Pilot-Symbol Assisted Modulation for Rayleigh-Fading Channels," *IEEE Transactions on Vehicular Technology*, Vol.40, no.4, pp.686-693,1991.
- [9]. J.Torrance and L. Hanzo, "Comparative study of pilot symbol assisted modem systems," *Proceedings of IEEE Conf. on Radio Receivers and Associated Systems, Bath UK*, pp. 36–41, September 1995.
- [10]. ETSI, "Digital Video Broadcasting (DVB); Framing Structure, Channel Coding and Modulation for Digital Terrestrial Television," *European Telecommunications Standards Institute*, ETS EN 300 744 v 1.1.2,1997b.
- [11]. P. Hoher, "TCM on Frequency-Selective Land-Mobile Fading Channels," in *Proceedings of the Tirrenia International Workshop on Digital Communications*, pp.317-328,1991.
- [12]. W.D. Warner, and C. Leung, "OFDM/FM Frame Synchronization for Mobile Radio Data Communication," *IEEE Transactions on Vehicular Technology*, Vol.42, no.3, pp. 302-313,1993.
- [13]. V. Mignone, and A. Morello , "CD3-OFDM: A Novel Demodulation

INTERNATIONAL JOURNAL OF RESEARCH IN ELECTRONICS AND COMPUTER ENGINEERING

Scheme for Fixed and Mobile Receivers," *IEEE Transactions on Communications*, Vol.44, no.9,pp. 1144-1150,1996

- [14]. OFDM and MC-CDMA for Broadband Multi-User Communications, WLANs and Broadcasting. Hanzo, L.Munster, M. Choi, B. Keller, T. Publication, Date: September 2003.
- [15]. D. Slock, "Signal Processing challenges for wireless Communication," in Proc. 1st Int. Sym. on Control, Communications and Signal Processing, Tunisia, pp.881-892, March 21-24, 2004.
- [16]. Sanju Saini, Arvind kumar, "Speed control of separately excited d.c. motor using self tuned ANFIS techniques", International journal of computer science & technology", Vol. 3, Issue 1, pp. 500-504, March 2012.
- [17]. Bipasha Bhatia, Sanju Saini & Narender kumar, "Automatic generation control of multi-area power systems using ANN controller", International journal of Engineering Science and Technology, Vol. 4, No. 7, pp. 3329-3334, July 2012.
- [18]. Sanju Saini and J.S. Saini, "Chaotic queue-based genetic algorithm for design of a self-tuning fuzzy logic controller," 6th Global Conference on Power Control & Optimization, 6-8 August 2012, Las-Vegas, U.S.A.
- [19]. H.D. Cheng and X.J. Shi, "A simple and effective histogram equalization approach to image enhancement", Digital Signal Processing 14 (2004).
- [20]. Priyanshu Tripathi et.al., "Occupancy Grid Mapping for Mobile Robot using Sensor Fusion," Proc. IEEE Int'l Conf. on Issues and Challenges in Intelligent Computing Techniques (ICICT), KIET GHZ, INDIA, pp. 49-53, Feb. 2014.
- [21]. Madhwendra Nath et al., "Identification of First and Second Heart Sound using Shannon Energy of Heart Sound Signal" Int'l Conf. in CGI, Fatehgarh Sahib, Punjab, Feb 2010.
- [22]. Mehak Saini, Priyanshu Tripathi et. al., "A Review on Lung Cancer Segmentation Techniques," International Journal of Engineering Science and Technology, Vol. 9, Issue. 3, pp. 190-194, March 2017.
- [23]. Mehak Saini, Priyanshu Tripathi et. al., "Digital Image Watermarking Techniques And Attacks: A Review," International Journal of Engineering Science and Technology, Vol. 9, Issue. 4, pp. 240-244, April 2017.
- [24]. Mehak Saini, Madhwendra Nath, Priyanshu Tripathi et. al., "Computation and Analysis of Heart sound signal using Hilbert Transform and Hilbert-Huang Transform,"International Journal of Engineering and Technology, Vol. 9, Issue. 2, pp. 1462-1468-194, Feb. 2017.
- [25]. Mehak Saini,Madhwendra Nath, Priyanshu Tripathi et. al., "Investigatory Analysis of Attacks on DSR and AODV in Mobile Adhoc Network," International Journal on Computer Science and Engineering, Vol. 9, Issue. 4, pp. 122-128, April, 2017.
- [26]. Vijay Rohilla, Sanju Saini et. al., "Identification of suitable LFC structure optimized by GA with SMES in deregulated environment", International journal of applied engineering research, Vol. 7, No. 11, 2012.
- [27]. Megha Tiwari, Sanju Saini et. al., "Multisim Implementation & application of Chua's circuit in secure communication", National conference on contemporary techniques & technologies in Electronics Engineering, D.C.R.U.S.T, Murthal, Sonepat, 13-14 March, 2013.
- [28]. Pawan, Sanju Saini, "Matlab Simulation of Chaotic System and its Application in Secure Communication with AWGN Channel", International Journal of Electrical, Electronics and Data Communication, vol. 1, Issue 4, pp. 56-59, ISSN:2320-2084, 2013.
- [29]. Snehlata, Mrs.Sanju Saini, "Chaotic Search Based Genetic Algorithm for Economic Load Dispatch Problem", Proc. of Int. Conf. on Emerging Trends in Engineering and Technology, DOI: 03.AETS.2013.3.142_34© Association of Computer Electronics and Electrical Engineers, 2013.
- [30]. Rajbala, Mrs. Sanju Saini, "MATLAB Implementation of Memristor based Chua's Circuit and its Chaos Control", Proc. of Int. Conf. on Emerging Trends in Engineering and Technology, DOI:

03.AETS.2013.3.279 © Association of Computer Electronics and Electrical Engineers, 2013.

- [31]. Sanju Saini, Dr. J.S.Saini "GA Optimized Time Delayed Feedback Control of Chaos in a Memristor Based Chaotic Circuit", Proceedings of IEEE Symposium on Computational Intelligence for Engineering solutions 2014, Orlando, Florida, U.S.A, 9-12 Dec. 2014, pp. 74-80.
- [32]. Sanju Saini, Dr. J.S.Saini, "Secure Communication Using Memristor based Chaotic Circuit", Proceedings of IEEE International Conference on Parallel, Distributed and Grid Computing, Waknaghat, Solan, H. P., India, December 11-13, 2014, pp.159-163.
- [33]. Sanju Saini, J.S.Saini, "Chaos Embedded Optimization Algorithms : State of the Art", Proceedings of International Conference on Interdisciplinary Research & Technological Developments, Chandigarh , India, 1st November, 2014.
- [34]. Sanju Saini, Ketan Kumat et al., "Solar Tracking: An efficient method of improving solar plant efficiency", International Journal of Electrical and Electronics Engineers, Vol. 7, Issue 1, June 2015.
- [35]. Sanju Saini, Sarita Rani, "Temperature control using intelligent techniques", IEEE conference on advanced computing and communication technologies", 2012, pp. 138-145.
- [36]. M Rizwan, Sanju Saini & Upma Singh," Prediction of wind energy using intelligent techniques", IEEE international conference on power electronics, December 6, 2012,pp. 1-5.
- [37]. V. Rohilla, K.P.S. Parmar, S. Saini, "Optimization of AGC parameters in the restructured power system environment using GA", International Journal of Engineering Science and Emerging Technologies, Vol. 3, No. 2, pp. 30-40, Oct. 2012.
- [38]. Mehak Saini, Priyanshu Tripathi et al, " A Survey on Brain Tumor Identification through Medical Images", International Journal of Advance Research in Computer Science, Vol. 8, No. 7, July-Aug 2017.
- [39]. Mehak Saini, Madhwendra Nath, Priyanshu Tripathi et al, "Insight of Image Segmentation Techniques", International Journal of Advance Research in Computer Science, Vol. 8, No. 7, July-Aug 2017.
- [40]. Sanju Saini, K.K. Saini, "Comparative analysis of various mobility generators techniques in VANETs", IJEC, Vol. 5, No. 2, 2013, pp. 113-117.
- [41]. Sanju Saini, KK Saini, "Based new WiMax simulation model to investigate Qos with OPNET modeler in sheduling environment", Journal of AIP Conference Proceedings, Vol. 1499, Issue 1, 2012, pp. 234-238.
- [42]. KK Saini, S Saini," a New Architecture for Intelligent Systems with Logic Based Languages", AIP Conference Proceedings, Vol. 1052, issue 1, 2008, pp. 93-101.
- [43]. KK Saini, S Saini, "The application of neural networks with artificial intelligence technique in the modeling of industrial processes", AIP Conference ProceedingsVol. 1052, issue 1, 2008, pp. 87-92.
- [44]. Jyoti Verma, Madhwendra Nath, Priyanshu Tripathi, KK Saini, " Analysis and Identification of Kidney Stone Using Kth Nearest Neighbour (KNN) and Support Vector Machine (SVM) Classification and Techniques", Pattern Recognition and Image Analysis, Vol. 27, No. 3, July 2017.
- [45]. Wu, J., and Wu, W., "A Comparative Study of Robust Channel Estimators for OFDM Systems," *Proceedings of ICCT*, pp. 1932–1935, 2003.
- [46]. Yang, B., Letaief, K. B., Cheng, R. S., and Cao, Z., "Channel Estimation for OFDM Transmission in Multipath Fading channels Based on Parametric Channel Modeling," *IEEE Transactions on Communications*, vol. 49, pp. 467–479, March 2001.
- [47]. Ottersten, B., Viberg, M., and Kailath, T., "Performance Analysis of the Total Least Squares ESPRIT Algorithm," *IEEE Transactions on Signal Processing*, vol. 39, pp. 1122–1135, May 1991.
- [48]. Hou, X., Li, S., Liu, D., Yin, C., and Yue, G., "On Two-dimensional Adaptive Channel Estimation in OFDM Systems," 60th IEEE Vehicular Technology Conference, Los Angeles, Ca., vol. 1, pp. 498–502, Sept. 2004.

INTERNATIONAL JOURNAL OF RESEARCH IN ELECTRONICS AND COMPUTER ENGINEERING