



AUTOMATION

PRICING & REFERENCE GUIDE

Pricing effective March 18, 2024 and supersedes all previous pricing.

Subject to change by Alta Window Fashions.

SUMMARY OF REVISIONS

AUTOMATION	
Introduction	3
Why Automation?	4
Key Terms to Know	5
At-a-Glance Automation by System	6
Automation Basics	7
Automation Line Up Motor Quick Guide	8
BLISS™ AUTOMATION	
Introduction	11
Features and Available Products	11
Frequently Asked Questions	12
At-a-Glance Motor System by Product Matrix	13
Motor Options	14
Power Options	18
Control Options	2(
BLISS App, Bridge, and Smart Hub	2:
Solar Panel Tips and Considerations	23
Retail Pricing & Surcharges	24
QR Code Links to BLISS Programming and How to Videos	2.5
SOMFY AUTOMATION	
Introduction	27
Features and Available Products	27
Frequently Asked Questions	28
At-a-Glance Motor System by Product Matrix	2.9
Compatible Third Party Automation Systems.	2.9
Zigbee Motor Options	30
Zigbee Control Options	33
RTS Motor Options	36
Power Options	39
RTS Control Options	42
Retail Pricing & Surcharges	45
QR Code Links to Somfy Programming and How to Videos.	46
POWERWAND MOTORIZATION	
POWERWAND MOTORIZATION Introduction	4 (
	48
Features and Available Products	48
Frequently Asked Questions	49
Retail Pricing & Surcharges	5(
QR Code Links to Powerwand Programming and How to Videos	5.

HIGH TECH LOW STRESS

SMART SOLUTIONS FOR ALL



At Alta, we embrace innovation. Our convenient, state-of-the-art automation options allow users to effortlessly operate Alta window coverings with a touch of a button using a wand, handheld remote, smart device, or even their voice. Shades can be programmed to adjust automatically through an app, or pair them with smart home systems to keep everything under control.

BLISS™ AUTOMATION BY ALTA



Enjoy the benefits of purposeful ease! Enjoy a wide range of motor and power options for narrow and wider shades. Each is designed to integrate seamlessly into home networks for automation that can be operated via App or voice control.

Find out more about the BLISS Automation by Alta line up

Scan this code or click here to watch



SOMFY AUTOMATION

new Zigbee Rev B Motors & Controls



Create a well connected environment with our exclusive Zigbee Rev B offerings. Each provides the serenity of our Sonesse quiet motors with real time shade status and battery feedback with the TaHoma Pro app. Enjoy simple seamless installation and set up with the TaHoma® Pro app.

Find out more about the Somfy WireFree line up

Scan this code or click here to watch



POWERWAND



Our PowerWand motors lift and lower shades with the touch of a button. It offers rechargeable battery powered control for budget friendly motorized operation. Multiple wand color offerings and improved attachment offer style and function.

WHY AUTOMATION?

SIMPLIFY THE EVERYDAY



Beauty & Light Control

- No operating cords to distract from the beauty of the window covering
- Light control on demand with the touch of a button or an app
- Shades can be scheduled automatically to open and close when needed



Privacy & Security

- Schedule shades to close at dusk and raise at dawn
- Open or close shades using an app at home or while away
- Safely operate tall or hard-to-reach windows



Energy Efficiency & UV Protection

- Block heat and cold resulting in lower heating and cooling bills
- Shades can be set to open and close during specific times during the day
- Prevent harmful UV rays from damaging interior furnishings



Home Automation Integration

 Integrate automated window coverings with a compatible smart home system to synchronize light and privacy control for maximum comfort and convenience.

Alta Advantage SAFE and SOUND

We're your partner in safety awareness and education. Our dedication to innovation brings smart and informed choices to your customers. We're by your side from inspiration to purchase, and beyond.

KEY TERMS TO KNOW

AC Wired Motors - AC motors require 120 VAC of electricity which is found in a typical outlet in a home or office. AC motors are either plugged into an outlet with a standard AC plug or require wiring by a licensed electrician.

Bi-directional Communication - This means that the control and position information can flow back and forth (2 way) from a controller/bridge to the motor and from the motor back to a controller/bridge. This allows the shade status to always be known.

Channel - Channels are used to organize motorized window coverings with their control options. A channel is either associated with a single motorized window covering or a group of motorized window coverings.

DC Motorization (Plug-in) - Shades are powered by an external battery or 12V / 24V DC transformer/plug similar to a cell phone charger. Low voltage wires are used so an electrician is not required, keeping installation costs minimal. Most DC motors can also be wired to a central distribution panel eliminating the need for multiple power adapters.

Distribution Power Panel: Is a Dedicated, single power input for multiple power outputs. It is an enclosure that individual low voltage motors are connected to.

Favorite Position - This feature allows users to save preferred positions for their motorized window coverings. This memory feature provides quick access without having to fine tune the position of any given shade each time. Save it once and its always available.

Group Control - Group Control is when multiple motorized window coverings all respond to a signal at the same time and raise and lower accordingly. This is available with radio frequency communication products including handheld remotes, wireless wall switches and smartphone app.

Individual Control - Individual Control is when multiple motorized window coverings need to receive separate signals in order to raise or lower individually.

Limits - Limits represent the location where the motorized window covering starts and stops. There is an upper limit which is where the window covering stops when the UP button is pressed and a lower limit which is where the window covering stops when the DOWN button is pressed. Both the upper and lower limits are programmed and depend on the user's preference. These are typically set during fabrication according to the ordered window size.

Lithium Batteries (Li-ion) - Lithium batteries offer a greater heat tolerance, which is especially important in window applications.

"MY" Button (Somfy) - This button on the remote-control acts as a stop button when the motorized window covering is in motion. It also sends the shade to the programmed intermediate position when the shade is already stopped.

Newton Meter (Nm) - Nm is used as a unit of measure for torque in automation motors. Motors with higher Nm ratings can lift larger, heavier shades.

Power Panel - Common enclosure box designed for 12V or 24V DC motors.

Radio Frequency (RF) - Radio frequency is another protocol that motors use with their control options. Direct line-of-sight is not required to send a signal to a motor but similar to a garage door opener, the motor must be within range to operate. RF allows for either individual control or group control. It offers simplified integration with home automation.

Rechargeable Battery/WireFree (Internal or External) - Requires no electrical wiring and no complicated installation. Motors will operate 6-9 months between charges based on average size and daily use. Li-ion batteries can be recharged up to 500 times and take approximately 5 hours to fully recharge. Requires the purchase of at least one charger.

Wi-Fi Bridge / Hub - A Wi-Fi Bridge or Hub is the central area of communication between devices for automation and control. Once connected to a Wi-Fi network, it enables operation of motors from a smartphone with the use of an app. The bridge/hub also integrates with a variety of smart home platforms and home automation systems for complete customization of window covering control.

$\mathsf{AUTOMATION}_{\mathit{from\ Alta}}$

AT A GLANCE AVAILABILITY

		BLISS	SOMFY AUTOMA	TION			
	SYSTEM	AUTOMATION	new! Zigbee Rev B	RTS	POWERWAND		
	Dual Shades	✓	✓	✓	✓		
<u>~</u>	Faux Wood (tilt)	✓	new!	1			
ည	Honeycomb Shades	Bottom-Up, TD/BU or Trilight		Bottom-Up Skylight	Bottom-Up, 2 on 1		
PRODUCTS	Natural Wovens	✓	✓	/	√		
PRO	Roller Basics	✓					
	Roller Shades	✓	✓	/	√		
	Sheer Shadings	✓	✓	/	√		
	Wood Blinds (tilt)	✓	new!	/			
	Real Time Shade & Battery Status	✓	✓				
MOTOR FEATURE	Adjustable Speed Motors	✓	✓	/			
	Motor Sound Level	□,)	□,	□,	Ľ,»		
	Motor Strength Levels						
	Rechargeable Li-ion Battery	✓	✓	/	/		
	Reloadable Battery Wand		✓	/			
ER	Solar Power Option	✓	✓	✓			
POWER OPTIONS	Hardwired Power	✓	✓	/			
U	Plug-In Power	✓	✓	√			
	Distribution Power Panel	✓	✓	/			
ب	Remote Control	✓	✓	/			
VTROL YPES	Wall Switch	✓		1			
CONT	Smartphone/Tablet (via app)	✓	✓	1			
7	App Compatible	✓	✓	/			
AUTOMATION FEATURES	Wi-Fi Bridge (Hub)	✓	✓	/			
JTOMATIO FEATURES	Home Automation Integration	✓	✓	/			
AU	Voice Control Operation	<i>✓</i>	/	1			

Rechargeable motors require the purchase of plug-in charger (at least one per order).

Wi-Fi Bridge/interface is required for app, voice control and home automation integration.

The Solar Power option is intended as a recharging option and should not be considered an independent power supply.

AUTOMATION BASICS

WHAT YOU NEED TO KNOW

Bridges/Hubs need a 2.4 GHz wireless network in order to connectUse this checklist of network and equipment compatibility requirements to ensure a smooth setup.

Shades will arrive with the upper and lower limits set

With the exception of Roller Basics, automated window coverings will always have the upper and lower limits set with the shade being fully open or closed. Additional pairing and further programming may be required on-site.

Shades will raise/lower at different speeds

When operating a group of motorized window coverings on the same channel, there should be no expectation that each shade or blind will raise, lower or tilt and the exact same speed. Variations in the battery charge, wire run length or the size of the shade will affect the shade/blind performance.

Batteries will arrive fully charged

We fully charge all batteries before they leave our factory, it is important for installers to keep an extra charger handy just in case this needs to be done on site.

Motor may be in Sleep Mode (inactivated)

To preventing motors from being activated during transit, they are placed in sleep mode. Please follow programming instruction to activate the motor before pairing to the remote.

Best practices for all motor systems

Metal can impede radio reception and may have a negative effect which will lower the range. For optimal radio performance it is best to have the motor antenna exposed at all times without interfering with movement of the shade.

AUTOMATION STEP-BY-STEP CHECKLIST

STEP 1 - CHOOSE THE MOTOR

- Be sure to double check the minimum and maximum sizes that the motor will be able to accommodate, this will vary depending on the configuration.
- Some products do not have a choice of motor options. For narrow or very large Roller Shades, you may be prompted to select a different motor size.

STEP 2 - CHOOSE OR CONFIRM THE POWER SOURCE FOR THE GIVEN MOTOR

If the motor you selected is powered by:

- External Battery Pack: Be sure to order a charger or if needed a Solar Panel kit. Will you need a battery pack extension or charger extension? Best practice is to have several chargers for each floor of end-user's home.
- Built in Rechargeable Battery: Be sure to order a charger or if needed a Solar Panel kit. Will you need a charger extension?
- Plug-in Transformer: Great option for high windows; will you need a longer cord for any of the shades? Is there a power source near by?
- AC/Hardwired: Will you need longer cable for any of the shades?
- Distribution Power Panel: This may be a good option depending on the motor and application.

STEP 3 - CHOOSE YOUR CONTROL OPTIONS

- Remote Control: One per order is usually needed and helps to speed up programming of shades
- Wall Switch: Not sure? These can always be added to an order after installation
- App or Voice Control: A Bridge or TaHoma Switch to connect the shades to the network will be needed. Keep in mind, larger homes and buildings may require multiple Bridges be purchased.

STEP 4 - HOME AUTOMATION / VOICE COMMAND

- · Will you need to integrate to a third party system or do you plan on using Google Assistant or Amazon Alexa?
- If so, be sure to order a Bridge to connect shades to the home network.
- Somfy ZigBee: TaHoma Switch is necessary in all installations

STEP 5 - ACCESSORIES

- Solar Panel Kit, not sure if this is an option? <u>Check the Solar Panel Tips and Considerations page for help.</u>
- Will reaching the charging port be an issue? The Magnetic Charging Kit (BLISS) is useful for hard to reach windows.
- Smart Plugs (Somfy Zigbee)

$AUTOMATION {\it from Alta}$

AUTOMATION LINE UP QUICK GUIDE

				Solar					
Motor Name			Main Power Source	Charging	Sound Level decibels lower=quieter	Motor Voltage	Motor Torque	Adjustable Speed Motor	Speed Range rpm
	BLISS Lift 0.6 DC		External Rechargeable Battery Pack, Transformer, Distribution Power Panel	•	~48 dB	12V	0.6 Nm	•	34 default 40 or 50
	Bliss Lift BU 0.6 Li-ion		Internal Rechargeable Li-ion Battery	•	~48 dB	12V	0.6 Nm	•	34 default 40 or 50
	Bliss Lift TDBU 0.6 Li-ion		Internal Rechargeable Li-ion Battery	•	~48 dB	8V	0.6 Nm	•	34 default 40 or 50
	BLISS Tilt DC		External Rechargeable Battery Pack, Transformer, Distribution Power Panel	•	~50 dB	12V	0.6 Nm	•	12 default 15 or 20
by Alta	BLISS 1.1 DC		External Rechargeable Battery Pack, Transformer, Distribution Power Panel	•	~46 dB	12V	1.1 Nm	•	20 default 24 or 28
BLISS k	BLISS 1.1 Li-ion		Built-in Rechargeable Li-ion Battery	•	~46 dB	8V	1.1 Nm	•	20 default 24 or 28
	BLISS 2.0 DC		External Rechargeable Battery Pack, Transformer, Distribution Power Panel	•	~44 dB	12V	2.0 Nm	•	20 default 24 or 28
	BLISS 2.0 Li-ion		Built-in Rechargeable Li-ion Battery	•	~47 dB	12V	2.0 Nm	•	20 default 24 or 28
	BLISS 3.0 Li-ion		Built-in Rechargeable Li-ion Battery	•	~53 dB	12V	6.0 Nm	•	20 default 16 or 24
	BLISS 10.0 AC		Hardwired (Pigtail or Plug)		~50 dB	120V	10 Nm	•	20 default 21 or 24
	Cord Lift WireFree TL25 RTS	8	Battery Wand, External Rechargeable Li-ion Battery, Transformer	•	<50 dB	12V	0.8 Nm	•	30 default 15-30
	Tilt Only 50 WireFree RTS		External Rechargeable Li-ion Battery Pack	•	<56 dB	12V	1.0 Nm	•	10 default 5-15
	Sonesse 28 WireFree RTS Li-ion	9	Built-in Rechargeable Li-ion Battery	•	= 44 dB</td <td>12V</td> <td>1.1 Nm</td> <td>•</td> <td>20 default 10-28</td>	12V	1.1 Nm	•	20 default 10-28
SI	Sonesse 28 WireFree RTS DC	9	Battery Wand, External Rechargeable Li-ion Battery, Transformer	•	= 44 dB</td <td>12V</td> <td>1.1 Nm</td> <td>•</td> <td>20 default 10-28</td>	12V	1.1 Nm	•	20 default 10-28
Somfy RTS	Sonesse ULTRA 30 WireFree RTS Li-ion	8	Built-in Rechargeable Li-ion Battery	•	= 42 dB</td <td>12V</td> <td>2.0 Nm</td> <td>•</td> <td>20 default 10-28</td>	12V	2.0 Nm	•	20 default 10-28
	Sonesse 40 WireFree RTS Li-ion	9	Built-in Rechargeable Li-ion Battery	•	= 44 dB</td <td>12V</td> <td>3.0 Nm</td> <td>•</td> <td>20 default 10-28</td>	12V	3.0 Nm	•	20 default 10-28
	Sonesse 30 RTS 24V DC	8	Weidmüller Power Cable, Transformer, Distribution Power Panel		= 42 dB</td <td>24V</td> <td>2.0 Nm</td> <td>•</td> <td>25 default 6-28</td>	24V	2.0 Nm	•	25 default 6-28
	Sonesse 50 RTS AC	8	Hardwired		= 44 dB</td <td>120V</td> <td>6.0 Nm</td> <td></td> <td>32</td>	120V	6.0 Nm		32
	Sonesse ULTRA 50 RTS AC		Hardwired		= 38 dB</td <td>120V</td> <td>6.0 Nm</td> <td></td> <td>24</td>	120V	6.0 Nm		24
В	new Tilt Only 50 WireFree Zigbee		External Rechargeable Li-ion Battery Pack	•	<56 dB	12V	1.0 Nm	•	10 default 5-15
bee Rev	updated Sonesse 28 WireFree Zigbee Li-ion	9	Built-in Rechargeable Li-ion Battery	•	= 44 dB</td <td>12V</td> <td>1.1 Nm</td> <td>•</td> <td>20 default 10-28</td>	12V	1.1 Nm	•	20 default 10-28
nfy Zigb	<mark>updated</mark> Sonesse 28 WireFree Zigbee DC	9	Battery Wand, External Rechargeable Li-ion Battery, Transformer	•	= 44 dB</td <td>12V</td> <td>1.1 Nm</td> <td>•</td> <td>20 default 10-28</td>	12V	1.1 Nm	•	20 default 10-28
NEW Somfy Zigbee Rev B	new Sonesse 30 Zigbee 24V DC	9	Weidmüller Power Cable, Transformer, Distribution Power Panel		= 42 dB</td <td>24V</td> <td>2.0 Nm</td> <td>•</td> <td>25 default 6-28</td>	24V	2.0 Nm	•	25 default 6-28
	updated Sonesse ULTRA 30 WireFre Zigbee Li-ion	e 3	Built-in Rechargeable Li-ion Battery	•	= 42 dB</td <td>12V</td> <td>2.0 Nm</td> <td>•</td> <td>20 default 10-28</td>	12V	2.0 Nm	•	20 default 10-28
and	PowerWand 1.0 Li-ion		Built-in Rechargeable Li-ion Battery		~40 dB	7.4V	1.0 Nm		30
PowerWand	PowerWand 2.0 Li-ion		Built-in Rechargeable Li-ion Battery		~45 dB	7.4V	2.0 Nm		25
	PowerWand Lift 0.6 Li-ion		Internal Rechargeable Li-ion Battery Pack		~45 dB	7.4V	0.6 Nm		34





The Sonesse range of motors are rated according to their quietness. The volume scale designates the motor's level of sound output.

AUTOMATION LINE UP QUICK GUIDE - continued

	<u> </u>	I										1	I	1	
	Motor Name	LED Low Battery Indicator	Dual Shades	Faux/Wood (tilt)	Honey comb - bottom-up	Honey.comb top-down/bottom-up	Honeycomb trilight shades [®]	Natural Wovens	Roller Basics	Roller Shades	Sheer Shadings	Real Time Shade & Battery Status	App Control phone / tablet	Voice Command Operation	Third Party Automation Integration
	BLISS Lift DC				•							•	•	•	•
	Bliss Lift BU Li-ion				•							•	•	•	•
	Bliss Lift TDBU Li-ion					•	•					•	•	•	•
	BLISS Tilt DC			•								•	•	•	•
y Alta	BLISS 1.1 DC		•					•	•	•	•	•	•	•	•
BLISS by Alta	BLISS 1.1 Li-ion	•	•					•	•	•	•	•	•	•	•
	BLISS 2.0 DC		•					•		•		•	•	•	•
	BLISS 2.0 Li-ion	•	•					•		•		•	•	•	•
	BLISS 3.0 Li-ion	•								•		•	•	•	•
	BLISS 10.0 AC									•		•	•	•	•
	Cord Lift WireFree TL25 RTS				•								•	•	•
	Tilt Only 50 WireFree RTS			•									•	•	•
	Sonesse 28 WireFree RTS Li-ion	•	٠					٠		•	٠		•	•	•
10	Sonesse 28 WireFree RTS DC	•	•					•		•	•		•	•	•
Somfy RTS	Sonesse ULTRA 30 WireFree RTS Li-ion	•	•					•		•			•	•	•
So	Sonesse 40 WireFree RTS Li-ion	•								•			•	•	•
	Sonesse 30 RTS 24V DC		•					•		•			•	•	•
	Sonesse 50 RTS AC									•			•	•	•
	Sonesse ULTRA 50 RTS AC									•			•	•	•
	new Tilt Only 50 WireFree Zigbee			new								•	•	•	•
ee Rev E	updated Sonesse 28 WireFree Zigbee Li-ion	•	•					•		•	•	•	•	•	•
NEW Somfy Zigbee Rev B	updated Sonesse 28 WireFree Zigbee DC	•	٠					٠		•	•	•	•	•	•
EW Sor	new Sonesse 30 Zigbee 24V DC		new					new		new		•	•	•	•
Ē	updated Sonesse ULTRA 30 WireFree Zigbee Li-ion	•	٠					٠		•		•	•	•	•
pu	PowerWand 1.0 Li-ion		•					•		•	•				
PowerWand	PowerWand 2.0 Li-ion		•					•		•					
Po	PowerWand Lift 0.6 Li-ion				٠										





BLISS™ AUTOMATION

AUTOMATION FOR LIFE





Enjoy a new level of purposeful ease with our range of BLISS™ Automation by Alta systems and power options. From the wirefree convenience of our DC or Li-ion motors to the power of voice control operation, BLISS Automation is a solid solution for advanced yet simple light control and well connected design.

FEATURES:

- new Updated Bliss USB Bridge features auto scanning to simplify pairing.
- BLISS Automation's wide range of motor and power options provide endless solutions for whole-home automation. A reliable 2-way radio connection ensures real-time monitoring of the motor's battery life and shade's status.
- BLISS USB Bridge supports seamless integration with third party automation systems like Control4 to allow for a well connected smart home.
- BLISS Magnetic Charging Kit makes charging effortless, convenient to use. No more fiddling around trying to get the charger into the charging port.
- Say goodbye to batteries with state-of-the-art lithium-ion rechargeable batteries that can last up to 500 up/down cycles on a single charge.
- Gain ultimate control using features like timers and scenes each set to any need, at home or away using the BLISS™ Automation by Alta app.

AVAILABLE ON:



Dual Shades



Honeycomb Shades



Faux Wood



Natural Wovens



Roller Basics Roller Shades



Sheer Shadings



Wood Blinds

FREQUENTLY ASKED QUESTIONS

What is BLISS Automation?

The BLISS Automation Program brings the power of automated motors to your window treatments, integrating BLISS controls, Google Assistant, Amazon Alexa and the BLISS app with other home integration devices to create the perfect ambiance morning, noon and night.

What is the range of products that can be motorized with BLISS?

The BLISS Automation portfolio is a comprehensive range of motors for a variety of motorized window coverings, including Roller Shades, Woven, Honeycomb Shades, Sheer Shadings, Dual Shades and Horizontal Tilt Blinds.

What is the warranty?

BLISS motors are covered by a 5 year warranty.

How do BLISS Motors Communicate?

BLISS Motors use radio frequency (RF) to communicate and is the most effective telecommunication technology. BLISS runs on a frequency of 433.92 MHz and is bi-directional, which means that control and position information can flow from a controller/bridge to the motor and from the motor back to a controller/bridge.

How many BLISS automated window covering motors can be controlled by a hand held remote?

An unlimited number of window covering motors can be set to the same channel as one single channel remote, and BLISS remotes have up to 15 channels.

How does the BLISS Bridge and Smart Hub communicate?

The BLISS USB Bridge uses Bluetooth scanning for pairing and 2.4 Ghz Wi-Fi to communicate with mobile devices and internet routers. The Bliss Smart Hub allows a direct wired connection via an ethernet connector. They utilize radio frequency (RF) communication to send and receive messages to BLISS motors, they each have a range of up to 98ft.

Does the motor battery ever need to be replaced?

No, the battery is designed for the full life of the motor.

How long will the battery last before it needs to be recharged?

It depends on many factors like the size and weight of the window covering that the motor is operating long with how many times a day it is operated. Generally, each charge will last approximately 500 up/down cycles on a single charge.

How long does it take to fully charge the motor?

The first charge will take 6 subsequent hours of charging. You cannot over charge the battery. The motor and battery both have integrated overcharge protection circuits. This means that the battery will limit the charge it will accept if plugged in longer than necessary and the motor turns into a hard-wired solution with a battery backup.

Can I use my cell phone charger to charge the motor?

Yes, the motor/battery will accept any Micro-USB charger. Make sure to use a 5V charger in order to charge BLISS motors properly.

What is channel 0 for on my remote control?

All motors that are programmed to the same remote, automatically respond to channel 0. For example, on channel 0, pressing the up button will move all blinds that are programmed to that remote up.

Can I hide channels that being used on my remote control?

Yes, you can hide unused channels in your BLISS remote, e.g. if there are 5 motors on the job you can select it to be a 5-channel remote. Link to the BLISS Remote Control - How to Hide Channels Video

Can I lock the remote control to save the programming functions from being accidentally changed?

Yes, the remote control contains a switch on the backside that is used to lock the remote control and save all of the programming. Link to the BLISS Remote Control Users Guide

BLISS™ AUTOMATION

AT A GLANCE MOTOR AVAILABILITY

MOTOR	POWER	Dual Shades	Faux/ Wood Blinds	Honeycomb Shades	Natural Wovens	Roller Basics	Roller Shades	Sheer Shadings	Home Automation Compatible*
BLISS Lift 0.6 DC	External Rechargeable Battery Pack, Transformer, Distribution Power Panel			√ Bottom-Up					✓
BLISS Lift BU 0.6 Li-ion	Internal Rechargeable Battery			√ Bottom-Up					V
BLISS Lift TDBU 0.6 Li-ion	Internal Rechargeable Battery			TD/BU TriLight					1
BLISS Tilt DC	External Rechargeable Battery Pack, Transformer, Distribution Power Panel		1						√
BLISS 1.1 DC	External Rechargeable Battery Pack, Transformer, Distribution Power Panel	1			✓	√	✓	1	√
BLISS 1.1 Li-ion	Built-in Rechargeable Li-ion battery	1			√	1	√	✓	√
BLISS 2.0 DC	External Rechargeable Battery Pack, Transformer, Distribution Power Panel	√			1		√		V
BLISS 2.0 Li-ion	Built-in Rechargeable Li-ion battery	1			√		1		✓
BLISS 3.0 Li-ion	Built-in Rechargeable Li-ion battery						1		1
BLISS 10.0 AC	Hardwired (Pigtail or Plug)						1		√

Li-ion or DC motors with external rechargeable battery pack require the purchase of plug-in charger (recommend one per order).
*A BLISS Bridge or Smart Hub is required for app, voice command and home automation systems.

COMPATIBLE THIRD PARTY HOME AUTOMATION SYSTEM:













Scan this code or Click here to watch the How to Set up Google Home video



Scan this code or Click here to watch the How to Set up Amazon Alexa Skills video

MOTOR OPTIONS

DC MOTOR OPTIONS:

BLISS Lift 0.6 DC

Honeycomb and Cellular Shades



Bottom-Up Lift Motor

- 0.6 Nm DC Radio Frequency 12V motor
- Requires power source be selected upon ordering
- Adjustable speed setting: 40 or 50 rpm (default 34 rpm)
- Sound level ~48dB
- Min Width: 18" Max Width: 120"

Power Supply: External Rechargeable Battery Pack, Transformer, Distribution Power Panel

BLISS Tilt DC Faux/Wood



- 0.6 Nm 12V DC tilt Radio Frequency motor
- Requires power source be selected upon ordering
- Adjustable speed setting: 15 or 20 rpm (default: 12 rpm)
- Sound level ~50dB
- Not available on blinds with Lift & Lock
- Min Width: 20" / Max Width: 96"

Power Supply: External Rechargeable Battery Pack, Transformer, Distribution Power Panel

BLISS 1.1 DC

Dual Shades/Natural Woven/Roller Basics/Roller Shades/Sheer Shadings



- 1.1 Nm 12V DC Radio Frequency DC motor
- Requires power source be selected upon ordering (Roller Basics shade are only available with the External Rechargeable Battery Pack)
- Lasts up to 500 up/down cycles on a single charge
- Adjustable speed control: 24 or 28 rpm (default: 20 rpm)
- Sound level ~46dB
- Designed for small-sized shades
- Min Width Dual Shades: 16" net / Max Width: Varies by fabric
- Min Width Natural Wovens: 18" net / Max Width: Varies by fabric
- Min Width Roller Shades: 16 1/2" net / Max Width: Varies by fabric
- Min Width for Roller Shades w/Deluxe Valance or Fabric Cornice: 18" net
- Min Width Sheer Shadings: 19" net / Max Width: Varies by fabric

Power Supply: External Rechargeable Battery Pack, Transformer, Distribution Power Panel

BLISS 2.0 DC

Dual Shades/Natural Woven/Roller Shades



- 2 Nm Radio Frequency 12V DC motor
- Requires power source be selected upon ordering
- Lasts up to 500 up/down cycles on a single charge
- Adjustable speed control: 24 or 28 rpm (default: 20 rpm)
- Sound level ~44dB
- Designed for medium-large sized shades
- Min Width Dual Shades: 21.5" net / Max Width: Varies by fabric
- Min Width Natural Woven: 23" net / Max Width: Varies by fabric
- Min Width Roller Shades: 22.5" net / Max Width: Varies by fabric

Power Supply: External Rechargeable Battery Pack, Transformer, Distribution Power Panel

The minimum and maximum sizes listed are for the given motor system and may vary depending of the product, fabric and features selected. See individual product Retail Price List for details.

MOTOR OPTIONS

LI-ION MOTOR OPTIONS:

BLISS Lift BU 0.6 Li-ion

Honeycomb and Cellular Shades



- Bottom-Up motor features an internal rechargeable battery
- Internal battery has easier access to charging port and reset button
- 0.6 Nm DC 8.4V Radio Frequency motor
- Adjustable speed setting: 40 or 50 rpm (default: 34 rpm)
- Sound level ~48dB
- Min Width: 18.125" Max Width: 120"
- Internal Battery not available on 1-1/4" or Dimensions
- Min Per Panel Width for 2 on 1: 20"

Power Supply: Battery Charger, Solar Panel

BLISS Lift TDBU 0.6 Li-ion

Honeycomb and Cellular Shades



Top-Down/Bottom-Up Motors
TriLight and Top-Down
with internal rechargeable battery pack

- 0.6 Nm Radio Frequency 8.4V TDBU motor
- Features an internal rechargeable battery pack
- Adjustable speed setting: 40 or 50 rpm (default 34 rpm)
- Sound level ~48dB
- TD/BU and TriLight are not available with 1-1/4" cell size or Dimensions, TriLight is also not available with 3/8" fabrics
- TD/BU Min Width Right side Charging Port and Reset: 30" net / Max Width: 120"
- TD/BU Min Width Left side Charging Port and Reset: 35" net / Max Width: 120" TriLight Min Width Right side Charging Port and Reset: 30 1/8" net / Max Width: varies

TriLight Min Width Left side Charging Port and Reset: 35 1/8" net / Max Width: varies

• Min Per Panel Width for 2 on 1: 20" Power Supply: Battery Charger, Solar Panel

BLISS BATTERY CHARGING AND STATUS INDICATORS:

Internal Rechargeable Battery

During operation, if the motor begins to beep, this is an indicator to let users know the motor power is low and needs to be charged. To charge, plug the micro-USB port on the motor into the 5V/2A charger.

Status Indicators

- Blinking Red Light: Low Battery Alert
- Blinking Green Light: Charging in Process
- Solid Green Light: Charging Complete

External Rechargeable Battery

During operation, if the voltage is detected to be too low, the battery stops running and needs to be recharged. To charge, plug the micro-USB port on the end of the battery pack into the 5V/2A charger.

Status Indicators

- Solid Red: Charging in Process
- Solid Green Light: Charging Complete

The minimum and maximum sizes listed are for the given motor system and may vary depending of the product, fabric and features selected. See individual product Retail Price List for details.

MOTOR OPTIONS

LI-ION MOTOR OPTIONS:

BLISS 1.1 Li-ion

Dual Shades/Natural Woven/Roller Basics/Roller Shades/Sheer Shadings



- 1.1 Nm RF motor with built-in rechargeable lithium-ion battery
- Lasts up to 500 up/down cycles on a single charge
- LED low battery indicator
- Adjustable speed control: 24 or 28 rpm (default: 20 rpm)
- Sound level ~46dB
- Designed for small to medium sized shades
- Min Width Dual Shades: 24" net / Max Width: Varies by fabric
- Min Width Natural Wovens: 23" net / Max Width: Varies by fabric
- Min Width Roller Shades: 21.5" net / Max Width: Varies by fabric
- Min Width Sheer Shadings: 24" net / Max Width: Varies by fabric

Power Supply: Battery Charger, Solar Panel

BLISS 2.0 Li-ion

Dual Shades/Natural Woven/Roller Shades



- 2 Nm RF motor with built-in rechargeable lithium-ion battery
- Lasts up to 500 up/down cycles on a single charge
- LED low battery indicator
- Adjustable speed control: 24 or 28 rpm (default: 20 rpm)
- Sound level ~47dB
- Designed for medium-large sized shades
- Min Width Dual Shades: 28" net / Max Width: Varies by fabric
- Min Width Natural Woven: 35" net / Max Width: Varies by fabric
- Min Width Roller Shades: 29" net / Max Width: Varies by fabric

Power Supply: Battery Charger, Solar Panel

BLISS 3.0 Li-ion

Roller Shades



- 6 Nm RF motor with built-in rechargeable lithium-ion battery
- Lasts up to 500 up/down cycles on a single charge
- LED low battery indicator
- Adjustable speed control: 16 or 24 rpm (default: 20 rpm)
- Sound level 53dB
- Designed for medium-large sized shades
- Min Width Roller Shades: 32" net Varies by tube size

Power Supply: Battery Charger, Solar Panel

MOTOR OPTIONS

AC MOTOR OPTIONS:

BLISS 10.0 AC Roller Shades



Motor with Pigtail



Motor with Plug

- Pigtail motor comes with a 75" cable, requires an electrician
- Plug motor includes a 118" long cable with plug
- 10 Nm 120V Radio frequency motor
- Adjustable speed control: 21 or 24 rpm (default: 20 rpm)
- Sound level 50dB
- Designed for large sized shades
- Requires an electrician
- Min Width Roller Shades: 35" net Varies by tube size / Max Width: Varies by fabric

Power Supply: Pigtail or Plug

Link to the Bliss 10.0 AC Motor Guide

POWFR & ADDITIONAL OPTIONS

POWER SOURCES:

BLISS Charger



- Used to charge BLISS motors (1 per order is recommended)
- Fully charges motors in 4-6 hours
- Built in LED indicator
- The charging cable is 120" long
- Charger extension cables are available in 8" or 48" lengths and can be daisy chained together to create longer lengths

BLISS Magnetic Charging Kit



- Convenient accessory is available on all BLISS motors
- 2 types of magnetic attachments vertical or 90 degree
- 90 degree magnetic charging kit is used with DC motors with external battery pack.
- Useful for hard to reach or high windows where reaching the charging port may be an issue
- Includes magnetic tip and 24" long connector cable
- Additional magnetic tips may be purchased separately

Link to the BLISS Magnetic Charging Kit Users Video

BLISS External Battery Pack



- Standard power source for BLISS DC motors
- Lasts up to 500 up/down cycles on a single charge
- Rechargeable Li-ion battery, recharges in approximately 6 hours
- Dimensions: 10.44" L x 1" W x 1" D

BLISS Solar Panel



- Utilize sunlight to harvest power for BLISS motorized shades
- One Solar Panel per shade or blind is needed
- Easy to install and the low profile design is easy to conceal
- 5V Charger with renewable solar energy
- Compatible with BLISS Li-ion motors and BLISS external battery pack
- Not recommended on north facing windows
- Micro USB charging cable, 59" long (included)
- Dimensions: 18.7" L x 2" W x .30" D

Link to the BLISS Solar Panel Installation Guide

POWER & ADDITIONAL OPTIONS

POWER SOURCES:

12V/2A DC Plug-in Transformer



- Power source for Bliss DC motors, except Bliss 2.0 DC
- Not available on Roller Basics
- Plug-in wall plug power supply for 1 motor, comes with a 5 ft. cable
- The compact design offers better efficiency and creates less inherent heat
- Slim design allows for multiple appliances to use the same dual power socket

12V/4A DC Plug-in Transformer



- Power source for Bliss 2.0 DC motor
- Plug-in wall plug power supply for 1 motor, comes with a 5 ft. cable

15V DC Distribution Power Panel - 18 motor



- Power up to 18 DC motors from a central location
- Not available on Roller Basics
- Locking cabinet provides protection from unwanted access
- Easily check each motor status by viewing LED's on the DC power panel
- Panel can be used with many different wire types (from 26 to 14 AWG)
- Panel and power cord will ship in separate boxes
- Harness connectors can be ordered separately (10 connectors per bag)
- Dimensions: 9.27" W x 12.65: H x 2.47" D

Link to 15V DC Distribution Power Panel Guide

CONTROL OPTIONS

CONTROL OPTIONS:

BLISS 15 Channel Remote



- Operates an unlimited number of BLISS automated window coverings
- 15 Channel remote features a contemporary design with push button controls
- Activate the favorite position with a touch of a button
- Locking feature to prevent accidental programming changes
- Hide unused channels for faster channel selection and scrolling
- A convenient holder allows the remote to be mounted on a wall
- Dimensions: 5.5" L x 1.69 W

Link to the BLISS Remote Control Programming and Users Guide

BLISS 16 Channel Top-Down/Bottom-Up Combination Remote



- Channels 1-5 operate TD/BU honeycomb shades, Channels 6-16 operate standard BLISS automated shades
- Activate the favorite position with a touch of a button
- Locking feature to prevent accidental programming changes
- Hide unused channels for faster channel selection and scrolling
- A convenient holder allows the remote to be mounted on a wall
- Dimensions: 5.5" L x 1.69 W

Link to the BLISS TD/BU Remote Control Programming and Users Guide

BLISS 15 Channel Surface Mounted Wall Switch



- Operates an unlimited number of BLISS motorized window coverings
- Features a clean, modern design with easy to use controls
- Activate group control and favorite position with a touch of a button
- Locking feature to prevent accidental programming changes
- Hide unused channels for faster channel selection and scrolling
- No need to cut in to wall with the wireless design
- Dimensions: 3.4" L x 3.4" W x 0.7" D

Link to the BLISS Wall Switch Guide

APP AND BRIDGE

BLISS App



- Enable simple, intuitive control from any smartphone
- Compatible with both iOS and Android devices
- new! App account migration feature simplifies the setup and programming process for installers
- Features like scheduling and remote access allow users to control motorized window coverings at home or while away
- Purchase of BLISS Bridge is required for use with app

Link to How to set up the BLISS App Video






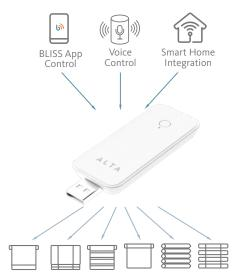








BLISS USB Bridge V2



- Updated Bliss USB Bridge features auto scanning to simplify the pairing process.
- Compatible with 2.4 GHz networks only (802.1 1 b/n/g)
- A USB power supply (sold separately) must provide 5V/1 Amp of power
- Use this checklist of network and equipment compatibility requirements to ensure a smooth setup
- The BLISS Bridge connects to home networks to allow window coverings to be controlled via the BLISS App, voice control or through additional connected IFTTT systems
- Allows 2-way radio frequency communication between motors and devices
- Easy to install USB device to any Wi-Fi connection, just Plug & Play
- Covers a range of 98 feet, larger homes may require additional bridges
- Seamless integration with Amazon Alexa, Google Assistant, Apple Shortcuts, Siri, SmartThings, and IFTTT
- Smart phone version: Apple IOS-10 or greater / Android-4.1 or greater
- Connect up to 30 devices per Bridge, up to 5 accounts
- Connect up to 5 accounts per Bridge
- Connect up to 5 Bridges per location: 20 rooms / 20 scenes / 20 Timers
- 5V/2A Charging block is available (sold separately)
- Dimensions: 3.5" L x 1.25" W

Link to BLISS USB Bridge set up and App Guide

APP AND BRIDGE

BLISS Smart Hub with Ethernet Connector



- Compatible with 2.4 GHz networks only (802.11 b/n/g)
- Direct wired connection via ethernet connector
- Features auto scanning for easier hub pairing
- Control window shades via BLISS App, voice control or through additional connected IFTTT systems
- Allows 2-way radio frequency communication between motors and devices
- Covers a range of 98 feet, larger homes may require additional Smart Hubs
- Seamless integration with Amazon Alexa, Google Assistant, Apple Shortcuts, Siri, SmartThings, and IFTTT
- Smart phone version: Apple IOS-10 or greater / Android-4.1 or greater
- Connect up to 30 devices per Smart Hub, up to 5 accounts
- Connect up to 5 accounts per Smart Hub
- Connect up to 5 Smart Hubs per location: 20 rooms / 20 scenes / 20 Timers
- Dimensions: 2.95" L x 2.95" W

<u>Link to BLISS Smart Hub set up and App Guide</u> Link to How to set up the BLISS Smart Hub Video

SOLAR PANEL TIPS AND CONSIDERATIONS

WHAT YOU NEED TO KNOW ABOUT SOLAR POWER:

Consider the geographic location of the installation

Understanding the sun's motion relative to a site is a crucial element to predict the solar panel performance. A solar panel located in Texas will harvest more energy than a unit installed in the Northern US (considering both facing south, using similar window).

Consider the direction the window is facing

The Solar Panel may not be a good fit for every window. In the summer, the sun rises higher in the sky than in the winter months. The further north, the lower the midday winter sun will be. Due to the suns position, Solar panels installed facing north produce 4 times less energy than a device installed facing south. For this reason, we do no recommend the use of solar panel on windows facing North.


Define the best location to install

The solar panel is designed for indoor use only. To maximize the performance of the solar panel, it should be installed as close as possible to the window glass, allowing as much natural light as possible to reach the panel. Any element between the Sun light and the solar panel will impact the charging time, and in some situations, inhibit its use.


Things to consider:

- Awnings
- Deep Eaves
- Trees
- Tall buildings and walls
- Insect Screen









Other not so obvious elements can result in low performance of the solar panel, such as:

- Tinted windows
- High performance glass (also known as energy efficiency glass)
- Multi panel glass
- Any window with treatment that reduces the light transmission below 65%
- Window dividers overlapping solar panel

How efficient my solar panel will perform?

Besides all of the elements described above impacting how much energy will be harvested from the sun, there is also the question of how fast the energy will be drained due to:

- Shade composition (fabric weight)
- Number of cycles per day
- Size of shade (how long the motor will run per cycle)

The answer for these questions should be considered to evaluate if solar panel is the best fit for the application. Keep in mind, each shade/blind will need its own solar panel to connect to.

For additional Solar Panel installation information, please refer to the BLISS Solar Panel Installation Guide.

$\mathsf{AUTOMATION}_{\mathit{from\ Alta}}$

BLISS™ AUTOMATION

INFORMATION & PRICING

The Automation cost factor is different from blinds/shades. If you need to access your cost factor, refer to page 4 in the General Information Guide.

Motor Systems	Available On:	PCN #:	Pricing:
BLISS 1.1 DC (motor only, need to select power source)	Dual, Roller, Roller Basics, Sheer, Woven	62004100	\$210
BLISS 1.1 Li-ion	Dual, Roller, Roller Basics, Sheer, Woven	62004000	\$300
BLISS 2.0 DC (motor only, need to select power source)	Dual, Roller, Woven	1039246	\$270
BLISS 2.0 Li-ion	Dual, Roller, Woven	62005000	\$360
BLISS 3.0 Li-ion	Roller	62001400C	\$420
BLISS 10.0 AC (Pigtail)	Roller	1039247	\$480
BLISS 10.0 AC (Plug)	Roller	1042251	\$480
BLISS Lift 0.6 DC - Bottom-Up (motor only, need to select power source)	Honeycomb & SoftStyle	-	\$210
BLISS Lift BU 0.6 Li-ion - Bottom-Up (includes power source)	Honeycomb & SoftStyle	-	\$300
BLISS Lift TDBU 0.6 Li-ion - TDBU and TriLight (Includes Power Source)*	Honeycomb & SoftStyle	-	\$360
BLISS Tilt 0.6 DC (motor only, need to select power source)	Faux & Wood	62008000	\$210
Motor Ready Roller Shades - Refer to the Roller Shades Cost Guide for details	Roller	-	
Control Options & Accessories			
15 Channel Remote	All Products	1026655	\$50
16 Channel Remote - TDBU & TriLight	Honeycomb & SoftStyle	1026656	\$50
Wall Switch	All Products	1026657	\$50
USB Bridge	All Products	1026654	\$100
Smart Hub	All Products (n/a on Roller Basics)	1041246	\$150
Power Options			
External Battery Pack (power option on DC motors)	All Products	62203300	\$90
12V/2A DC Plug In Transformer (power option on DC motors - except 2.0 DC)	All Products (n/a on Roller Basics)	62209000	\$40
12V/4A DC Plug In Transformer (power option on 2.0 DC motor)	Dual, Roller, Woven	1037875	\$50
15V DC Dist Power Panel-18 Motor, Panel + Power Cord (power option on DC motors)	All Products	1037300 & 1037301	\$500
DC Dist Power Panel Harness Connector (10 per pack)	All Products (n/a on Roller Basics)	1037302	\$40
Charging Block 5V/2A	All Products	62200000	\$10
Plug In Charger Kit	All Products	1027720	\$30
Solar Panel	All Products	62201000	\$120
Power Accessories			
8" Charger Extension	All Products (n/a on Woven)	62206700	\$6
48" Charger Extension	All Products	62206800	\$10
48" Battery Pack Extension	All Products	62207000	\$6
Magnetic Charging Kit (Magnetic Connector Cable + 1 Magnetic tip)	All Products	1026665	\$40
Magnetic Charging Kit (Magnetic Connector Cable + 1 Magnetic tip) - 90 Degree	DC motors with external battery pack	1027769	\$40
Additional Magnetic Charging Tip (if needed)	All Products	62206200	\$6
Additional Information			
2 Panels	Roller		\$90
3 Panels	Roller		\$180
2-on-1 Headrail (BLISS Lift BU 0.6 Li-ion motor only)	Honeycomb & SoftStyle	n/a	price as 2 separate shades
*Ni-t- 4 4/4 Distant Distant foliation on Ni-t Association (Detters the		,	•

No Top Deluxe Fabric Curved Square R-Series Skyline Motor Treatment Valance Cornice Cassette Cassette Fascia Fascia Pocket
BLISS 1.1 Both Both Both Both NA Both Both
BLISS 2.0 Both Both Both Both NA Both Both
BLISS 3.0 Both Both Both Both NA Both Both

The above pricing represents the motorization surcharge that needs to be added to the price of a single blind. Refer to the individual product reference guides for additional pricing and surcharge information.

BLISS™ AUTOMATION

QR CODE QUICK LINKS

CHECK OUT OUR HOW TO PROGRAMMING AND BLISS APP VIDEOS

How to Videos / BLISS Bridges and App

To see all of the BLISS Automation How to Videos on YouTube, click here

Open your Camera app and point it steadily for 2-3 seconds towards the QR Code you want to scan



Adding a BLISS USB-Bridge



Adding Devices to the app



Pairing with Amazon Alexa



Pairing with Google Home



Scene Settings



Setting Limits and Favorites



Timer Settings

How to Videos / Remote Control and Charging



Adding or Removing Remotes



Adjusting Motor Speed



Hiding Unused Channels



Pair/Unpair a Remote Control



Setting a Favorite Position



Setting Upper/Lower Limits



Toggle Roller/ Sheer Mode



Using the Magnetic Charging Kit



TD/BU Limit Setting



TD/BU Setting Favorite Positions

Automation Programming Guides

To see all of the Automation Programming Guides, click here or scan the QR code below



Automation Programming Guide Library



SOMFY® AUTOMATION

DESIGNED FOR SILENCE





Maximize your smart home experience with our new Zigbee Rev B protocol motors. Integrate Somfy Zigbee Rev B automated shades for truly connected control and real time shade status and battery feedback! Somfy offers the quietest and most advanced automation systems available. From the smallest to largest of windows coverings, our Sonesse® line of quiet motors feature convenient power options like rechargeable lithium-ion battery or choose the worry-free maintenance of plug-in or hardwired motors.

FEATURES:

- new! Zigbee Rev B protocol motor offerings offer two-way communication for real-time shade status and battery feedback fo maximum convenience
- new! TaHoma Pro App for dealers and installers provides a seamless programming and set up process
- new! TaHoma Switch creates a well-connected smart window covering eco system
- new! Serv-e-Go simplifies after sales service to offer post sale remote support
- The enhanced TaHoma App allows end users to create timers and scenes to fit their lifestyle. Add Alexa or Google integration for voice control.
- Third party home automation systems like Control4, Samsung SmartThings or Phillips Hue to control Somfy automated window coverings and even lighting!
- Designed for Silence. Enjoy the peace and serenity provided by our full range of Sonesse quiet motors.

AVAILABLE ON:



FREQUENTLY ASKED QUESTIONS

How are Somfy motorized window coverings powered?

There are five main power options for Somfy motorized window coverings:

Reloadable Battery Wand - In this option, the motor is powered by lithium batteries. A 12V battery tube containing 8 AA lithium batteries is mounted either horizontally or vertically inside the window frame behind your motorized window covering. There is no need for an electrician to wire your motorized shades. Dual wands are also available.

WireFree™ Rechargeable Battery Power - In this option, the motor is powered by a rechargeable lithium-ion battery (external pack or built in motor). There's no need for an electrician to wire your motorized shades, which minimizes installation time and cost.

Plug-In Power (DC) - With this power option, the motor plugs directly into a standard outlet. This is a good option for windows located close to an outlet or power source. The benefit of plug-in power is that it allows for maintenance-free operation. No need to worry about changing batteries!

Wired Power (AC) - In this option, the motor is typically hardwired into the home or building's electrical system. This system of power could work for any home but does typically require the use of an electrician. The major benefit, however, is the maintenance-free operation of your motorized product.

Solar Pack Power - The WireFree Solar Pack offers an energy-efficient alternative for powering motorized products by harnessing renewable solar energy to power motorized window coverings. It is easy to install and does not require an electrician.

Can I control Somfy motorized window coverings with an app?

Yes. The TaHoma Bridge can be used for connecting to home automation in many applications as well via Wi-Fi.

What is the battery life of the Somfy WireFree motor systems?

The battery life will vary depending on the size of your window covering and the frequency of use. In general, users can expect approximately one year of operation for their WireFree Somfy motors. This estimate is based on one cycle per day use, with a cycle being the shade moving up once and down once.

What is RTS?

RTS is a radio technology that can communicate with motorized products reliably up to 20 feet and from up to 65 feet in optimal conditions. There is no need to point or aim the remote or control device at the window covering because RTS is omni-directional so the radio waves travel through walls. RTS technology works with a variety of Somfy controls including hand-held remotes, wall switches, the TaHoma app, voice control, and sensors.

What is Zigbee?

The Zigbee alliance was designed for connecting devices in networks over very short distances with very low power consumption. Hundreds of brands are currently members of this alliance. A main benefit of Zigbee is its mesh network topology, which enables bi-directional communication for real-time shade and battery feedback. Somfy RTS remote controls cannot be used to control Somfy Zigbee motors.

What is a channel on a Somfy remote or wall switch?

A channel is either associated with a single motorized window covering or a group of motorized window coverings. Depending on the type of control and technology being used, controls are available in single channel and/or multichannel versions. Channels are used to organize motorized window coverings with their control counterpart(s). This could mean a hand-held remote or a wall switch with multiple channels to control Somfy-powered products in whatever configuration needed.

Can I combine different types of controls to operate my motorized shades and blinds?

Whether you want to use a wall switch, an app, voice control or a hand-held remote, Somfy has a control option for you. You can use any combination of Somfy RTS controls. Mix and match remotes, wall switches, timers and sensors for up to 12 devices or channels per window covering.

What smart home systems can I use to control my motorized shades and blinds?

With Radio Technology Somfy® (RTS) motors, you can integrate with many popular smart home systems like: Savant, Crestron, Control4, Leviton, RTA, AMX, ELAN, URC, Wink, Vantage, Nexia, SmartThings, Amazon Alexa and more

Check out the TaHoma RTS checklist to confirm compatibility with existing systems

Check out the TaHoma Switch checklist to confirm compatibility with existing systems

AT A GLANCE AVAILABILITY

MOTOR SYSTEM OPTIONS BY PRODUCT

		MOTOR	QUIET LEVEL	MOTOR STRENGTH	POWER SOURCE	DUAL SHADES	FAUX/ WOOD BLINDS	HONEYCOMB CELLULAR	ROLLER SHADES	SHEER SHADINGS	NATURAL WOVENS	REAL-TIME SHADE & BATTERY STATUS	APP/HOME AUTOMATION COMPATIBLE*
	12V DC	Cord Lift WireFree™TL 25 RTS	*	←	Battery wand, Plug-in, External Li-ion Battery			bottom-up,					✓
	12V	Tilt Only 50 WireFree™RTS		€	Battery wand, Plug-in, External Li-ion Battery		1						1
		Sonesse® 28 WireFree™RTS Li-ion	*	€	Internal Li-ion Battery	1			✓	1	1		✓
	12V DC and External Li-ion	Sonesse® 28 WireFree™RTS DC	*	€	Battery wand, Plug-in Trans, External Battery Pack	1			1	1	1		✓
RTS MOTORS		Sonesse® ULTRA 30 WireFree™ RTS Li-ion	777	\leftrightarrow	Internal Li-ion Battery	✓			✓		1		✓
RTSM		Sonesse® 40 WireFree™ RTS Li-ion	3	111	Internal Li-ion Battery	1			1				/
	24V DC	Sonesse®30 RTS 24V DC	4	↔	Weidmüller Pwr Cable, Plug-In Transformer, Power Dist. Kit	1			√		1		✓
	120V AC	Sonesse®50 RTS AC	*		AC Power				1				√
	120\	Sonesse® ULTRA 50 RTS AC	777	+++++++++++++++++++++++++++++++++++++	AC Power				1				✓
	12V DC	new Tilt Only 50 WireFree™ Zigbee			Battery wand, Plug-in, External Li-ion Battery		1					②	✓
OTORS		Sonesse® 28 WireFree [™] Zigbee Li-ion updated	*	()	Internal Li-ion Battery	1			/	1	1	②	✓
EE REV B M	12V DC	Sonesse® 28 WireFree™Zigbee DC updated	4	€	Battery wand, Plug-in Trans, External Battery Pack	1			1	1	1	②	1
NEW ZIGBEE REV B MOTORS		Sonesse®ULTRA 30 WireFree™Zigbee Li-ion updated	2	ĮĮ.	Internal Li-ion Battery	/			1		/	0	✓
	24V DC	new Sonesse®30 Zigbee 24V DC	4	+	Weidmüller Pwr Cable, Plug-In Transformer, Power Dist. Kit	1			1		1	0	1
		*Additional Interface is requ	iired.										

COMPATIBLE THIRD PARTY AUTOMATION SYSTEMS:





























+ many more

7IGBFF MOTOR OPTIONS

ZIGBEE MOTOR OPTIONS:

Tilt Only 50 WireFree™ Zigbee Rev B new!

Dual Shades/Natural Woven/Roller Shades











- 1.0 Nm DC tilt motor
- Native compatibility with Zigbee Ysia controllers (including Samsung Smartthings)
- Real time shade and battery status and precision control
- Standalone installation does not require a Zigbee coordinator
- Features Bluetooth, allowing for a direct connection with or without Wi-Fi
- Installation and programming done directly from the TaHoma Pro App
- Remotely service and after sale troubleshoot with Serv-e-Go tool
- Great for hard-to-reach windows and where wiring may be a challenge
- Sound level </=56 dBA
- Not available on blinds with Lift & Lock
- Minimum Width: 20" net (22" net with tapes) / Max Width: 96"*
 Power Supply: Battery Wand, External Rechargeable Battery Pack, Plug-In,
 WireFree Solar Panel

Sonesse® 28 WireFree™ Zigbee Rev B Li-ion updated

Dual Shades/Natural Woven/Roller Shades/Sheer Shadings













- 1.1 Nm quiet Zigbee motor with built-in rechargeable Li-ion battery
- Native compatibility with Zigbee Ysia controllers (including Samsung Smartthings)
- Real time shade and battery status and precision control
- Features Bluetooth, allowing for a direct connection with or without Wi-Fi
- Standalone installation does not require a Zigbee coordinator
- Installation and programming done directly from the TaHoma Pro App
- Remotely service and after sale troubleshoot with Serv-e-Go tool
- Accommodates narrower width openings
- LED low battery indicator provides battery status and feedback
- Soft Start/Stop provides elegant and precise operation and aesthetic
- Adjustable speed control (10-28 rpm), 20 default
- Sound level </=44 dBA
- Designed for small to medium-sized shades
- Min Width Dual Shades: 24" net / Max Width: varies*
- Min Width Natural Woven Shades: 27" net / Max Width: varies*
- Min Width Roller Shades: 24 1/2" net / Max Width: varies*
- Min Width Sheer Shadings: 26" net / Max Width: 120"

Power Supply: Battery Charger or WireFree Li-ion Solar Panel Kit

^{*}The minimum and maximum sizes listed are for the given motor system and may vary depending of the product, fabric and features selected. See individual product Retail Price List for details.

ZIGBEE MOTOR OPTIONS

ZIGBEE MOTOR OPTIONS:

Sonesse® 28 WireFree™ Zigbee Rev B DC updated

Dual Shades/Natural Woven/Roller Shades/Sheer Shadings













- 1.1 Nm quiet Zigbee motor with external rechargeable Li-ion battery
- Native compatibility with Zigbee Ysia controllers (including Samsung Smartthings)
- Real time shade and battery status and precision control
- Features Bluetooth, allowing for a direct connection with or without Wi-Fi
- Standalone installation does not require a Zigbee coordinator
- Installation and programming done directly from the TaHoma Pro App
- Remotely service and after sale troubleshoot with Serv-e-Go tool
- Accommodates narrower width openings
- LED low battery indicator provides battery status and feedback
- Soft Start/Stop provides elegant and precise operation and aesthetic
- Adjustable speed control (10-28 rpm), 20 default
- Sound level </=44 dBA
- Designed for small to medium-sized shades
- Min Width Dual Shades: 24" net / Max Width: varies*
- Min Width Natural Woven Shades: 27" net / Max Width: varies*
- Min Width Roller Shades: 24 1/2" net / Max Width: varies*
- Min Width Sheer Shadings: 26" net / Max Width: 120"

Power Supply: Battery Charger or WireFree Li-ion Solar Panel Kit

^{*}The minimum and maximum sizes listed are for the given motor system and may vary depending of the product, fabric and features selected. See individual product Retail Price List for details.

ZIGBEE MOTOR OPTIONS

ZIGBEE MOTOR OPTIONS:

Sonesse® ULTRA 30 WireFree™ Zigbee Rev B Li-ion updated!

Dual Shades/Natural Woven/Roller Shades



c/=44 dBA

- 2 Nm ultra-quiet Zigbee motor with built-in external rechargeable Li-ion battery
- Native compatibility with Zigbee Ysia controllers (including Samsung Smartthings)
- Real time shade and battery status and precision control
- Features Bluetooth, allowing for a direct connection with out without Wi-Fi
- Standalone installation does not require a Zigbee cooordinator
- Installation and programming done directly from the TaHoma Pro App
- Remotely service and after sale troubleshoot with Serv-e-Go tool
- LED low battery indicator provides battery status and feedback
- Soft Start/Stop provides elegant and precise operation and aesthetic
- Adjustable speed control (10-28 rpm), 20 default
- Sound level </=42 dBA
- Designed for medium-sized shades
- Min Width Natural Woven Shades: 35" net / Max Width: varies*
- Min Width Roller Shades: 28 1/2" / Max Width: varies*

Power Supply: Battery Charger or WireFree Li-ion Solar Panel Kit

Sonesse® 30 Zigbee Rev B 24V DC new

Dual Shades/Natural Woven/Roller Shades













- 2 Nm plug-in quiet operation motor (24V) with bi-directional communication
- Weidmuller Connector which allows easy, safe connection to power supply
- Native compatibility with Zigbee Ysia controllers (including Samsung Smartthings)
- Real time shade and battery status and precision control
- Features Bluetooth, allowing for a direct connection with out without Wi-Fi
- Standalone installation does not require a Zigbee coordinator
- Installation and programming done directly from the TaHoma Pro App
- Remotely service and after sale troubleshoot with Serv-e-Go tool
- Great for hard-to-reach windows and where wiring may be a challenge
- Low voltage wiring that is safe and out of sight
- Wiring: 2 wires 24-gauge cable at 9.8" length
- Adjustable speed control (6-28 rpm), 25 default
- Sound level < 42dBA at 25 rpm
- Soft Start and Stop with gradual acceleration & deceleration
- Utilizes Skyline brackets
- 1 motor per shade, coupled shades are not available
- Min Width: 21" / Max Width: 144"*

Power Supply: Plug-in transformer, Hardwired, DC Power Distribution Enclosure Kit

^{*}The minimum and maximum sizes listed are for the given motor system and may vary depending of the product, fabric and features selected. See individual product Retail Price List for details.

ZIGBEE CONTROL OPTIONS

ZIGBEE CONTROL OPTIONS AND ACCESSORIES:

Ysia 1 and 5 Zigbee Rev B Remote new!



- Available as 1 channel or 5 channel
- Simple, intuitive design for easy standalone operation
- Intuitive programming and set up using TaHoma Pro app for dealers
- Operates Somfy-powered Zigbee Rev B window coverings and Smart Plugs
- Control one individual or one group of motorized Zigbee products per channel
- MY button saves a favorite position for quick and easy access
- LED feedback provides visual confirmation
- Optional wall bracket included

Smart Plug Zigbee Rev B updated



- Can be used in Zigbee Rev B installations along with the TaHoma Switch to extend the Zigbee range
- Remotely control on/off lighting and small appliances (<1800W)
- Create scenes and schedule together with automated shades
- Fits into standard wall socket without overlapping
- Includes on/off button on the plug
- Set up easily in TaHoma Pro app with the QR code on the plug
- Recommend one Smart Plug for every six WireFree motors
- Frequency: 2.4 HGz
- Input: 120V AC / 60 Hz, Max 15A
- Output: 120V AC / 60 Hz, Max 15A
- Range in line of sight: <40m, MAX 100m
- IP 20 (indoor use only)
- Compatible with Amazon Alexa, Google Home, Apple HomeKit (where applicable)
- Dimensions: 2.67" L x 1.49" H x 1.29" W

Link to Smart Plug Zigbee Rev B Guide

7IGBFF CONTROL OPTIONS

ZIGBEE CONTROL OPTIONS AND ACCESSORIES:

TaHoma Switch new!







- Maximize energy savings and privacy, and control glare by creating timed events to automatically position Zigbee Rev B window coverings as desired
- Easy setup and programming using the TaHoma Pro app
- Control up to 50 Zigbee products and 40 channels of RTS motorized products
- Remote access using the TaHoma app while home or away
- Enables third-party integration
- Create scenes and schedules for automated control
- Compatible with most Compatible with most third-party systems such as Control4®, Crestron, Savant, Elan, RTI, URC, and Brilliant
- Works with IFTTT, Phillips Hue, Samsung SmartThings, Google Assistant and more
- Compatible voice assistants include Amazon Alexa, Google Home and Apple HomeKit (where applicable)
- The optional ethernet adaptor allows for direct wired connection to the internet for optimum connection
- Frequency: 2.4 GHz
- Input: 100-24V AC / 50-60 Hz / Max 0.5A
- IP 30 (indoor use only)
- Includes: 1 power adapter, 1 USB power cable
- Dimensions: 6.37" L x 2.65" H x 1.33" W

TaHoma by Somfy App new for end users



TAHOMA APPEnd user - Use to control Products



Click icon to download



Click icon to download

- Bi-directional communication allows for positional feedback as well as battery charge
- End user app allows for full automation; scenes, timers, and 3rd party integration
- Use with TaHoma Switch for remote access using the while home or away





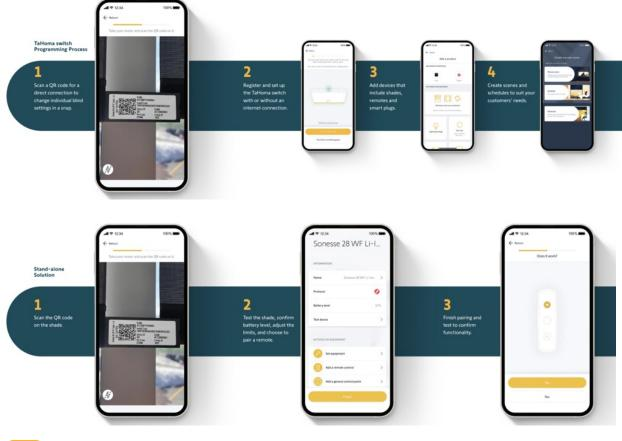


ZIGBEE CONTROL OPTIONS

ZIGBEE CONTROL OPTIONS AND ACCESSORIES:

TaHoma Pro App new!

- Replaces the Set & Go App for programming and set up of Zigbee Rev B motors
- Registration is required to access the app; takes about 24-48 hours to approve
- Registration can be done from the TaHoma Pro app homepage or from the Somfy Pro website
- Subaccounts can be instantly created for multiple installers with the same company
- The UI app workflow allows for an easier installer experience
- Configure a motor feature allows for simple and straightforward adjustment of products
- Allows for standalone installation does not require a TaHoma Switch
 Link to Somfy TaHoma Pro App Programming Guide
 Link to Required TaHoma Pro Account Set Up for Dealers









Click icon to download

MOTOR OPTIONS

RTS MOTOR OPTIONS:

Tilt Only 50 WireFree™ RTS

Wood/Faux Wood



- 1.0 Nm DC tilt motor
- Great for hard to reach windows and where wiring may be a challenge
- Sound level < 56 dBA
- Not available on blinds with Lift & Lock
- Minimum Width: 20" net (22" net with tapes) / Max Width: 96"* Power Supply: Battery Wand, External Rechargeable Battery Pack, Plug-In, WireFree Solar Panel Kit

Link to WireFree RTS Motors Quick Start Programming Guide

Cord Lift WireFree™ TL25 RTS

Honeycomb/Cellular Shades



- Available on bottom up honeycomb shades
- Skylight honeycomb shade option
- 0.8 Nm motor with external rechargeable Li-ion battery pack
- Adjustable speed control (15-30 rpm), 30 default
- Sound level </=50 dBA
- Available as a 2 on 1 Headrail
- Min Width: 18" Max Width: 120" (not available on 1-1/4" and Dimensions) Power Supply: Battery Wand, Rechargeable Battery Pack, 12V DC Power Supply, WireFree Li-ion Solar Panel Kit (if ordered with Rechargeable Battery Pack)

Link to WireFree RTS Motors Quick Start Programming Guide

Sonesse® 28 WireFree™ RTS Li-ion

Dual Shades/Natural Woven/Roller Shades/Sheer Shadings









- 1.1 Nm quiet motor with built-in rechargeable Li-ion battery
- Accommodates narrower width openings
- LED low battery indicator provides battery status and feedback
- Soft Start/Stop provides elegant and precise operation and aesthetic
- Adjustable speed control (10-28 rpm) default 20
- Sound level < 44 dBA
- Designed for small to medium-sized shades
- Min Width Dual Shades: 24" net / Max Width: varies*
- Min Width Natural Woven Shades: 27" net / Max Width: varies*
- Min Width Roller Shades: 24 1/2" net / Max Width: varies*
- Min Width Sheer Shadings: 26" net / Max Width: 120" Power Supply: Battery Charger or WireFree Li-ion Solar Panel Kit

Link to WireFree RTS Motors Quick Start Programming Guide

^{*}The minimum and maximum sizes listed are for the given motor system and may vary depending of the product, fabric and features selected. See individual product Retail Price List for details.

MOTOR OPTIONS

RTS MOTOR OPTIONS:

Sonesse® 28 WireFree™ RTS DC

Dual Shades/Natural Woven/Roller Shades/Sheer Shadings








- 1.1 Nm motor with external rechargeable Li-ion battery
- Accommodates narrower width openings with the external battery pack
- LED low battery indicator provides battery status and feedback
- Soft Start/Stop provides elegant and precise operation and aesthetic
- Adjustable speed control (10-28 rpm) default 20
- Sound level < 44 dBA
- Designed for small to medium-sized shades
- Min Width Dual Shades: 16" net / Max Width: varies*
- Min Width Natural Woven Shades: 22" net / Max Width: varies*
- Min Width Roller Shades: 16 1/2" net / Max Width: varies*
- Min Width Sheer Shadings: 19" net / Max Width: 120"
 Power Supply: Battery Wand, Rechargeable Battery Pack, External Rechargeable
 Battery Pack, 12V DC Power Supply, WireFree Solar Kit or WireFree Li-ion Solar
 Panel Kit (if ordered with Rechargeable Battery Pack)

Link to WireFree RTS Motors Quick Start Programming Guide

Sonesse® ULTRA 30 WireFree™ RTS Li-ion

Dual Shades/Natural Woven/Roller Shades





- 2 Nm Ultra-quiet motor with built-in rechargeable Li-ion battery
- LED low battery indicator provides battery status and feedback
- Soft Start/Stop provides elegant and precise operation and aesthetic
- Adjustable speed control (10-28 rpm) default 20
- Sound level < 42 dBA
- Designed for medium-sized shades
- Min Width Natural Woven Shades: 35" / Max Width: varies*
- Min Width Roller Shades: 28 1/2" / Max Width: varies*
 Power Supply: Battery Charger or WireFree Li-ion Solar Panel Kit

Link to Sonesse Ultra 30 WireFree RTS Video

Link to WireFree RTS Motors Quick Start Programming Guide

Sonesse® 40 WireFree™ RTS Li-ion

Roller Shades



- 3 Nm quiet motor with built-in rechargeable Li-ion battery
- LED low battery indicator provides battery status and feedback
- Soft Start/Stop provides elegant and precise operation and aesthetic
- Adjustable speed control (10-28 rpm) default 20
- Recessed programming button
- Sound level < 44 dBA
- Designed for medium-large-shades
- Min Width: 31" / Max Width: varies*

Power Supply: Battery Charger or WireFree Li-ion Solar Panel Kit

Link to WireFree RTS Motors Quick Start Programming Guide

^{*}The minimum and maximum sizes listed are for the given motor system and may vary depending of the product, fabric and features selected. See individual product Retail Price List for details.

MOTOR OPTIONS

RTS MOTOR OPTIONS:

Sonesse® 30 RTS 24V DC

Dual Shades/Natural Woven/Roller Shades









- 2 Nm plug-in quiet operation motor (24V) with Weidmuller power cable which allows easy, safe connection to power supply
- Low voltage wiring that is safe and out of sight
- 2 Nm plug-in quiet operation motor (24V)
- Wiring: 2 wire 24 gauge cable at 9.8" length
- Adjustable speed control (6-28 rpm) at 1 rpm increments default: 25 rpm
- Sound level < 42dBA at 25 rpm
- Soft Start and Stop with gradual acceleration & deceleration
- Utilizes Skyline brackets
- 1 motor per shade, coupled shades are not available
- Min Width: 21" / Max Width: 144"*


Power Supply: Plug-in (24 V DC transformer) / Hardwired / DC Power Distribution Enclosure Kit

Link to Sonesse 30 RTS Motors Quick Start Programming Guide

Sonesse® 50 RTS AC

Roller Shades





- 6 Nm quiet operation motor (120V)
- Wiring: 3 wire 14-16 gauge, 1.2 Amps at peak load
- Motor lifts up to 52 pounds and comes on a 2", 2 1/2", 3", 3 1/4" tube
- </= 44 dBA of running noise at 32 rpm
- Designed for larger shades
- Up to 3 shades can be coupled side-by-side to operate with one motor
- 10' cord is standard (3 wire pigtail)
- 1.5', 6', 10' and 24' plug in cables are available (surcharges apply)
- Min Width: 33" / Max Width: 168"* / Max Length: 168"*


Power Supply: Hardwired

Link to Sonesse 50 RTS Motors Quick Start Programming Guide

Sonesse® ULTRA 50 RTS AC

Roller Shades





- 6 Nm ultra quiet operation motor (120V)
- Wiring: 3 wire 14-16 gauge .95 Amps at peak load
- Motor lifts up to 52 pounds and comes on a 2", 2 1/2", 3 1/4" tube
- </=38 dBA of running noise at 24 rpm
- Designed for larger shades
- 10' cord is standard (3 wire pigtail)
- 1.5', 6', 10', 24' plug in cables are available (surcharges apply)
- Up to 3 shades can be coupled side-by-side to operate with one motor
- Min Width: 39" / Max Width: 168"* / Max Length: 168"*

Power Supply: Hardwired

Link to Sonesse 50 RTS Motors Quick Start Programming Guide Link to Sonesse Ultra 50 Quiet Motor Video

^{*}The minimum and maximum sizes listed are for the given motor system and may vary depending of the product, fabric and features selected. See individual product Retail Price List for details.

POWER OPTIONS

POWER OPTIONS:

Rechargeable External Battery Pack



- External Li-ion battery used to power wirefree external motors
- 500 Uses per charge
- Discreet design allows for placement in smaller window openings
- Charges with 12V plug-in charger (9 foot cord)
- Extension cables are available (10", 48" and 96")
- Dimensions: 9.8" L x 1" W x .9" D, cable length: 6"

Link to Rechargeable Battery Pack Quick Guide

WireFree™ Li-ion Charger



- 8" and 94.5" long extension cables are available
- Conveniently charge WireFree lithium-ion motors and external rechargeable battery packs
- Required on WireFree motor systems, at least 1 per order (unless transformer is selected for Tilt Only WireFree 50)
- Molded connector assures proper positioning
- Includes 81" long cord
- 8" and 94.5" long extension cables are available

Magnetic Charging Kit



- Includes 33" long rigid extension cable and one 8" long magnetic adapter
- Easier to connect the motor to power and charge Somfy Li-ion or DC motors with external li-ion battery packs
- Great for hard to reach window shades or cassette applications where motor charge port is difficult to access
- Universal orientation

Reloadable Battery Tubes



- Single or Dual Empty Battery Tube
- Available on Honeycomb, Roller Shades, Natural Woven Shades, Dual Shades, Sheer Shadings, Wood Blinds, and Fauxwood Blinds
- Each tube requires 8 AA Lithium batteries (not included)
- If the battery tube exceeds the width of the opening, it will need to be mounted on the side of the wall
- Battery Tube Dimensions: 20.625" L



POWER OPTIONS

POWER OPTIONS:

Plug-in Transformer



24V Transformer with 6 foot cord

- 12V or 24V DC plug-in power cord
- Plugs directly into a standard electrical outlet
- Maintenance free, no need to change batteries
- May require an electrician to add an outlet
- 12V is optional power supply for 12V DC motors
- 24V is the standard power supply for Sonesse 30 RTS 24V motor

24V DC Power Distribution Panel - 10 Motor



- Available on Sonesse 30 24V DC motor only
- Includes one 10 motor distribution panel and one 24V DC 20 Amp Power Supply
- Power up to 10 DC motors from a central location
- Will need to be wired to home power by an electrician
- Dimensions: 12.125" W x 12.125" H x 6.25" D

Link to Power Distribution Panel Guide

24V DC Power Distribution Panel - 20 Motor



- Available on Sonesse 30 24V DC motor only
- Includes two 10 Motor Distribution Panel
- Includes two 24V DC 20 Amp Power Supply
- Power up to 20 DC motors from a central location
- Will need to be wired to home power by an electrician
- Dimensions: 18.125" W x 15.125" H x 6.25" D

Link to Power Distribution Panel Guide

POWER OPTIONS

POWER OPTIONS:

Sonesse® WireFree™ Li-ion Solar Kit



- Harness solar energy to charge WireFree window coverings
- Compatible with Sonesse WireFree Li-ion RTS Motors and Rechargeable External Battery Pack
- Includes Solar Panel, mounting kit with screws, and optional glass mount adhesives
- Panel Dimensions: 11.8" L x 1.6" W

HOME AUTOMATION INTERFACE ACCESSORIES:

16 Channel Universal RTS Interface



- Allows user to convert infrared, RS232 and RS485 protocol to RTS to allow for third party control
- Offers 16 channels
- Range of 65 feet
- Powered by 9V-15V DC wall plug

RTS Repeater



- Plugs into any 120V AC outlet
- Extends range up to 60 feet
- Should be placed halfway between control device and motor
- Receives the signal from the remote and re-transmits it to the shade
- Useful in exceptionally large areas or rooms
- Maximum of 2 per network

CONTROL OPTIONS

RTS CONTROL OPTIONS:

Situo® 1 and 5



- Single and 5 channel RTS hand held remote
- Classic ergonomic design that can control a variety of Somfy motorized systems
- Control one motorized product, or a group of motorized products per channel
- Set a favorite position for quick access for individual or a group control
- Optional wall mounting clip included
- Powered by 3V lithium battery CR 2430

Link to Situo 5 Users Guide

Telis 16



- 16 Channel RTS hand held remote with on-screen display
- Close and open groups of windows with a single gesture
- Clear and functional design with an on-screen display
- Label each channel for added convenience
- Wall mounting clips is included
- Powered by 2 AAA alkaline batteries

Situo® 5 Variation



- 5 Channel RTS hand held remote with scroll wheel
- Unique design allows precise tilt control of blinds and shades
- Set a favorite position for an individual or a group of motorized applications for quick and easy access.
- Not available on Woven or Roller
- Powered by 3V lithium battery CR 2430

Telis 1 Chronis RTS Remote with Timer



- Combines the function of a remote with the convenience of a programmable timer
- Quick set feature
- One open and one closed schedule per day
- Weekday and weekend schedules
- Wall mount clip is included
- Powered by 2 AAA alkaline batteries

CONTROL OPTIONS

RTS CONTROL OPTIONS:

Decoflex WireFree Surface 5 RTS Wall Switch



- Slim profile surface mounted design enhances any space
- 5 channels control RTS shades
- Battery powered wall switch CR2430
- Mounting frame and snap on cover provides quick installation
- Can control individual or group of automated shades

Link to Decoflex WireFree Surface 5 Wall Switch Users Guide

Decoflex WireFree Wall Switch (cut-in)





- Single or 5 channel wireless RTS cut-in wall switches
- Completely wireless and installs quickly
- Control one motorized product, or a group of motorized products per channel.
- Powered by 3V lithium battery CR2450

Smoove® 1 and 4 Channel Surface Mounted RTS Wall Switch







Black

- 1 or 4 channel, surfaced mounted RTS wall switch
- No need to cut in to wall, completely wireless design
- Lightly touch the Smoove surface to adjust position
- Easy access to programming button
- Set a favorite position for quick access for individual or a group control
- Simple design complements any decor
- Includes Pure frame
- Additional frame options include: Silver or Black (sold separately)

Link to Smoove Overview Video

CONTROL OPTIONS

RTS APP CONTROL:

TaHoma® RTS/Zigbee Bridge and App





Ethernet Adapter

- Control for up to 40 RTS channels per TaHoma from iOS and Android devices
- Create a fast, stable direct wired connection to your internet network using the optional Ethernet adapter
- Join up to 10 TaHoma interfaces together for multi-zone control
- Maximum 40 scenes / Maximum 40 schedules
- Automate connected devices with scenes and schedules
- Remotely control RTS products with the TaHoma App
- Supports UP/DOWN/MY/STOP commands for motorized shades/blinds
- Supports incremental control for Tilt motors and lighting
- Supports ON/OFF commands for control of lighting or other devices powered via the Zigbee Smart Plug
- Compatible device systems: Amazon Alexa, IFTTT, Phillips Hue, and Google Assistant
- Also supports multiple users and remote access
- Control4® Certified
- Integration with third-party systems over IP



ТАНОМА АРР

Installer - Use to program RTS Products End user - Use to control RTS Products









Link to the TaHoma RTS Checklist

Link to TaHoma App RTS Programming Guide

Link to TaHoma Playlist on YouTube

Link to the TaHoma Integration Guides for RTS

$AUTOMATION {\it from Alta}$

SOMFY® AUTOMATION

PRICING & SURCHARGES

The Automation cost factor is different from blinds/shades. If you need to access your cost factor, refer to page 4 in the General Information Guide.

RTS Motor Systems	Available On:	PCN #:	Pricing:
Cord Lift WireFree TL25	Honeycomb & SoftStyle	1035513	\$320
Sonesse 28 WireFree RTS DC (motor only, need to select power source) Sonesse 28 WireFree RTS Li-ion	Dual, Roller, Sheer, Woven Dual, Roller, Sheer, Woven	1026826 1026825	\$300 \$400
Sonesse 28 Wire-ree RTS Li-ion Sonesse ULTRA 30 Wire-ree RTS Li-ion	Dual, Roller, Sneer, woven Dual, Roller, Woven	1026825 1003310SMFY	\$460
Sonesse 30 RTS 24V DC	Dual, Roller, Woven	1026828	\$520
Sonesse 40 WireFree™ RTS Li-ion	Roller	1015359	\$560
Sonesse 50 RTSAC	Roller	1001809	\$640
Sonesse ULTRA 50 AC	Roller	1001562	\$840
	Faux & Wood		
Tilt Only 50 WireFree RTS		1021803	\$320
Motor Ready Roller Shades - Refer to the Roller Shades Cost Guide for details	Roller	=	
Zigbee Motor Systems Sonesse 28 WireFree ZigBee DC	Dual, Roller, Sheer, Woven	1035012	\$260
Sonesse 28 WireFree ZigBee Li-ion	Dual, Roller, Sheer, Woven	1035013	\$360
Sonesse ULTRA 30 WireFree ZigBee Li-ion	Dual, Roller, Woven	1035014	\$420
Sonesse® 30 24V Zigbee DC	Dual, Roller, Woven	1042130	\$510
Tilt 50 WireFree™ Through-Shaft Zigbee DC	Faux & Wood	1042132	\$260
RTS Control Options			
Situo 1 RTS	All Products (n/a on Roller Basics)	1019536	\$70
Situo 5 RTS	All Products (n/a on Roller Basics)	1019537	\$90
Situo 5 Variation RTS	Dual	1021802	\$150
Telis 1 Chronis Remote	All Products (n/a on Roller Basics)	1805237A	\$340
Telis 16 Remote	Dual, Honeycomb & SoftStyle, Roller, Woven	1811081	\$310
DecoFlex WireFree Surface RTS Wall Switch - 5 Channel	All Products (n/a on Roller Basics)	1041244	\$220
	, ,	1810897	
Decoflex WireFree RTS - 1 Channel (cut-in) Decoflex WireFree RTS - 5 Channels (cut-in)	All Products (n/a on Roller Basics) All Products (n/a on Roller Basics)	1810897 1810813	\$160 \$180
Decotiex Wire-ree RTS - 5 Channels (cut-in) Smoove 1 RTS Wall Switch, Pure			
	All Products (n/a on Roller Basics)	1811533	\$130
Smoove 4 RTS Wall Switch	All Products (n/a on Roller Basics)	1019538	\$140
Black Wall Switch Frame	All Products (n/a on Roller Basics)	9015023	\$24
Silver Wall Switch Frame	All Products (n/a on Roller Basics)	9015025	\$24
Zigbee Control Options Ysia 1 Zigbee	Dual, Roller, Sheer, Woven, Faux & Wood	1042133	\$100
Ysia 5 Zigbee	Dual, Roller, Sheer, Woven, Faux & Wood Dual, Roller, Sheer, Woven, Faux & Wood	1042134	\$140
RTS Integration Options			***
TaHoma Ethernet Adaptor	All Products (n/a on Roller Basics)	1031853	\$40
TaHoma Wi-Fi Interface	All Products (n/a on Roller Basics)	1031856	\$300
RTS Repeater	All Products (n/a on Roller Basics)	1810791	\$300
Universal RTS Interface	All Products (n/a on Roller Basics)	1810872	\$660
Zigbee Integration Options			
TaHoma® switch	Dual, Roller, Sheer, Woven, Faux & Wood	1042135	\$250
TaHoma® switch Ethernet Adaptor	Dual, Roller, Sheer, Woven, Faux & Wood	1042138	\$40
Smart Plug Zigbee	Dual, Roller, Sheer, Woven, Faux & Wood	1042137	\$70
Power Options			
Rechargeable External Battery Pack - 12V DC motors only	All Products (n/a on Roller Basics)	1019535	\$100
WireFree Li-ion Solar Panel Kit - option for RTS Li-ion motors or External Battery pack	All Products (n/a on Roller Basics)	1026827	\$160
Reloadable Dual Battery Wand (empty tube) - 12V DC motor option +	All Products (n/a on Roller Basics)	KITRDWR	\$86
Reloadable Single Battery Wand (empty tube) - 12V DC motor option +	All Products (n/a on Roller Basics)	RC445268	\$36
24V DC Power Dist Enclosure Kit , 10 Motor - Sonesse 30 RTS 24V DC only	Dual, Roller, Woven	1870192	\$1200
24V DC Power Dist Enclosure Kit, 20 Motor - Sonesse 30 RTS 24V DC only	Dual, Roller, Woven	1870198	\$3000
12V DC Power Supply - power option on 12V motors only	All Products (n/a on Roller Basics)	1042060	\$72
24V DC Power Supply - power option for Sonesse 30 RTS 24V DC only	Dual, Roller, Woven	RC445117	\$100
Power Accessories			
Lithium-ion Charger	All Products (n/a on Roller Basics)	9025166	\$30
Magnetic Adapters	All Products (n/a on Roller Basics)	1040090	\$20
Magnetic Charging Kit	All Products (n/a on Roller Basics)	1040198	\$50
8" Charger Extension	All Products (n/a for Latour Roller & Woven)	9021131	\$12
95" Charger Extension	All Products (n/a on Roller Basics)	9021016	\$12
10" Battery Pack Extension	All Products (n/a on Roller Basics)	9018623	\$12
48" Battery Pack Extension	All Products (n/a on Roller Basics)	9016736	\$12
96" Battery Pack Extension	All Products (n/a on Roller Basics) All Products (n/a on Roller Basics)	9018624	\$12
Additional 120V Power Cables			
Additional 120V Power Cables 120V RTS Motor Power Cable with Plug - 18"	Roller	1019539	\$30
120V RTS Motor Power Cable with Plug - 72"	Roller	1019542	\$40
120V RTS Motor Power Cable with Plug - 72	Roller	1019542	\$40
-			
120V RTS Motor Power Cable with Plug - 288"	Roller Roller	1019541 9018190	\$80 \$54
10' Pigtail			
•			
Additional Information 2 Panels	Roller		\$90
Additional Information	Roller Roller		\$90 \$180

The above pricing represents the motorization surcharge that needs to be added to the price of a single blind. Refer to the individual product reference guides for additional pricing and surcharge information.

CHECK OUT THESE HOW TO AND PROGRAMMING VIDEOS

RTS How to Videos / TaHoma Bridge and App

To see all of the Somfy Automation TaHoma How to Videos on YouTube, click here or scan the QR codes below.

Open your Camera app and point it steadily for 2-3 seconds towards the QR Code you want to scan



Somfy TaHoma Channel on YouTube



TaHoma® App Overview



TaHoma® LED Behavior



TaHoma® How to Create an Account



TaHoma® Initial Setup Using Wi-Fi



TaHoma® How to Add an RTS Product



TaHoma® How to Create, Edit and Delete a Room



TaHoma® How to Create, Schedule, Edit and Delete a Scene



TaHoma® How to Enable Amazon Alexa Skill



TaHoma® How to Enable Google Home



TaHoma® How to Connect to Phillips Hue



TaHoma® How to Connect Brilliant



TaHoma® How to Connect to Samsung SmartThings



TaHoma® How to Connect with

QR Codes to RTS Videos and Guides

To see additional Somfy RTS How to Videos, scan the QR codes below:



RTS Roller Shade Videos



RTS Honeycomb Shade Videos



RTS Universal How to Videos

RTS Videos and Guides

To see additional TaHoma RTS How to Videos, click here or scan the QR code below



TaHoma RTS Guides and Manuals

To see all of the Automation Programming Guides, click here or scan the QR code below



Automation Programming Guide Library



POWERWAND™

EASY ACCESS LIGHT CONTROL





Our wirefree, rechargeable PowerWand motor offers affordable motorization to anyone needing the cord free ease and functionality of automated shades.

FEATURES:

- Two-on-One Headrail option available on Honeycomb shades.
- Keep it simple with minimal programming for worry free operation
- Enjoy simple touch and walk away push button control, even set a favorites position
- The rechargeable lithium-ion battery powered wand conveniently eliminates the need for batteries
- Keep pets and children safe with cord free and sleek wand, available in 5 colors

AVAILABLE ON:



Dual Shades



Honeycomb Shades



Natural Wovens



Roller Shades



Sheer Shadings

OPTIONS:

- Wand colors: White, Vanilla, Gray, Bronze, Black (specify upon ordering)
- Wand lengths: 1 ft (12"), 2 ft (24"), 3 ft (36"), 4 ft (48"), 5 ft (60"), 6 ft (72")
- Can be ordered for right or left side placement
- One plug-in charger is required for each order (specify upon ordering)
- PowerWand is not available on the 1-1/4" cell size Honeycomb fabrics

POWERWAND MOTORS:

- PowerWand 1.0 Li-ion is available on Dual / Natural Wovens / Roller / Sheer Shadings
- PowerWand 2.0 Li-ion is available on Dual / Natural Wovens / Roller
- PowerWand Lift 0.6 bottom-up Li-ion is available on Honeycomb and Cellular Shades







The above pricing represents the motorization surcharge that needs to be added to the price of a single blind. Refer to the individual product reference guides for additional pricing and surcharge information.

AUTOMATION from Alta

POWERWAND™

FREQUENTLY ASKED QUESTIONS

How do PowerWand shades operate?

Press the up or down button on the pendant to raise or lower the shading to your desired position. No programming is required with PowerWandTM as upper and lower limits are set at the factory. If desired, upper and lower limits can be adjusted in the field.

Please refer to the installation instructions for instructions on resetting the upper and lower limits and setting a favorites position can be programmed on-site.

What does the PowerWand look like?

The PowerWand Rechargeable wand and pendant will arrive attached to the shade on Honeycomb Shades. Dual, Roller, Sheer Shadings will require simple hook on attachment. The wand and pendant hangs down the front of the shades from the head rail.

Are Additional PowerWand Options Available?

Wand is available in White, Vanilla, Gray, Bronze, Black (there is no default) Wand is available in 12" increments up to 72" (1 ft. – 6 ft.) Wand is available on either the right or left side of the shade

How long will the charge on the battery last?

The battery life will vary based on the type of window covering selected, the size and weight of the window covering and the number of times you operate the blind on a daily basis.

Can I use my cell phone charger to charge the motor?

Yes, the motor/battery will accept any Micro-USB charger. Make sure to use a 5V charger in order to charge BLISS motors properly.

What are the minimums and maximum sizes allowed?

- Min Width Dual Shades: 19.5" net / Max Width: varies by fabric
- Min Width Honeycomb: 21" net / Max Width: 120"
- Min width Honeycomb 2-on 1: 24-1/4" / Max Per Panel Width: 120"
- Min Width Roller Shades: 21" net / Max Width: varies by fabric
- Min Width Sheer Shadings: 22" net / Max Width: varies by fabric
- Min width Natural Woven: 21" / Max Per Panel Width: 96"

AUTOMATION from Alta

POWERWAND™

PRICING & SURCHARGES

The Automation cost factor is different from blinds/shades. If you need to access your cost factor, refer to page 4 in the General Information Guide.

PowerWand Options (must be specified):

- 1) Control Side (Left or Right)
- 2) Wand Color (Black, White, Bronze, Vanilla, or Gray)
- 3) Wand Length: 1 foot (12"), 2 feet (24"), 3 feet (36"), 4 feet (48"), 5 feet (60"), 6 feet (72")

PowerWand Motor System	Available On:	PCN #:	Pricing:
PowerWand 1.0 Li-ion	Dual, Roller, Sheer, Woven	1034419	\$100
PowerWand 2.0 Li-ion	Dual, Roller, Woven	1039156	\$160
PowerWand Lift BU 0.6 Li-ion	Honeycomb & SoftStyle	1034490	\$100
PowerWand 2-on-1 Headrail	Honeycomb & SoftStyle	n/a	price as 2 separate shades
PowerWand Power Accessories			
Plug-In Charger Kit	All Products	1027720	\$30

Note: Honeycomb 2" Hybrid Pleat, Dimensions and 1-1/4" fabrics are Not Available with PowerWand

The above pricing represents the motorization surcharge that needs to be added to the price of a single blind. Refer to the individual product reference guides for additional pricing and surcharge information.

AUTOMATION from Alta

POWERWANDTM

QR CODE QUICK LINKS

CHECK OUT OUR POWERWAND HOW TO VIDEOS

How to Videos

To see all of the PowerWand Automation Programming How to Videos on YouTube, click here

Open your Camera app and point it steadily for 2-3 seconds towards the QR Code you want to scan



Attaching the Wand Roller Shades



Attaching the Wand Honeycomb



Recharging the PowerWand



Reattaching a Roller Shade Pendant



Reversing Polarity



Resetting the Motor and Limits



Additional PowerWand Videos on YouTube

LIMITED LIFETIME PRODUCT WARRANTY

This Limited Lifetime Product Warranty extends to the original retail purchaser of Custom Brands Group window covering products which were properly installed and maintained as per our installation instructions and not modified in any way. We will repair or replace, at our option, a defective product after it is returned to Custom Brands Group or one of our dealers.

Natural materials, especially wood, can have a tendency to warp when exposed to the elements. This is considered normal wear and tear and is not covered by this warranty.

Repairs and replacements will be made with like or similar parts or products. We will do our best to match the repair or replacement with similar parts or products, but colors may vary and we cannot guarantee an exact match from previous purchases or to other non-defective existing products, even if they are in or near the same opening. If the product, part/component, or operating system has been discontinued, we will repair or replace only the defective product with the most similar alternative available at the time of repair or replacement.

WHAT IS COVERED

- This warranty covers our products for defects in materials, mechanisms, workmanship, and failure to operate for as long as the original retail purchaser owns the product (unless shorter periods are provided in the chart below)
- All internal mechanisms, components, and brackets
- Fabric delamination
- Custom Brands Group will provide a return shipping label for goods less than 12 months old.

Product/ Component	Period of Coverage (from date of purchase)	
All operational cords, ladders and tapes	7 Years	
Motorization components and accessories* (batteries not included)	5 Years	
Specialty Shades	1 year	
Shutters	25 Years	
*All motorized parts must be purchased from Custom Brands Group to be covered by our warranty.		

WHAT IS NOT COVERED

- Any conditions caused by normal wear and tear on the product.
- Abuse, accidents, misuse, or alterations to the product.
- Exposure to the elements (sunlight, salt air, wind, water/moisture, high humidity, or corrosive materials) which may cause discoloration, fading, cracking, shrinking, stretching, or warping over time.
- Failure to follow our instructions with respect to measurement, proper installation, cleaning, operation of the product, or maintenance
- Labor costs associated with removal and re-installation.
- Shipments will be at the purchaser's expense for all goods more than 12 months old.

To Obtain Warranty Service:

- Contact your original dealer (place of purchase) for warranty assistance.
- If you are not the original owner, and therefore not covered by this warranty, contact your local dealer for assistance. There will be costs associated with the repair or replacement.
- Contact Custom Brands Group at 800-669-6333 for technical support, availability of parts, for assistance in obtaining warranty service, or for further explanation of our warranty.

NOTE: In no event, shall Custom Brands Group or its dealers or distributors be liable or responsible for incidental or consequential damages or for any other indirect damage, loss, cost, or expense. Some states do not allow the exclusion or limitation of incidental or consequential damages, so this exclusion or limitation may not apply to you. This warranty gives you specific legal rights, and you may also have other rights which vary from State to State. This warranty is limited to blinds, shades, and shutters installed in residential dwellings.

Different warranty periods and terms apply for commercial products and applications.

Custom Brands Group 111 N Apollo Road Salt Lake City, UT 84116