

Siteline EX

Wood Windows & Patio Doors

Casement | Awning | Double-Hung | Sliding | Fixed, Radius & Geometric | Patio Doors



THE PERFECT BALANCE OF LUXURY & PRACTICALITY

THERE ARE LUXURIES IN LIFE THAT AREN'T TIED TO MONEY.

At JELD-WEN, we understand this idea, which is why we craft reliable Siteline EX wood windows and patio doors. Each one is designed to enhance homes with exceptional beauty and energy efficiency at a great value. These windows and patio doors also provide dependable performance time and time again. They're simply worry-free, which, of course, is the best luxury of all.

From clean and streamlined to charming and ornate, we offer a full range of styles and options.

Our selection ensures you'll find the perfect windows and patio doors to meet all your requirements.








TABLE OF CONTENTS



Table of Contents

AuraLast®
Window & Patio Door Choices
Divided Lites
Glass Options
Decorative Glass & Screens 14
Window Opening Control Devices 1
Casement Windows
Awning Windows

Double-Hung Windows	22
Double-Hung Replacement Windows	24
Sliding Windows	26
Fixed, Radius & Geometric Windows	28
Swinging Patio Doors	30
Sliding Patio Doors	32
Warranty	36
About JELD-WEN	39



AURALAST® WOOD PROTECTS AGAINST WOOD ROT FOR 20 YEARS, GUARANTEED.



Guaranteed Protection Against Wood Rot

JELD-WEN Wood Windows and patio doors

made with exclusive AuraLast Wood are guaranteed not to rot for 20 years. Wood components made from AuraLast wood maintain their structural integrity even in the toughest climates.

Surface-to-Core Protection

Because of our vacuum/pressure process, AuraLast Wood provides virtually 100%

penetration of the protective ingredients. Other manufacturers use dip-treatments, which only protect the outer surface of the wood.

A JELD-WEN Exclusive Only JELD-WEN makes wood windows and patio doors with AuraLast® Wood.



AuraLast®—The Wood That Does Not Rot



100%

AuraLast is Safe

AuraLast Wood is made by using a water-WORRY-FREE based solution to deliver the effective

ingredients to the core of the wood.

Other manufacturers use ordinary dip-treatments with a solventbased chemical bath. During production our AuraLast process releases 96% fewer volatile organic compounds than the traditional dip-treatment method.

Ordinary dip-treatments only protect the outer surface.





Working with AuraLast Wood is Easy

AuraLast offers the strength and beauty

of real wood because it is real wood, not a composite. AuraLast Wood is colorless, stainable, and odorless.

Protects Against Water Saturation

AuraLast Wood offers superior resistance to water saturation, which protects against swelling that causes windows and doors to stick.

Protects Against Termites

Harmful termites will eat through unprotected wood—not so with AuraLast Wood.

For more information visit jeld-wen.com/auralast

INTERIOR

Interior Wood Species

Increase a home's sense of visual harmony by choosing optional interior wood species to coordinate with trim, cabinetry and furnishings. In addition to pine AuraLast® Wood, we offer alder, which features a fairly straight grain that blends well with cherry, maple or birch grain and knotty patterns.



Pine AuraLast Wood



Alder



Mixed Grain Douglas Fir



ed Grain The mark of responsible for



FSC® certified or SFI certified wood available. See your JELD-WEN dealer for details.

Standard Prefinished Interiors

Custom options available

- 1. Primed
- 2. Brilliant White
- 3. Ivory
- 4. Desert Sand
- 5. Clear Lacquer
- 6. Wheat
- 7. Cider
- 8. Fruitwood
- 9. Cordovan
- 10. Walnut

Colors shown may not match final finish.

Interior Trim

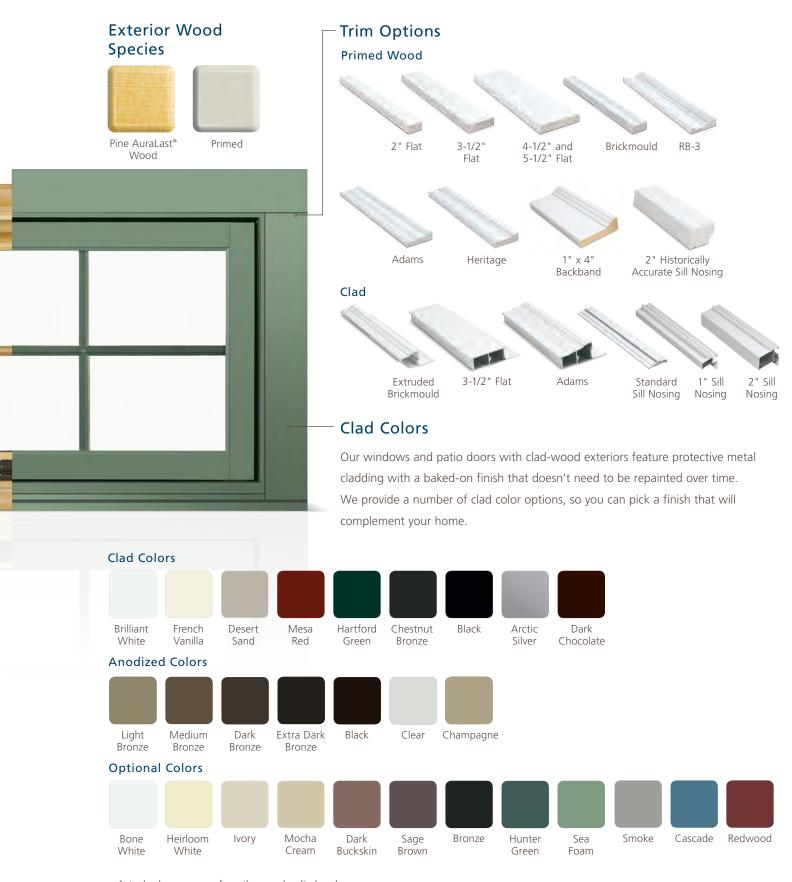
Interior radius casings are available in both pine and oak for radius (rounded) windows and patio doors. These casings come in several patterns. Corner blocks in pine are also available.



Pine Corner Block



EXTERIOR





DIVIDED LITES

Add architectural interest to your JELD-WEN Siteline EX windows with one of our divided lite options. These options include simulated divided lites (SDL) for an authentic look, full-surround wood grilles (FS) that can be removed for easy cleaning, and maintenance-free grilles between the glass (GBG).







Simulated Divided Lites (SDL)


To achieve an authentic look, select our simulated divided lites (SDL). They feature grilles that are permanently attached to the exterior glass (aluminum for clad-wood exteriors, wood for primed wood exteriors), wood grilles adhered to the interior glass, and optional Light Brown or Silver shadow bars that are placed between the two panes of insulating glass. Grilles are available in 7/8", 1-1/8" and 1-3/8" sizes. We also offer 2-5/16" grilles for the classic look of a checkrail.

Grilles Between the Glass (GBG)

With grilles between the glass, you'll enjoy the look of divided lites without any upkeep. They are placed between the two panes of insulating glass. Select 5/8" flat or 23/32" or 1" contour metal grilles in any of our clad colors.

Full-Surround Wood Grilles (FS)

Our full-surround wood grilles can be removed for easy cleaning. Choose from 1-1/8", 1-3/8" or 7/8" grilles that are positioned on the interior glass surface.



GLASS OPTIONS

Tinted Glass

Tinted glass reduces glare, and is ideal for areas that get a lot of direct sunlight in the summer. We offer Clear, Green, Gray, Bronze, Reflective Gray and Reflective Bronze tinted glass.



Textured Glass

Let light in while maintaining privacy with textured glass. We offer a wide range of textures to meet your aesthetic preferences. Three of our most popular choices are shown below; see your dealer for our complete offering.



Tempered Glass

This type of glass is treated with heat, so it can withstand greater force or pressure on its surface, and it will not break into sharp pieces. This is mostly used on patio doors or windows that are installed near floor level.

ENERGY SAVING GLASS

Glass Options

Low-E and LoE³-366 Insulating Glass

High-performance Low-E insulating glass comes standard and helps lower energy costs, allows homes to stay cooler in the summer and warmer in the winter, prevents fading of interior furnishings, and reduces condensation. It also delivers greater visible light transmittance than tinted glass. We also offer optional $\text{Lo}\bar{E}^3$ -366, which provides even more protection against heat loss and fading, as well as greater energy savings.

Most windows and patio doors with Low-E glass are ENERGY STAR® qualified. ENERGY STAR products help Americans save energy, save money and reduce their carbon footprints. ENERGY STAR criteria for windows are based on the U-factor and Solar Heat Gain Coefficient (SHGC) combinations that provide significant energy efficiency for a given climate zone. It's easy! Just tell your JELD-WEN dealer you want JELD-WEN windows that are ENERGY STAR qualified for your climate zone. For more information, visit www.jeld-wen.com/energyefficiency.



entering the home.

In cold weather, Low-E glass reduces the amount of heat lost by reflecting it back inside.

ENERGY STAR®



Many JELD-WEN windows and doors are ENERGY STAR qualified. Homeowners can save energy—and money—by replacing old windows with ENERGY STAR qualified windows and pay a 7-15 percent lower household energy bill. Lower energy consumption also reduces greenhouse gas emissions from power plants and shrinks a house's carbon footprint. JELD-WEN has been an ENERGY STAR partner since 1998.

Preserve® Protective Film

Preserve film is standard for all Siteline EX windows and patio doors. It is factory-applied to both the interior and exterior surfaces of the glass. This means the glass surfaces will be protected from debris and scratches that can occur during shipping and handling or at a construction site, so you won't need to spend extra time cleaning your new windows and patio doors. What's more, it's easy to remove.



Neat® Glass

With this glass option you gain natural cleaning convenience. By harnessing the sun's UV rays (even when the sky is cloudy) to loosen dirt from the glass, rainwater can easily rinse away grime. No manual activation is required.



DECORATIVE GLASS

Decorative Glass

Featuring five popular standard glass collections.

Note: Glass patterns will change based on size and style of window.



Contemporary Collection



Estate Collection



Classic Collection



Craftsman Collection



Diamond Collection



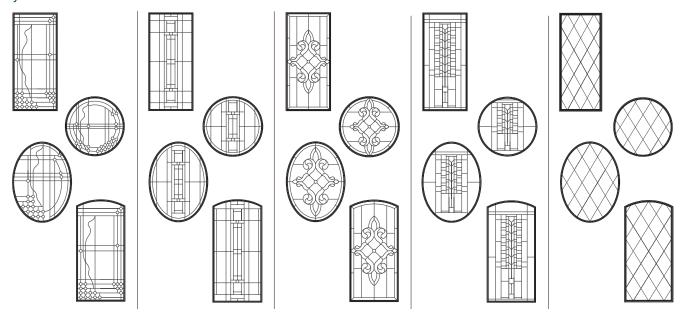








Styles & Patterns



Caming Selections: Choose one of our five caming selections to determine how your glass will appear.











Patina

SCREEN TECHNOLOGY


Phantom Screens® Technology

Our awning, casement and double-hung windows are now available with Phantom Screens Technology. This feature includes retractable insect screens that fully reveal exterior views. The screens are made to be durable, secure and easy to use, and they're designed to integrate seamlessly with the rest of the window. Screens for double-hung windows also have a removable track that allows sash to tilt in for easy cleaning.

Screen Options

These screens are designed to keep insects outside, while letting natural light inside. They feature fine, black fiberglass mesh with a light gloss finish. BetterVue[™] insect screens are now standard for awning, casement, double-hung and sliding windows.





These images are for illustration purposes only.

Insect screens are intended to allow air and light in, while keeping insects out. They are not intended to stop children from falling through an open door or window. For safety screens and other security devices, contact your local building supply retailer.





WINDOW OPENING CONTROL DEVICES

JELD-WEN® WOCD Meets ASTM F2090-10 Standard

Windows add so much to our daily lives - daylight, ventilation and views. They can also be necessary for emergency escape and rescue, so the building codes in your area may require certain windows to fully open. This means homeowners should take measures to prevent window falls. Factory-installed Window Opening Control Devices (WOCD) from JELD-WEN are designed to meet the ASTM F2090-10 standard intended to help prevent accidental falls from windows by children five years of age and younger. A WOCD automatically limits the sash opening to less than 4 inches, unless it is deliberately disengaged, allowing the sash to fully open. The streamlined design of the JELD-WEN WOCD won't obstruct views and preserves the beautiful appearance of your windows, unlike many after-market window guards.

Double-Hung and Single-Hung WOCD



Interior View



WOCD limits the sash opening to less than 4 inches



Push both WOCDs in to open the sash more than 4 inches

Casement WOCD



Exterior View



WOCD limits the sash opening to less than 4 inches



Disengage WOCD to open the sash more than 4 inches

Features & Benefits

- » Double-hung WOCDs are available to match the hardware finish, limited finish options available on the casement WOCD
- » Casement WOCD is not visible unless the window is open
- » Streamlined design won't obstruct views like many after-market options
- » Automatically limits sash opening to less than 4 inches
- » Manual override for full operation and for emergency escape and rescue
- » Device automatically resets by closing the window
- » Meets the ASTM F2090-10 standard
- Potential alternative to minimum sill height requirement (consult local building codes)



CASEMENT WINDOWS









Standard Folding Nested Handle



Window Opening Control Device: Available with optional window opening control device.

A casement window perfectly complements the simplicity of modern design, while also providing maximum ventilation. This type of window is hinged on either side, so the sash opens outward, to the right or left, in a swinging motion.

Standard Hardware Finishes



Actual colors may vary from the samples displayed.

Optional Hardware Finishes





Brass





Brass



Oil-Rubbed Bronze



AWNING WINDOWS



An awning window is appropriate for many architectural styles, and it looks intriguing when grouped with other window types. It is hinged at the top and opens out from the bottom in an outward swing.

Standard Hardware Finishes



Actual colors may vary from the samples displayed.







Polished Brass



Antique Brass



Oil-Rubbed Bronze



DOUBLE-HUNG WINDOWS





Sashlock



Sash tilt in for easy cleaning.



Window Opening Control Device: Available with optional window opening control device in matching hardware finish.

These windows are best suited to traditional architectural styles. Double-hung windows feature an upper and lower sash that slide vertically past each other in a single frame. Both sash tilt in for convenient cleaning.

Standard Hardware Finishes



Actual colors may vary from the samples displayed.



Brushed Chrome



Polished Brass



Antique Brass



Oil-Rubbed Bronze



DOUBLE-HUNG REPLACEMENT WINDOWS



Sash Replacement Kit

Improve your home with our sash double-hung replacement windows. To replace old, single pane sash, choose our sash replacement kit with energy efficient insulated glass. There's no need to replace existing siding, mouldings or stucco—making installation especially easy.

Standard Hardware Finishes



Actual colors may vary from the samples displayed.





SLIDING WINDOWS



Each of our sliding windows feature clean lines for a streamlined look. Both sashes in this type of window slide horizontally.



Sashlock

Standard Hardware Finishes




Actual colors may vary from the samples displayed.







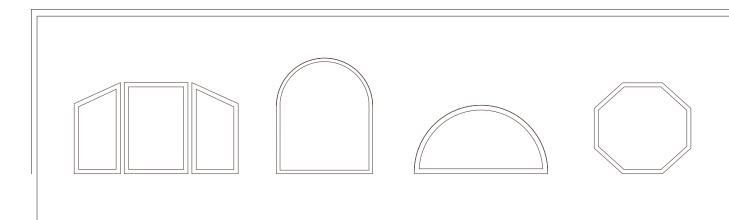
Oil-Rubbed Bronze



FIXED, RADIUS & GEOMETRIC WINDOWS



Fixed, radius and geometric windows allow you to showcase beautiful views and create intriguing window arrangements with other window types. A radius and geometric window has a fixed (inoperative) sash and is available in a variety of half-round and rectangular shapes and sizes. We also offer direct-set (non-operating) radius and geometric windows.





SWINGING PATIO DOORS





Add an element of drama to your home, on either a small or grand scale, with a swinging patio door. These doors are available with one, two or more panels that swing either out or in on side hinges.

Standard Hardware Finishes



Chrome

Polished Chrome



†Polished Brass



Antique Brass



Oil-Rubbed Bronze



†Satin Nickel



White



Powder-Coat Powder-Coat Black

Actual colors may vary from the samples displayed. tAvailable with optional PVD finish for increased resistance to wear and discoloration



PREMIUM SLIDING PATIO DOORS



We also offer sliding patio doors designed with narrow or wide stiles and rails. These patio doors are an affordable, space-saving option. They open by sliding along horizontal tracks at the head and sill. Multiple configurations, transoms and sidelights with matching sightlines are available.





Multiple Configurations Available





2-Panel Exterior View

3-Panel Interior View

4-Panel Exterior View

W-4500 CLAD-WOOD FOLDING PATIO DOORS

The W-4500 Clad-Wood Folding Patio Door coordinates seamlessly with Siteline EX windows and patio doors.

JELD-WEN W-4500 Clad Wood Folding Patio Doors give you the larger opening, natural light and seamless views you need for your remodeling project or new construction. Floor-supported technology makes the W-4500 a good solution for retrofit applications. The W-4500 offers many outstanding features, uncomplicated installation and affordability. So whether you're building new, or upgrading an existing opening, the JELD-WEN W-4500 Clad-Wood Folding Patio Door is a great choice.



Configurations

Available in 2-, 3-, or 4-Panel Configurations, the W-4500 has a number of combinations to suit your needs.









« Before



To see the complete W-4500 Clad-Wood Folding Patio Door Offering please request brochure #11-91370 at www.jeld-wen.com.



JELD-WEN® WOOD AND METAL-CLAD WOOD WINDOW AND PATIO DOOR LIMITED WARRANTY

OUR WARRANTY TO YOU...

JELD-WEN® Products¹ are designed to create lasting value for your home. This warranty is effective for all JELD-WEN Products manufactured on or after July 1, 2010 for use in the United States and Canada. Any previous warranties will continue to apply to products manufactured by JELD-WEN prior to this date. For additional information, including care and maintenance instructions, installation instructions and previous warranties, refer to www.jeld-wen.com or www.jeld-wen.ca.

What This Warranty COVERS

Twenty Year Warranty for Window & Patio Door Products

Except as set forth in the Special Coverages section below, we warrant that if your JELD-WEN Product exhibits a defect in material or workmanship within twenty (20) years from the date of manufacture, we will, at our option, repair, replace or refund the purchase price of the Product or component part. Skilled labor² (where deemed necessary by us) to repair or replace components is provided for two (2) years (unless specified otherwise below).

Special Coverages

Clad Finish*: Under normal atmospheric conditions, the clad finish on your metal clad window or patio door manufactured by us will be free from defects as follows:

- Kynar® finishes are warranted for twenty (20) years and will not peel, check, crack, or exhibit excessive chalk, fade or color change³.
- All other products that include polyester finishes are warranted for ten (10) years and will not peel, check, crack, or exhibit excessive chalk, fade or color change³.

*The term "clad finish" means the painted finish on metal cladding. Clad products installed within one mile of a salt-water source (for example an ocean or salt lake) or other corrosive environment require additional and specific maintenance requirements. Refer to our full care and maintenance instructions.

AuraLast® Protection: We warrant pine wood components of JELD-WEN Products for twenty (20) years against wood cellular structure failure (often referred to as "wood cellular breakdown") caused by decay and/or termites. Warranty coverage outside Canada, the contiguous 48 states and Alaska is contingent upon approval from the JELD-WEN Customer Care Department. Please contact us.

Factory Prefinish: We warrant the factory-applied prefinish on our Products against peeling, checking, or cracking for one (1) year from the date of manufacture. Should the factory prefinish be proven defective within this time period, we will at our option, replace or refinish the component or product, or offer a refinish credit up to \$50 per opening for windows or \$100 per opening for patio doors. Note: this coverage applies to factory-applied finish coat options only; standard factoryapplied primer is not a finish coat.

Custom Fiberglass Door Slabs: We warrant our fiberglass door slabs for as long as you own and occupy your residence.

Custom Fiberglass Door Factory Prefinish: We warrant the factory prefinish on our fiberglass doors for five (5) years. Should the factory prefinish be proven defective, we will at our option refinish the door or pay up to \$350.00 per opening to the current owner.

Electric Operators: We warrant electric operators provided by us for one (1) year (to include free replacement parts and skilled labor² necessary to replace the operator for one (1) year).

Blinds/Shades Between the Glass: We warrant the insulated glass unit (including the seal), the external control mechanism, and the operation of the shade/blind for ten (10) years.

ImpactGard® Glass: We warrant each ImpactGard glass unit for ten (10) years.

Special Glazings (including laminate glass units other than

ImpactGard): We warrant special glazings (including glass options not listed in our product literature e.g., leaded or decorative glass) for five (5) years.

Spontaneous Glass Breakage: We warrant sealed glass units installed in windows and patio doors (excluding laminated glass, and special glazings) for spontaneous breakage for one (1) year (to include free replacement glass and skilled labor² necessary to replace the glass for one (1) year. Spontaneous breakage occurs when the glass develops a crack without sign of impact.

Transferability

In the event you sell your residence/building, this warranty is transferable to subsequent owners. In the event you sell your residence/building or it becomes occupied by other than the original owner, the warranty is the lesser of ten (10) years from the date of manufacture or the period indicated under Special Coverages above.

How To Get Assistance

If you have a problem with your JELD-WEN product, contact the dealer/distributor or contractor from whom you purchased your product or contact us directly:

In the United States:

Mail: **JELD-WEN Customer Care**

Attn: Wood/Metal Clad Wood Warranty Claims

P.O. Box 1329, Klamath Falls, OR 97601 888-JWHelpU (888-594-3578)

Phone: Fax: 800-436-5954

Email: CustomerServiceAgents@jeld-wen.com

In Eastern Canada:

Mail: **JELD-WEN Service Department**

90, rue Industrielle

Saint-Appollinaire, Quebec, Canada GOS 2EO

800-463-1930 Phone: 888-998-1599 Fax:

In Western Canada:

Mail: **JELD-WEN Service Department**

550 Munroe Avenue

Winnipeg, Manitoba, Canada R2K 4H3 888-945-5627

Phone: 204-668-8230

Fax: 204-663-1072 Email: wpgservice@jeld-wen.com

We can respond quickly and efficiently if you provide the following: a) product identification (from the original order/invoice, spacer code, permanent label, or the window identification number found on corner of glass, or product identification from the tag on the top edge of the slab), b) how to contact you, c) the address where the product can be inspected, and d) a description of the apparent problem and the product (photographs are helpful).

What We Will Do

Upon receiving your notification, we will send out an acknowledgement, usually within three business days. We will investigate your claim and will begin to take appropriate action within 30 days after notification. If it is determined that the Product does not have a defect covered by the labor warranty, we may charge an inspection fee for any onsite inspection that is required or requested by you. Because manufacturing materials and techniques can change, replacement part(s) may not be an aesthetic match to the original. Replacement components/ products are warranted for the balance of the original product warranty or 90 days, whichever is longer. If we determine we are unable to provide replacement parts and repair is not practicable or cannot be made timely, then we will refund the unit/component purchase price.

If the claimed nonconformity is warp of a door slab, we may defer repairing or replacing the door slab for a period up to 12 months from the date of claim. It is not uncommon for a temporary warp condition to occur as the door slab adjusts to local humidity and temperature conditions. This deferral will not be counted against the warranty period.

What This Warranty Does NOT Cover

JELD-WEN is not liable for:

- Normal wear and tear, including normal wear and tear of weatherstrip; natural weathering of surfaces. Variance in color or texture of natural wood parts, and natural tarnishing of copper cladding are not considered defects.
- Normal wear and tear to hardware and naturally occurring changes to hardware finishes (e.g., corrosion or tarnishing).
- Damage caused by chemicals (e.g. brick wash) or a harsh environment (e.g. salt spray or airborne pollutants) unless otherwise stated above.
- Product failure due to misuse or abuse; damage caused by failure to properly finish and provide maintenance, by alteration or modification to the window (e.g. customer applied tints or films, paint finishes, security systems), or as a result of any cause beyond the control of JELD-WEN (e.g. fire, flood, earthquake, other acts of nature, and acts of third parties outside of our control).
- Failure to provide an adequate overhang for fiberglass doors; damage caused by extreme temperature buildup where storm doors are present. For general guidelines, see our "Appropriate Protection for Exterior Doors" in our product literature or at www.jeld-wen.com/resources; for specific information pertaining to your structure, consult your contractor or other building professional.
- Slight expansion or contraction due to varying environmental conditions; slab movement (shrinkage or swelling) of 1/4" or less due to temperature and humidity, consult the Homeowner's Manual on how to work with this natural movement.
- Glass breakage (except spontaneous breakage as covered above).
- Slight imperfections or wavy distortions in the glass that don't impair structural integrity. Note: wavy distortions in the glass (e.g. related to laminate interlayer or heat strengthening of glass) are not considered a defect. Slight color variations in glass are not considered a defect.
- Improper installation not in conformance with JELD-WEN installation instructions (note: please see www.jeld-wen.com/resources for current installation instructions); operational problems and problems related to water and/or air infiltration/leaking as a result of improper installation or flaws in building design or construction.
- Damage or poor product performance resulting from installation into a condition that exceeds product design standards and/or certified performance specifications and/or is not in compliance with building codes.
- Damage caused by extreme artificial temperature buildup or exposure (e.g., where storm doors/windows are present).
- Product or component performance decline due to aging, inert gas dissipation, natural processes or failure to provide proper maintenance. Note: Other than inert gas loss due to seal failure, the migration of an inert gas, such as argon, is a natural process that occurs over time and is not a defect.
- Screen damage due to normal wear and tear, misuse, abuse, or insect or animal activity.
- Hardware or inserts that are not provided by us, such as locksets, door handles, strikes, etc.
- Condensation or damage as a result of condensation (Note: unless due to insulating glass failure, most condensation problems are related to excessive humidity levels in a structure; contact a heating/air conditioning specialist for help).

- Labor and materials for repainting or refinishing activities, or the removal or disposal of defective product(s); labor exceeding the time periods specified above.
- Wood cellular structure failure for wood components other than of pine species and any components (including pine) that come in direct contact with soil. Note: superficial mold/mildew does not indicate wood cellular structure failure.
- Incidental or consequential damage. Some states/provinces
 do not allow the exclusion or limitation of incidental or
 consequential damages, so this may not apply to you.No
 distributor, dealer or representative of JELD-WEN has the
 authority to change, modify or expand this warranty. The
 original purchaser of this Product acknowledges that they have
 read this warranty, understand it and are bound by its terms
 and agrees to provide this warranty to the original owner of
 the structure into which the Product is installed.


Important Legal Information

This Limited Warranty document sets forth our maximum liability for our products. We shall not be liable for special, indirect, consequential, or incidental damages. Your sole and exclusive remedy with respect to any and all losses or damages resulting from any cause whatsoever shall be as specified above. We make no other warranty or guarantee, either express or implied, including implied warranties of merchantability and fitness for a particular purpose to the original purchaser or to any subsequent user of the product, except as expressly contained herein. In the event state or provincial law precludes exclusion or limitation of implied warranties, the duration of any such warranties shall be no longer than, and the time and manner of presenting any claim thereon shall be the same as, that provided in the express warranty stated herein. This Limited Warranty document gives you specific legal rights, and you may have other rights that vary from state/province to state/province.

- ¹ "JELD-WEN Products" shall refer to wood and metal clad wood window and patio/garden/terrace door products (including products supplied with fiberglass slabs) manufactured in the United States and/or Canada and marketed under the JELD-WEN brand name for use in the United States and Canada. See our separate Export Warranty for applicable coverage on products used outside the United States and Canada.
- ² "Skilled labor" refers to tasks where specialized technical knowledge, experience, methods or tools are required to properly identify, diagnose and/or correct product-related problems.
- ³ "Chalking" of the clad finish is not a defect unless it exceeds a numerical rating of eight (8) when measured in accordance with the standard procedures specified in ASTM D4214. Fading or changing in color of the "clad finish" is not a defect unless it exceeds five (5) E units, calculated in accordance with ASTM D2244, paragraph 6.2. Color change shall be measured on an exposed "clad finish" that has been cleaned of surface soils and chalk, and the corresponding values measured on the original or unexposed "clad finish." Fading or color changes may not be uniform if the surfaces are not equally exposed to the sun and elements. If the above ASTM standards change, the standard in effect at the time of purchase applies. As an option to replacement, we may choose to refinish the product.

© 2010, JELD-WEN, inc. | JELD-WEN, ImpactGard and AuraLast are registered trademarks of JELD-WEN, inc., OREGON, USA. All other trademarks are the property of their respective owners.

ABOUT JELD-WEN



JELD-WEN is one of the world's leading manufacturers of windows and doors. JELD-WEN has approximately 20,000 employees across more than 100 locations in the Americas, Europe, Asia and Australia. The company's extensive product offering encompasses windows, exterior doors, interior doors and related building products that are sold globally through multiple distribution channels, including retail home centers, wholesale distributors and building products dealers. JELD-WEN has been an ENERGY STAR® Partner since 1998. For more information on JELD-WEN, visit www.jeld-wen.com.



The JELD-WEN website is your ultimate resource for learning about our reliable windows and doors. It has all the product information and design advice you need. Visit us at **jeld-wen.com** today.









INSERT FSC LOGO HERE