Improved Dynamic state estimation of noise by Bayesian base optimization of Kalman filter in PMU

Sohail Khurshid Khan¹, Navnidhi Sharma² ^{1, 2} Electrical department Kurukshetra university Emax group of institutions, Kalpi, Ambala, INDIA

Abstract- The procedure of PMU-based checking improves the nature of the brilliant framework. At the same time, the usage of PMU expands the elements of clamor change which further swells the vulnerability in commotion based dispersion. This paper shows a technique to decrease the measure of vulnerability in clamor by utilizing a direct quadratic estimation strategy (LQE), typically known as Kalman channel alongside Taylor extension arrangement however this procedure is tedious and is defenseless against countless mistakes at the hour of testing. The primary explanation for this methodology is the high multifaceted nature of the framework which makes it extremely difficult to infer the procedure. The proposed examinations receive a procedure to chip away at covariance prior based estimation utilizing Bayesian strategy together with the estimation of dynamic polynomial earlier by utilizing Particle Swarm Optimization (PSO). The exploratory assessment analyzes the results got from the essential Kalman channel, PSO upgraded Kalman channel out and Kalman channel Covariance Bayesian strategy. At last, the impacts got from the investigation features reality that the PSO enhanced Kalman get out to be more powerful than the Kalman channel out with Covariance Bayesian methodology

Keywords: PSO, PMU, taylor series

I. INTRODUCTION

The basic idea that lies behind smart grid technology has reached an effective centre stage: an advanced evolution of technologies that helps in making the system availability smarter, more effective and efficient possible power grid system. The objectives of such technologies, mainly aims to locate critical challenges faced by electric grid systems on current basis, which branch largely from its process of infrastructural aging and uses the case model that is generally involved over several years. In the past decade performance of power grid, the field of instrumentation over the grid quickly reaches to a life cycle limit, which negatively affects the global system-based efficiency and grid reliability.

With the use of such case models created to support the requirements of heavy light bulbs and machinery alone, the conventional grid-based devices are not at all prepared to meet the modern trends of energy demands, increases in energy distributed sources or transforming the standards and requirements of grid. Finally, as a result, there is no support for such trendy modern upgrades and advancements like electric vehicles or fluorescent lights, computers, etc. This is because the operation of grid is generally based on closed hardware, is vendor-defined and the software platforms makes it effectively challenging to adapt as grid standards and requirements.

Thus, a re-evaluation of current grid architectures is required where basic automation devices are brought to a higher level of intelligence to enable distributed data acquisition and decentralized decision-making. A new generation of intelligent electronic devices (IEDs) is rapidly being deployed throughout the power system. These devices are equipped with advanced technologies that make two-way digital communication possible where each device on the network is equipped with sensing capabilities to gather important data for wide situational awareness of the grid. Utilizing computer-based remote control and automation, these devices can be efficiently controlled and adjusted at the node level as changes and disturbances on the grid occur. Additionally, these IEDs not only communicate with SCADA systems, but among each other, enabling distributed intelligence to be applied to achieve faster self-healing methodologies and fault location/identification.

At the heart of these advanced devices for the smart grid lies the powerful technology of the FPGA. Once seen as a technology only available to engineers with a deep understanding of digital hardware design, the dramatic advancements in the capabilities and levels of integration of this technology are changing the rules of IED development for smart grid applications [11] [12] [29].

At the highest level, FPGAs are reprogrammable silicon chips that offer the same flexibility of software running on a processor-based system. However, due to their truly parallel nature, FPGAs are not limited by the number of processor cores available. Additionally, they do not use operating systems and minimize reliability concerns with true parallel execution and deterministic hardware dedicated to every task. Each independent processing task is assigned to a dedicated section of the chip and can function autonomously without any influence from other logic blocks. As a result, the performance of one part of the application is unaffected when additional processing is added.

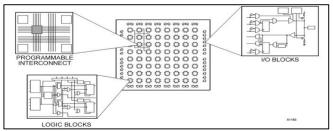


Figure.1.6 FPGA circuit [91]

FPGAs exceed the computing power of computer processors and digital signal processors (DSPs) by breaking the paradigm of sequential execution and accomplishing more per clock cycle. With the ability to control inputs and outputs (I/O) at the hardware level, FPGAs provide faster response times and specialized functionality to closely match application requirements.

Furthermore, FPGA technology powers the embedded instrumentation and control systems for the latest generation of IEDs on the smart grid, yielding additional flexibility and reliability, which enables convergence of multiple functional devices into a single unit, lowering the cost of smart grid systems as a whole. As FPGAs are incorporated into virtual instrumentation platforms, this represents a fundamental shift from traditional hardware-centric instrumentation systems to software-centric systems that explore computing power, productivity, display, and connectivity capabilities of popular desktop computers and workstations. Virtual instrumentation platforms that utilize FPGA technology, such as National Instruments Compact RIO hardware, are able to incorporate future modifications to keep pace with power grid requirements that are continuously changing [27] [91]. Thus, as IEDs for the smart grid mature, functional enhancements can be made through the use of open software and modular hardware without the need to modify the board layout or replace the entire device.

4. Two-way communication technologies

Using the technologies of smart grid that helps in improving the communications between power providers and their customers that represents a significant key to have electricity-based distribution systems running more reliably and efficiently. There has always been a rising trend within the industry of utility that is focussed or centred on improving the basic knowledge of the companies for gaining an improved grid infrastructure along with their rising billing efforts. The number of consumers that seek the service of energy is increasing day by day, but the infrastructures supporting both the transmission and distribution of such power are not quickly expanding. However, most of the utilities highlights improving

ISSN: 2393-9028 (PRINT) | ISSN: 2348-2281 (ONLINE)

communication and control along the grid technology, they can distribute their power more efficiently, and in doing such practices, the demands of the customer are fulfilled.

1. Advanced Metering Infrastructure or AMI usage: Most of the companies have eventually started the using the capabilities of AMI and smart meters in order to build the knowledge over the smart grid technology. The Smart meters contain large number of capabilities that provide help both to the service provider and the customer. For example, they can easily send and receive the signals on the basis of consumed onsite power, such as the office or home, and it may communicate the power back to the place of utility. Such type of communications can assure reliable form of electricity [30] [40]. The energy service provider can also use the above information to have better knowledge and understanding of electrical loads flowing through their provided infrastructures. In performing this, they can more impressively and accurately account for large number of times when the demand is high, and may even mitigate the power blackout possibility.

2. CIS software and advanced billing: The process of billing and satisfaction of the customer could easily attract the market scenario. Such type of systems can smoothly allow the utilities to design more models of dynamic pricing for their users, which in reward help in power conservation at certain times of the peak demand.

Specifically, the consumers are charged in a format on the basis of static meter-to-cash format, however, such type of systems could allow the billing operation to become more focused towards the users on the basis of Navigant Research Report Study. Such a technology could help a much better integration of new resources of power that enters the grid, involving renewable energy and natural gas. As a result, CIS software and billing services are generally expected to rise from \$2.5 billion (2013) to \$5.5 billion (2020), in accordance to the figures from an institutional firm. The improvements in technology of smart grid enters the network country's electricity of the network with power service and greater frequency could become more reliable for both the consumers and providers.

3. Energy storage and Power electronics: This include High Voltage DC i.e. HVDC, Flexible AC Transmission Systems i.e. FACTS in order to enable long integration of renewable energy sources and distance transport along with other devices of FACTS like Unified Power Flow Controllers (UPFC) and series capacitors. Since the electricity was first invented some hundred years ago, it has been people's necessity for living. According to economical business constrain of electrical energy, the electricity must be utilized immediately after generation. However, with smart concept of grid technology,

the distributed form of generation becomes more encouraging, while the material for energy storage has been considered as more feasible. Presently, the distributed ESS i.e. Energy Storage Systems have become very impressive. Table.1.1 represents a service of energy storage system for an electrical power grid in all the levels of power system i.e. generation, transmission, distribution and the end users. Generally, there are three parameters required to take account in the designing process of ESS. Such type of size range occurs from kW to MW, target duration of discharge i.e. from seconds to hours and the operation cycles i.e. cycles/year. The ESS application can be divided into two of the major requirements for a large capacity of duration and sufficient rating of power (higher kWh), whereas the application of power needs high capacity of power capacity with short duration of discharge i.e. higher kW. From the Table.1.1 given below, some of them are usually considered as the ancillary type of services. Based on the study of U.S Federal Energy Regulatory Commission (FERC) ancillary/alternative services are "those type of services are generally required to support the electric power transmission from the seller (provider) to the purchaser (customer) provided the accountability of transmitting utilities and control areas within that area of control in order to maintain the fair operating conditions and interconnected transmission system reliability." Fig.1.7 represents a block diagram covering the significant components of PEBES i.e. power electronics-based energy storage. The circuits of Power electronics play a significant role in regulation of raw energy from distinct devices of energy storage and grid interfacing operation. Very fast response and high efficiency of power circuits of electronics makes it very impressive and attractive in an environment of smart grid.

Table.1.1 Energy Storage	System Services
--------------------------	-----------------

	Energy Application	Power Application		
Generation & Transmission	 Energy Time- Shift Process of Transmission Congestion Relief Deferral for Transmission Upgrade Electric Supply Capacity 	 Damping Power Oscillation Voltage Support Supplementary Reserve Black Start 		
Distribution End Users	 Reliability of power Intermittent type of Mitigation Distribution Upgrade Deferral Interruption Backup Energy Time- Shift 	 Quality of Power Voltage Support Power Quality Management of Demand Charge 		

ISSN: 2393-9028 (PRINT) | ISSN: 2348-2281 (ONLINE)

The devices of energy storage, for instance, are flywheel, mechanical generators, battery, fuel cell, generally driven by the prime mover, etc.

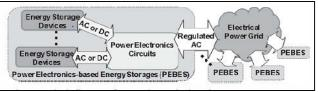


Figure.1.7 Power electronics-based energy systems. [22]

Communications

Within the environment of Smart Grid, real-time and reliable information is a complex aspect to assure a reliable power delivery from the unit of generation to the unit of end user. Henceforth, intelligent control and monitoring, enabled by communication technologies and modern information, represents a critical need or requirement to assure efficient and effective management and operation of the system [10] [20] Assuming that the utility contains an extensive backhaulnetwork in that place, so there is an additional need for Advanced Metering Infrastructure communications will further involve facilities of online communication provision among the network based on utility backhaul and the smart meters. Usually two communicational structures are needed to get the informational flows within a system of Smart-Energy Grid:

- From electrical appliances and sensors and to the smart energy meters; and
- Between the data centre utility and the smart meters.

Many of the distinct type of networking technologies and communications, using two basic mediums of communication i.e. wired and the wireless are usually available for the support of distinct applications of the Smart Grid. These involve conventional phone lines of twisted-copper (ADSL and DSL), WiMAX, microwave, fibre optic cable (OPGW etc.), power line carrier, cable lines, cellular (GPRS and GSM) satellite, and the service of broadband over line power along with the shortrange technology in-homes like ZigBee and WiFi. The applications of Smart Grid like Home Area Networks (HAN), Wide Area Situational Awareness (WASA), enhanced version of SCADA systems, distributed form of generation control and monitoring, pricing systems and demand response, and the systems of charging for the (PEVs) plug-in electric vehicle systems that can supported by the mentioned abovetechnologies of tele-communications. From the statements it is confirmed that, regardless of networking technologies employed, the wireless communications plays a significant part in the Smart Energy Grid communicational deployment and it will further needs an additional important spectrum of radiobased frequency [31]. Hence, for accommodation of spectrum

needs for the environment of Energy based Smart Grid, it will definitely be cautious for system utility to involve system regulator for exploring certain possible forms of substitutes; this may involve an additional process of spectrum leasing, or it may even form the option for the purpose of inspection in order to perform spectrum sharing process with other type of users. Moreover, prior to such compromises occurring in the system, it will be prudent for the utilities of the system to conduct several surveys, in partnership with effective service provider of telecommunication, to perfectly observe the spectrum retirements process and also it obtains an impressive insight in regard to specific uses, for example e.g. fixed and/or mobile access.

Table.1.2 Technologies of Smart Grid Communication

Technolo gies	Rate of Data	Spectr um	Covera ge	Applicati ons	Limitatio ns
GSM	Up to	900-	1-10	Demand-	Low Rate
	14.4	1800	km	based	of Data
	Kb/s	Mhz		Response,	
				AMI, HAN	
GPRS	Up to	900-	1-10	Demand	Low Data
GEKS	170	1800	km	Response,	Rate
	Kb/s	Mhz	KIII	HAN,	Kate
	110/ 5	WIIIZ		AMI	
3 G	384Kb	1.92-	1-10	Demand	Expensiv
	/s-2	1.98	km	Response,	e
	Mb/s	Ghz		HAN,	Spectrum
		2.11-		AMI	
		2.17			
		Ghz			
WiMax	Up to	2.5	10-50	Demand	Not
	75	Ghz,	km	Response,	Widespre
	Mb/s	3.5	(LOS)	HAN,	ad
		Ghz,	1-5 km	AMI	
		5.8 Ghz	(NLOS		
PLC	2-3	1-30	1-3 km	Fraud	Harsh
	Mb/s	Mhz		Detection,	Noisy
				AMI	Environm
					ent
Zig Bee	250	2.4 Ghz	30-50	HAN,	Low Data
	Kb/s	868-	m	AMI	Range,
		915			Limited
		Mhz			Range

1.3 Wide Area Monitoring

In the present typical scenario, the concept of wide area monitoring systems popularly known as WAMS, the measurements in a synchronized manner are generally gained from phasor measurement units and each and every form of data is usually sent through the network communication, concentrated and received at a control and decision supporting system known as PDC i.e. phasor data concentrators that helps in determining accurate corrective, protective, and preventive measures. The decisions that helps in determining the system

ISSN: 2393-9028 (PRINT) | ISSN: 2348-2281 (ONLINE)

support will help the operators at the controlling centers in order to take intelligent and smart controlling actions of the operator. Such active actions are further converted into the signal-based feedback sent through the network of communication in order to exploit the protection and controllability of the power resources in a planned framework of power system. PDC and PMU are thus considered as the backbones WAMS architecture. PMU represents a logical or function device providing angle and magnitude-based synchro phasor, frequency of the system and changed rate of frequencybased measurements on the basis of collected data the data collected from more than one primary sensor such as potential (PTs) and current (CTs) transformers. PMUs may provide an optional information like evaluated reactive (MVAr) and real (MW) powers, Boolean status words, and sampled measurements [1] [13] [33]. PDC, a logical or function device, generally operate as a communicational node in network where data of the synchro-phasor from a finite number of PDC and/or PMUs s is gathered, aggregated, aligned by time, and usually sent out as an individual type of stream to the high applications of PDC level and/or PDC level. The concept of PDC has to implement real-time control applications and wide-area protection on optional basis [3] [6].

With rising number of installed phase measurement units in the wide area systems requires an active and effective architectural data management and collection grew necessarily significant for an efficient (active) and effective employment of PMUs provided data.

Definition and Classification WAMS Architecture

The architecture of WAMS is generally classified as Distributed, Centralized, and Decentralized architecture [5]. The factors distinguishing among such type of dataflow or information between data acquisition location, the decision selective location and the place where the action are based on certain decisions performed. The section below deeply describes distinct types of wide area monitoring systems i.e. WAMS architecture

A. Centralized Architecture of WAMS: In an architecture of WAMS (centralized), the data analysis PMU-based data acquisition, and performance of therapeutic activity is generally performed at the central type of location. Figure 1.8 encloses the architecture of WAMS (centralized). The phase monitoring units (PMUs) from certain operating substations forwards the phasor data to the PDSC Central part where concentration of data and the time alignment of all the received PMUs activity of the data takes place. The data concentrated is generally used for the process of visualization and analytics. The corrective actions derived from such type of analysis is forwarded to the primary devices.

II. RELATED WORK

B.K. Saha Roy, et al [19] presented an optimal placement three stage method of PMU placement using the information based on network connectivity. This method primarily considers the placement of PMU in each and every network bus system. Both the algorithm based Stage I and II iteratively helps to determine (i) less significant locations of the bus from where the PMUs were removed and (ii) strategically significant locations of the bus, where PMUs were mainly retained. In Stage III, it further helps in minimizing the PMU number using the operation of pruning. After Stage III, the set of obtained PMUs represents an optimized set of PMU based locations for the observability of the network. The method proposed was further enhanced and extended for assurance of complete set of observability under individual cases of PMU outage.

Sadegh Azizi, et al [20] presented a novel method of EILPM i.e. equivalent integer linear programming method for the placement of PMU based on exhaustive search method. The implemented form of state estimation on the basis of such a placement was completely of linear form. Therefore, it eliminates the drawbacks of traditional SCADA state estimation. In addition, the constraints for preservation of observability following an individual line outages or PMU can easily be implemented under the framework of EILPM.

A. Ahmadi, et al [21] presented a BPSO i.e. binary particle swarm optimization based approach for optimal placement of PMUs with the help of using a mixed set of measurement. The problem of optimal placement of PMU was formed for minimizing the number of phasor measurement unit installation subjected to full observability of the network and further to maximize the redundancy measurement at the buses of power system. The proposed method efficiency was verified by the results of simulation of IEEE 118 bus, 57-bus, 30-bus, 14-bus, systems. For the process of verifying the proposed method, the results were compared with of the reported new methods that provide a novel solution for obtaining the redundancy of measurement system with least number of PMUs.

N. M. Manousakis, et al [22] provided a broad literature based review on the problem of OPP along with its possible methodological solutions. In this field, a large number of material has been published, so the most ideal and classical papers were reviewed. The techniques proposed can be divided into three of the major categories: heuristic, metaheuristic, and conventional. The reviewing literature further presented will be useful for the analysts for discovery purpose as well as for applying new approaches for solving the issues related to optimal phasor.

William Yuill., et al [23] outlined the benefits of integration of Phasor Measurement Unit (PMU) in respect of energy-based power network. It mainly reviewed the past optimal techniques

ISSN: 2393-9028 (PRINT) | ISSN: 2348-2281 (ONLINE)

of placement covering deterministic and metaheuristic algorithms. Three of the best working algorithms were selected in respect of minimum desired number of phasor measurements units for achieving full observability of the system. It further concludes that the process of Integer Linear Programming is considered as the most usable mathematical form for designing the network of power system.

M. Hurtgen, et al [24] proposed to minimize the PMU-based size configuration while allowing full observability of the network. The method initially proposed suggested a PMU distribution that makes the network to be observable. The ILS i.e. iterated local search is metaheuristic was then used for minimizing the PMU size configuration required to observe the network of system. The algorithm was tested on IEEE testing networks with 118, 57, and 14, nodes and it further compared to obtained results in earlier publications.

Saikat Chakrabarti, et al [25] presented a method for using the synchronized kind of measurements for the process of complete power system observability. The PMU placement that utilizes the measurements of time-synchronized measurements of current and voltage phasors, was studied in this framework. An approach named integer quadratic programming was mainly used for minimizing the needed PMUs in total number, and to further maximize the redundancy-based measurement at the buses of power system.

P.S. SreenivasaReddy, et al [26] aimed to provide an extensive survey on optimized placement of phasor measurement unit (PMU) for the rising development of power system. The process includes the use of distinct type of algorithms for optimum placement of PMU and it deeply explained the methods adopted for the proposed work.

B. Mohammadi-Ivatloo, et al [27] presented an algorithm based on optimized PMU-based placement for the achieving the observability of power system and it also increased the performance of secondary voltage control scheme. The optimal placement problem (OPP) is formulated such that to minimize the number of PMU installations subject to full network observability and monitoring pilot buses of the system to improve secondary voltage control performance. The BB i.e. branch and bound method of optimization was adopted for solving the problem of OPP that was suitable for the problems with Boolean and integers variables.

Chunhua Peng, et al [28] was optimized as the placement of PMU for full power network observation and the minimized number of PMUs. It usually provides a speedy and a general method of analysing the topology of power network observation on the basis of properties of phase measurement unit and structural information based on the topology of the

A UNIT OF I2OR

power network, and resolution of the object function by improved version of binary PSO algorithm that was further combined with a mechanism on the basis of information based on immune system information.

Madhavi Kavaiya, et al [29] presented a methodology based on integer based linear programming for optimal PMU placement in a known network for achieving the full network observability. Firstly, a complete conventional observability of the given network was mainly designed and then the bus constraints based on zero were added in previously designed formulation. The results obtained from modified and conventional formulation were compared further. However, minimized problem of PMU placement may contain multiple network solutions, so in order to decide the best solution, two of the indices were proposed, SORI and BOI, where SORI is System Observability Redundancy Index and BOI is Bus Observability Index. Results over IEEE 14, 9 bus were presented.

M. Hajian, et al [30] proposed a new methodology for the optimized placement of phasor measurement units (PMUs). A modified form of discrete particle swarm algorithm binary version was mainly used as a tool for optimization in order to find the minimum number of desired PMUs for achieving the overall observability of the system. By development of a newly designed rule that was based on the analysis process of zero-injection buses, an improved assessment of observability was implemented on the basis of topological analysis. The simulation analysis was done over various IEEE based testing systems, indicating that the methodology proposed can compete successfully with the already existing methods.

T. L. Baldwin, et al [31] concerned the extension spanning tree' concept in respect of measurement of spanning subgraph with a pseudo or an actual type of measurement mainly assigned to each of the tree branches. For acceleration of the adopted procedure, an initial placement of PMU was provided that builds a subgraph on the basis of spanning measurement in accordance to a method of depth-first search. From the results based on simulation on various testing systems, it was usually appeared that only one fourth to one third of system was needed to get provided with the percentage of PM for making the system to be observable.

2.3 Inferences Drawn Out of the Literature Review

The study and analysis based on the literature survey have been done and there are some of the methodologies and inferences are drawn out of the literature review part. Some of the findings from the literature surveys are discussed below.

ISSN: 2393-9028 (PRINT) | ISSN: 2348-2281 (ONLINE)

1. Helder RO Rocha, et al, Journal of Electrical Power & Energy Systems, (2019): Presented a new approach for designing the WAMS i.e. Wide Area Measurement Systems. Here, a simple optimized placement of PMU algorithm on the basis of metaheuristic form of Variable Neighbourhood Search was mainly approved that has been never used on prior basis in relation to the problems of PMU placement

2. Zeina Al Rammal, et al, Conference on Renewable Energies for Developing Countries (REDEC), (2018): Discussed the optimal phasor measurement placement (OPP) for reverse-based detection of power flow. A comprehensive review of literature and a comparison among a large range of already existing algorithms of optimization was done for the purpose of research work analysis.

Inference: Based on the analysis of literature, all the methods of PMU placement mainly satisfy the adopted criterion. But, the speed based on convergence differs from the speed of general algorithm as an algorithm usually converges faster to optimized solution than the other while requiring more time of processing time on overall basis. Thus, in the literature section, the convergence speed and simplicity of algorithms gets subtracted from their research description.

3. Xingzheng Zhu, et al, Transactions on Smart Grid, IEEE, (**2018):** Proposed the problem based on OLLP i.e. optimal PMU-communication link placement that investigated the placement of communication links (CLs) and PMUs for full power system observability.

Inference: On comparing various cases in terms of analysis based on with and without communicational links (CLs), the experts have mainly found the presence of already existing forms of CLs that may result in the PMUs relocation and distinct paths of transmission for PMU-based data. Finally, the experts have found a very small change on CLs or PMUs prices which influences the optimal results in a significant way that proves the optimal PMU-communication link placement (OPLP) importance in terms of saving cost.

4. V.Vijaya Rama Raju, et al, PECI) (PECI), (2016): Proposed a methodology on OPP i.e. optimal PMU placement problem. It was articulated as a BILP (binary integer linear programming) using BAA (Balas additive algorithm). The installation of PMU will be further decided using binary decision-based variables i.e. 0, 1 for full observability of network while minimizing the number of installations of PMU.

Inference: The problem of PMU placement that was usually considered as a problem of a zero- one problem of linear

programming (LP) was ended with distinct multiple solutions, not with a specific kind of solution.

5. Jyoti Paudel, et al, Power and Energy Engineering, (2015): Presented a methodology to find the strategic type of locations for additional installation of Phasor Measurement Units (PMUs) while seeing the existing PMU based measurement system resiliency.

Inference: To strictly analyse the critical form of PMUs, the experts have considered only a single PMU-based set per system.

6. M. Hurtgen, et al, Journal of electrical power & energy systems, (2010): Proposed to minimize the PMU-based size configuration while allowing full observability of the network. The method initially proposed suggested a PMU distribution that makes the network to be observable.

Inference: The use of PMUs can highly improve the process of state estimation. However, for this estimation, the number of PMUs must be placed in an appropriate form in the topology of the network. So, the problem of placing the PMUs optimally for full system-based observability has been considered.

III. THE PROPOSED METHOD

3.1 Proposed Methodology

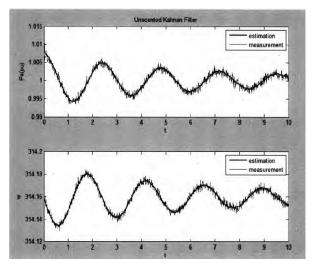
The utilities of electric energy are becoming more anxious about the voltage distortion and harmonics of power system. This rising concern occurs due to rise in power electronic devices application occurring in all the operation like inverters and rectifiers that are used in motor drives. This process results in increased injection in power system harmonics occurring in the system. Repeatedly, due to increasing application of system-based series and shunt and capacitors, the static var controllers (SVCs) are located at strategic locations for the correction of power factor. For the conditions of resonant type, there are wide chances of rising potential that magnifies the already existing levels of harmonic. The components of power system regularly inject harmonics that is of time varying nature giving rise to harmonic currents and voltages (non-stationary) in case of distribution system. All the functions on the basis of real time are of non-linear nature and systems can be presented as discrete time-based system to a large accuracy extent with the use of tiny steps of time. Currently, the main issue is to provide state estimation of discrete-time controlling process and such type of processes is usually conveyed using stochastic linear equation. This kind of estimation can be accurately and easily done with the help of Kalman Filter (KF). In general, if the measurement and processing systems are of non-linear nature then the EKF and UKF are implemented. A Kalman Filter, which linearizes the present form of covariance and

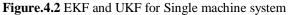
ISSN: 2393-9028 (PRINT) | ISSN: 2348-2281 (ONLINE)

mean using any form of linearized function, is known to be extended KF (EKF). In this part the measurement functions and the partial form of derivatives are used in order to evaluate estimates in presence of non-linearized functions.

The performance of algorithms, both the EKF as well as the UKF in general depends over the measurement of data quality. For instance, the nature and the content of noise in both availability and measurement-based data likewise irregularity in measurement and the rate of updating the measurement data. Nishiya et.al. (1982) studied and presented [80] an algorithm based on KF for estimation of dynamic state in order to estimate bus angles and voltages that usually cares bad data anomalies, change in topology of the network as well as the variation of sudden form in various states of the network. Estimation on the basis of real time using the method of robust extended Kalman Filter (REKF), which performs better than the EKF, is generally proposed for power system-based estimation of harmonic states [61]. With less amount of measurements number than the EKF, the robust EKF (REKF) has better capability of estimation under the condition of bad data with the use of IEEE 14 bus system [60]. In case of system-based on WSCC 3- generator 9bus test and single machine infinite Bus (SMIB), the analysis of EKF on the basis of estimator under the operating condition of three-phase to ground fault and sudden change of load is generally analyzed with peculiar conditions of measurement. The use of improved version of EKF with Euler method based on second order and the usage of extended Kalman Filter with prediction of multi-step is usually offered. The performancebased analysis in case of parametric error, composite error, and topological error has been established with update measurement of 0.04 s interval along with the use of 16machine 68-bus system as referenced in [20]. Furthermore, [20] indicates a possible way of analyzing the EKF performance in case of non-availability of the measurement data. Kamwa and Ghahremani have proposed an algorithm EKF with unknown inputs (EKF-UI) in order to estimate the unknown type of inputs and the dynamic states for system based on SMIB [41]. For distinct type of measurement, UKF is presented which performs well as compared to EKF and WLS (Weighted Least Squares), for three of the distinct test standard of the system.

INTERNATIONAL JOURNAL OF RESEARCH IN ELECTRONICS AND COMPUTER ENGINEERING





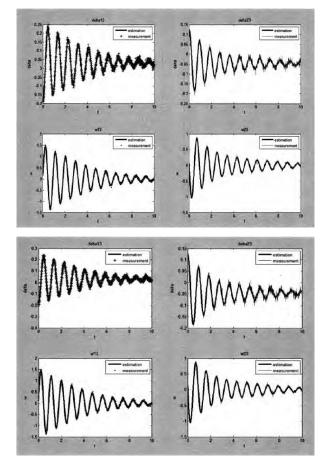


Figure.4.3 EKF and UKF for Multi machine system

and transient operating conditions. For the case of SMIB and WSCC (Western System Coordinating Council) system, UKF is proven to perform better estimation process than the

ISSN: 2393-9028 (PRINT) | ISSN: 2348-2281 (ONLINE)

estimator EKF for data measurement having distinct noisebased content with update intervals of measured data. Anil Pahwa et al (2012) presented [38] the EKF performance that is considered in terms of error with missed form of measurements represented as communication-based packet drops.

IV. RESULT ANALYSIS 4.1 Result Analysis

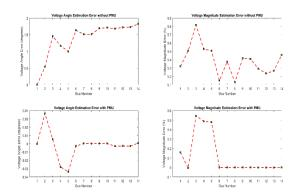


Figure 7: Proposed Approach Voltage profile

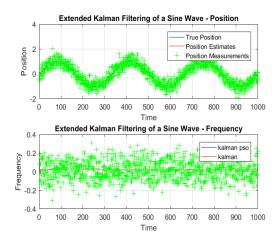


Figure 8: Comparison between Kalman and Kalman PSO ON Noise Reduction

INTERNATIONAL JOURNAL OF RESEARCH IN ELECTRONICS AND COMPUTER ENGINEERING

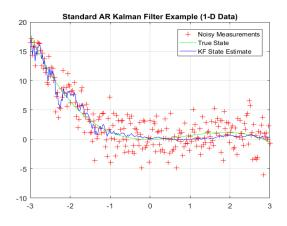


Figure 9: Comparison between Kalman noise reduction Prediction

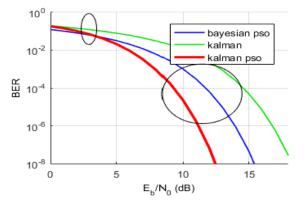


Figure 13: Comparison between BER and Number of PMUs in Different Approaches

Figure 13 analyse the noise reduction with Kalman and Kalman PSO. In graph green color is noise and red line Kalman filter value and blue line Kalman with PSO but Kalman with PSO improve the accuracy of noise.

IV CONCLUSION

The phasor measurement method plays an important role in Phasor Measurement Unit (PMU) assumes a noteworthy job in savvy framework innovation, where it adds to quantify the synchro phasors in this way making it significant to powerfully screen various kinds of transient procedures happening in a framework. Essentially, contrasts the mainstream Kalman channel procedure and a novel technique for Kalman channel Covariance Bayesian learning. A Taylor extension of Kalman channel was utilized which decreases the non-linearity by utilizing molecule swarm advancement method and the measurements based covariance which has improved the mean square mistake and the commotion of the framework. Be that as it may, in this paper proposed work is done on PMU-

ISSN: 2393-9028 (PRINT) | ISSN: 2348-2281 (ONLINE)

parameter estimation by utilizing an all-encompassing variant of Kalman channel alongside the streamlining strategies. The proposed calculation of Kalman channel utilized in the process helps in anticipating the conditions of commotion and covariance. Further, the improvement of the produced yield is finished utilizing a smart PSO system. The principle rationale behind the goal is to lessen the non-linearity and to stick point the idle highlights that decrease the non-linearity of the framework

V REFERENCES

- [1] Cruz, Marco ARS, Helder RO Rocha, Marcia HM Paiva, Marcelo EV Segatto, Eglantine Camby, and Gilles Caporossi, "An algorithm for cost optimization of PMU and communication infrastructure in WAMS." *International Journal of Electrical Power & Energy Systems*, Binghamton, United States, Vol. 106, pp: 96-104, 2019.
- [2] Sarailoo, Morteza, N. Eva Wu, and John S. Bay, "Toward a spoof-tolerant PMU network architecture." *International Journal of Electrical Power & Energy Systems*, Binghamton, United States Vol.107, pp: 311-320.
- [3] Amani, Shahriar, Ali Toolabimoghadam, and Alireza Nadi Polkhabi, "Analysis of PMU with Distributed Generation and Location with the PSO Algorithm." Karaj, Iran, Volume 3, Number 1, pp: 113-122, 2018.
- [4] Saravanan, Mariappan, Ramalingam Sujatha, Raman Sundareswaran, and Muthu Selvan Balasubramanian, "Application of domination integrity of graphs in PMU placement in electric power networks." *Turkish Journal of Electrical Engineering & Computer Sciences* 26, no. 4 (2018): 2066-2076.
- [5] Maji, Tapas Kumar, and Parimal Acharjee, "Multiple solutions of optimal PMU placement using exponential binary PSO algorithm for smart grid applications." *IEEE Transactions on Industry Applications* 53, no. 3 (2017): 2550-2559.
- [6] Rahman, Nadia Hanis Abd, and Ahmed Faheem Zobaa, "Integrated Mutation Strategy with Modified Binary PSO Algorithm for Optimal PMUs Placement." *IEEE Transactions on Industrial Informatics*, Vol 13, No.6, pp: 3124-3133, 2017.
- [7] Ramírez-P, Sindy L., and Carlos A. Lozano, "Comparison of PMU Placement Methods in Power Systems for Voltage Stability Monitoring." *Ingeniería y Universidad*, Columbia, Vol. 20, No. 1, pp: 41-61, 2016.
- [8] Manousakis, N. M., G. N. Korres, and P. S. Georgilakis, "Optimal placement of phasor measurement units: A literature review." In *Intelligent System Application to Power Systems (ISAP), 2011 16th International Conference on*, IEEE, Athens, Greece, pp. 1-6. 2011.

INTERNATIONAL JOURNAL OF RESEARCH IN ELECTRONICS AND COMPUTER ENGINEERING

A UNIT OF I2OR

- [9] Chakrabarti, Saikat, Elias Kyriakides, and Demetrios G. Eliades, "Placement of synchronized measurements for power system observability." IEEE Transactions on Power Delivery, Vol 24, No. 1 pp: 12-19, 2009.
- [10] SreenivasaReddy, P. S., S. P. Chowdhury, and S. Chowdhury, "PMU placement-a comparative survey and review." In Developments in Power System Protection (DPSP 2010). Managing the Change, 10th IET International Conference on, IET, pp. 1-4, 2010.
- [11] Mohammadi-Ivatloo, B., and S. H. Hosseini, "Optimal PMU placement for power system observability considering secondary voltage control." In Electrical and Computer Engineering, 2008. CCECE 2008. Canadian Conference on, pp. 000365-000368. IEEE, 2008.
- [12]Peng, Chunhua, and Xuesong Xu,"A hybrid algorithm based on BPSO and immune mechanism for PMU optimization placement." In Intelligent Control and Automation, 2008. WCICA 2008. 7th World Congress on, pp. 7036-7040. IEEE, 2008.
- [13] Kavaiya, Madhavi, Kartik Pandya, "PMU Placement for Power System Observability using Integer Linear Programming" International Journal of Engineering Development and Research, IJEDR, Vadodara, India, Vol. 22, No. 1, 2007.
- [14] Farhangi, H. (2010). The path of the smart grid. IEEE power and energy magazine, 8(1).
- [15] [50] Overbye, T. J., & Weber, J. D. (2010, July). The smart grid and PMUs: Operational challenges and opportunities. In Power and Energy Society General Meeting, 2010 *IEEE* (pp. 1-5). IEEE.
- [16] Smart

Grid: https://www.nema.org/Policy/Energy/Smartgrid/Pages/de fault.aspx accessed on 5/9/2019 at 1.00 PM.