PROPOSE OF ELETRICAL VEHICLE CHARGING STATION WITH HIGH COMPETENCE WITH ENERGY STORAGE SYSTEM

R Haribabu ¹, Y Narasimha Rao ²

¹ P.G. Student, Dept of EEE, Narsimha Reddy Engineering College, Hyderabad, T.S, India. 2 Assistant Professor, Dept of EEE, Narsimha Reddy Engineering College, Hyderabad, T.S, India.

Abstract-The research study makes use of the visibility from a power storing phase along with accessibility to each from the dc buses to do the corresponding equilibrium. This plans a universal harmonizing construct that can easily obtain equilibrium irrespective the type of electricity storing device (ESS) used. This is actually striving to minimize the components demands from the device and also take full advantage of the use from the ESS, who principal functionality is actually to do the electricity monitoring similar duties. To satisfy this function, a three-level dc-- dc user interface is actually utilized, permitting recompensing the dc streams along with a singular ESS. On top of that, so as to stop the appeal from even-order harmonics in the input present

INTRODUCTION T.

The worldwide adoption of electric vehicles (EVs) is significantly on the rise over the classic fossil fuel vehicles. However, the purchase price of an EV may still the main constraint in the market since the batteries are found to be significantly more expensive. Advantageous reasons make the customers prefer EVs such as low ecological impact with no greenhouse emissions and performance improvement, etc. The energy sustainability requires consumers with environmental awareness and vision to electricity based on renewable, recent research confirms that one percent increase in renewable energies would lead to nearly 2-6% increase in EV demands. These adjustments are actually additionally demonstrated in various techniques, including electricity sale, due to the fact that energy electronic devices possesses an essential task in both EV footing as well as electric battery charging procedures. Many researches on grip have actually been actually administered to supply lighter and also much smaller converters, smoother vibrant reaction, boost the productivity and also dependability from the devices, which are actually certainly not exceedingly far-off off the standard demands in a lot of electric motor disk treatments. The prompt demanding method from the electric batteries, nonetheless, signifies essential modifications along with regular high-power treatments due to the fact that, besides the motor vehicle, this procedure likewise entails the

in the course of unbalanced function, a different shifting pattern for the main converter is actually designed. End results suggest that, without modifying substantially the asking for method from the ESS, this is actually feasible to deal with the entire bunch instance without the necessity from a harmonizing circuit. This enables the usage from off-the-shelf items both for the rectifier as well as the swift battery chargers. In this particular report, likeness as well as speculative end results exists to confirm the suggested harmonizing method.

Keywords- Flyback converte; Half bridge converter; Bi directional converter; Zero voltage and Zero current switches.

power network. On top of that, the low-voltage degrees from the electric battery loads improves the complication, as commonly these treatments need tool current (MV) degrees, thus establish a compromise in between the present tension from the shifting gadgets as well as the step-down attempt from the electric battery wall charger. To some extent, the group gathering the PV array and the battery storage buffer (BSB) to charge EV batteries, is considered as a potential strategy for charging EVs when AC (residential, commercial and industrial customer) is given high priority to be power up from the electrical network. The required purpose of all electrical power system is to achieve an energy equilibrium between demand and supply at any interval of time mostly during peak hours when a further AC load is usually come out. However, the CS costumers are willing to charge their EVs batteries so that some requirements are insured especially, a short time to obtain the required SOC with an appropriate charging cost.

IJRECE Vol. 6 ISSUE 4 (OCTOBER- DECEMBER 2018)

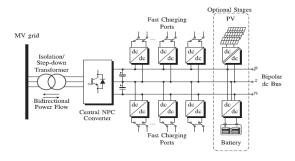


Fig.1.1: Block model diagram.

II. PREVIOUS STUDY

Electric Vehicle (EV) these cars operate on a completely electricity motor which is actually powered through electric batteries. Refueling is actually carried out through connecting in the motor vehicle to the framework. The phrase electric battery EV is actually additionally utilized in the literary works for this style. Plug-in HEV (PHEV) As their title recommends, these motor vehicles may operate on fuel, just like the HEVs, as well as reenergize their electric batteries through connecting in the car to the network, much like EVs. The end result is actually enhanced steering variation as well as decreased gas use and also discharges. This argumentation is actually generally interested in EV modern technology, although the exact same guidelines put on PHEVs. Because of this, the rest this research specifically looks at the EV family members. Transferring electricity at high power scale during one of the charging modes would requires CS system that meets the appropriate customer needs, technically, buck converters are used to adapt the DC voltage and the current by which the power demand would be point is tied in parallel achieved. Each charging configuration to PV and BSB, it contains a human control panel (HCP) to insert manually specifications to be processed by the controller e.g., the selected SOC of the EV battery and the duration time since the vehicle is connected. Other information is automatically sensed by the HCP as the name of the vehicle company/model and the battery capacity. In this respect, the EMU analyzes the data so that it can determine the optimal scenario of charging the plugged EVs with a smart scheduling of power from the EVCS. Electric Vehicle (EV) these cars operate on a completely electricity motor which is actually powered through electric batteries. Refueling is actually carried out through connecting in the motor vehicle to the framework. The phrase electric battery EV is actually additionally utilized in the literary works for this style. Plug-in HEV (PHEV) as their title recommends, these motor vehicles may operate on fuel, just like the HEVs, as well as reenergize their electric batteries through connecting in the car to the network, much ISSN: 2393-9028 (PRINT) | ISSN: 2348-2281 (ONLINE)

like EVs. The end result is actually enhanced steering variation as well as decreased gas use and also discharges. This argumentation is actually generally interested in EV modern technology, although the exact same guidelines put on PHEVs. Because of this, the rest this research specifically looks at the EV family members.

III. PROPOSED SYSTEM

Electric Vehicles, thinking about under this type to each Plugin Hybrid Electric as well as Battery Electric Vehicles, have actually become the best likely follower for regular inner ignition motor cars. In the course of these INS 2015 the purchases from these automobiles have actually been actually frequently boosting and also that is actually anticipated to continue to be within this style for the upcoming years. Despite from the boosting electrical auto (EV) squadron, these autos still need to address some disadvantages prior to ending up being a genuine option to transit. Standard charging is anticipated to continue to be as the favored charging approach, and the quick billing procedure of the EV batteries is still not an extensive method amongst the proprietors, Conventional two-level voltage resource converter could occur, nonetheless it has a minimal capability to satisfy power rankings, power high quality as well as performance needs as a result of semiconductors voltage/currents Limits. Various other jobs suggest making use of a 12-pulse diode bridge rectifier, boosting its harmonic efficiency via making use of an energetic filter phase. Nonetheless, the absence of power element control as well as its unidirectional power circulation capacity. A 3 degree dc-dc converter will certainly be utilized as the dc-dc phase. This option is additional warranted by the minimized voltage tension on the changing gadgets, enabling the usage of traditional reduced voltage- ranked buttons; enhanced result present waveform and also boosted effectiveness in contrast to standard two-level based geographies It include a seclusion transformer, an inductive input filter as well as the main NPC converter in the air conditioning side, while the dc side has actually the IGBT based three-level dc-dc phase feeding an ultra capacitor ESS, as well as the repellent lots for every bus, both of them linked with a strong state relay in order to require the unbalanced procedure.

IV. SIMULATION RESULTS

This is mostly since standard charging is anticipated to stay as the recommended charging technique, as well as the rapid billing procedure of the EV batteries is still not a prevalent method amongst the proprietors, because of the absence of centers and also false impressions pertaining to the effect of this procedure to the battery pack. Nonetheless, rapid billing approaches are still vital for a massive fostering of EVs, as it will certainly give even more versatility to the vehicle drivers,

IJRECE Vol. 6 ISSUE 4 (OCTOBER- DECEMBER 2018)

periodic longer journeys attending to array stress and anxiety In addition, in order to lower power usage from the energy grid throughout height usage hrs, the existence of power storage space systems (ESSs) in these terminals is acquiring focus. The suggestion is to transfer the power usage of the ESS in order to maintain the main converter operating in its well balanced area. This is attained by the use a three-level dc-- dc user interface. As it will certainly be shown, the only need of the technique is to satisfy the marginal harmonizing power. Nonetheless, it is very important to discuss that the visibility of this phase is for handling the power usage of the billing terminal, and also its procedure will certainly be utilized

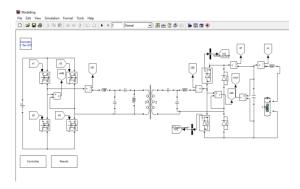


Fig.4.1: Simulation Results.

towards the avoidance of drifts in the dc voltages. It will certainly be revealed that the existence of these fixed tons in the system could be made use of to enhance the harmonizing capacities of the main converter.

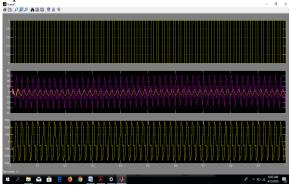


Fig.4.2: Voltage and currents across the output. This will certainly cause the removal of the extra NPC leg, therefore decreasing the expense of the system. Additionally, the visibility of this phase will certainly enable the usage of off-the-shelf items for both, the main converter, and also the rapid billing systems. This use standard parts cause's decrease equipment expenses, enhanced system toughness along with cost-efficient execution as well as upkeeps.

ISSN: 2393-9028 (PRINT) | ISSN: 2348-2281 (ONLINE)

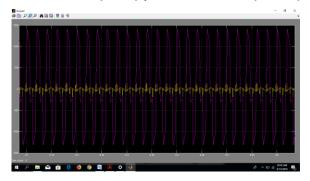


Fig.4.3: Output voltage and currents.

V. CONCLUSION

In this instance, the visibility of a power storage space phase, interfaced with a three-level dc-dc converter, enables the removal of the harmonizing leg and also supplies the auxiliary harmonizing capability called for. This brings about a decrease in the general expense of the billing design, as the demands for the rectifier phase has actually been decreased, permitting to utilize off-the-shelf tools. Is essential to highlight that in spite of the ESS converter is offering the added harmonizing capability, this does not modify substantially its procedure, enabling to maintain its primary feature which is the billing as well as releasing of the power barrier inning accordance with the chosen power monitoring method. Moreover, provided the attributes of the three-level dc-- dc converter, the marginal lots problem does not enforce a hefty constraint on the ESS sizing, which suggests that its scores are still established by the chosen power administration method. Speculative outcomes making use of an ultra capacitor phase have actually been accomplished for the recognition of the technique; however the idea could be included various types of ESSs.

REFERENCES

- [1]. "Peugeot to offer iOn electric car in europe by end of 2010 | GreenCar.com." [Online]. Available: http://www.greencar.com/articles/peugeot-offer-ion-electric-careurope-end-2010.php
- [2]. D. Aggeler, F. Canales, A. Coccia, N. Butcher, and O. Apeldoorn, "Ultra-fast DC-charge infrastructures for EV-mobility and future smart grids," in Innovative Smart Grid Technologies Conference Europe (ISGT Europe), IEEE, 2010, pp. 1–8.
- [3]. R. M. Schupbach and J. C. Balda, "Comparing DC-DC converters for power management in hybrid electric vehicles," in IEEE International Electric Machines and Drives Conference, IEMDC, vol. 3, 2003, pp. 1369 –1374.
- [4]. O. Garcia, P. Zumel, A. De Castro, and A. Cobos, "Automotive DC-DC bidirectional converter made with

IJRECE Vol. 6 ISSUE 4 (OCTOBER- DECEMBER 2018)

many interleaved buck stages," IEEE Transactions on Power Electronics, vol. 21, no. 3, pp. 578-586, 2006.

- [5]. B. Eckardt, A. Hofmann, S. Zeltner, and M. Maerz, "Automotive powertrain DC/DC converter with 25kW/dm3 by using SiC diodes," in 4th International Conference on Integrated Power Systems (CIPS), 2006, pp. 1–6.
- [6]. J. Zhang, J. S. Lai, R. Y. Kim, and W. Yu, "High-power density design of a soft-switching high-power bidirectional DC–DC converter," IEEE Transactions on Power Electronics, vol. 22, no. 4, pp. 1145–1153, 2007.
- [7]. F. Zhang, L. Du, F. Z. Peng, and Z. Qian, "A new design method for high efficiency DC-DC converters with flying capacitor technology," in 21st IEEE Applied Power Electronics Conference and Exposition (APEC), 2006.
- [8]. R. M. Cuzner, A. R. Bendre, P. J. Faill, and B. Semenov, "Implementation of a Non-Isolated Three Level DC/DC Converter Suitable for High Power Systems," in 42nd IEEE Industry Applications Conference (IAS), 2007, pp. 2001–2008.

ISSN: 2393-9028 (PRINT) | ISSN: 2348-2281 (ONLINE)