


Structured Literacy Reading for Dyslexia and Early Readers

BY



SUPPORTS ORTON-GILLINGHAM APPROACH



HOP ON READING SERIES ONE

INCLUDES

The Hat
Zip, Zip, Zip
Ten Hens
The Log
Fun in the Sun
Cat and Bat Journal



CREATED BY LAURA BARR SARGENT

ILLUSTRATED BY PATTI O'HARE WILLIAMS

DEDICATED TO: STRUGGLING READERS EVERYWHERE

Hop On Reading is a Structured Literacy Reading Series for Dyslexia, Early Readers and ESL Students.

Hop On Reading is a collaboration between Laura Barr Sargent and Patti O'Hare Williams. This structured and systematic method supports the Orton-Gillingham approach to reading. Hop On Reading was inspired by Ms Sargent's education philosophy and the void she found in the market for affordable and culturally diverse reading materials.

Each level consists of 5 fully-illustrated readers and an illustrated interactive reading journal all composed in one series. A family of characters engage the reader through the pages by providing humor and encouragement. The journal has inquiry and sensory stimulating exercises to support each phonemic theme per kit.

Laura Sargent specializes in teaching reading for children and adults with reading disabilities using Orton-Gillingham Approach and integrating the arts. She holds a Masters in Education from Harvard University through the Arts in Education Program, Certified in RAVE-O -Tufts University curriculum for teaching students with Dyslexia, Certified in Dyslexia and trained in Orton-Gillingham Approach - Dyslexia Training Institute also an Integrated Listing Practitioner- Integrated Listening.

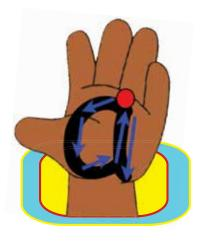
Patti O'Hare Williams is an artist, illustrator and graphic designer. Her intuition into fun, engaging, and stimulating illustrations are a perfect presentation for the sometimes tedious task of learning the written code.

WWW.HOPONREADING.COM



Cat and Bat's Journal





Journal can be used right from your eReader.


Practice in a paper sketchpad or notebook.

Instructions to the reader are in **Bold Black**

Instructions for notebook practice is in **Blue Italics**

For more information visit

www.hoponreading.com




What do you see? Look carefully.

Reader should talk, draw or write what they see.



Who do you see? Look carefully.

Reader should talk, draw or write what they see.



Cat and Bat like to zip. Ten Hens like to set out. What do you like to do?

Reader should talk, draw or write what they like to do.



How does Bat feel here? What do you look like when you feel this way?

Reader should talk, draw or write how they feel when they look this way.



How does Cat feel here? What do you look like when you feel this way?

Reader should talk, draw or write how they feel when they look this way.



This is Hen's family. Who is in your family?

Reader should talk, draw or write about their family.



Cat and Bat are friends. Who are your friends?

Reader should talk, draw or write about their friends.





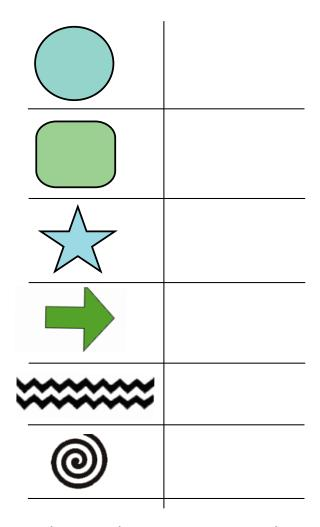
Look at these pictures. What is different?



Help fox to the log.


Start on the left to help the character finish the trip. Follow the trail left to right.





Copy the shapes with your finger trace the shapes on the left then draw them on the right.

Reader can practice these shapes in their Cat and Bat notebook.



short vowel sounds

i, e, a, o, u

Consonants are all other letters in the alphabet! Vowel closed between two consonants sound "short".



CVC (consonant, vowel, consonant) pattern words have one vowel that is closed by the consonant at the end.

Reader can practice these sounds in these words.



Tap the letter as you say each sound.

Hop On Reading Series One Sight Words

out will is in 10 get on for and the this

These words are "rule breakers".

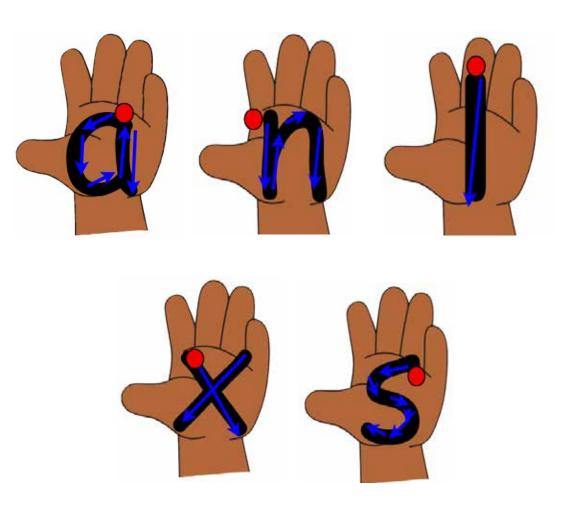
Help the readers learn these words.

Hop On Reading Series One Sight words

that they off yes she are from with find not have good


These words are "rule breakers".

Help the readers learn these words.



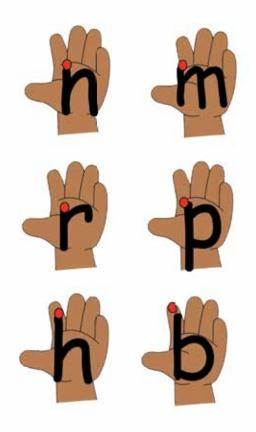
Welcome to the family. Let's write our letters. Start at the red dot and go the way of the arrow.

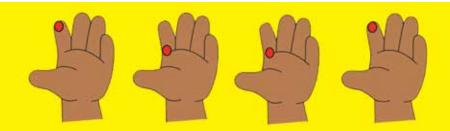
For more information and FREE DOWNLOADS visit www.hoponreading.com_



Start with a...
See how the other letters start with the a shape?


Practice on the hands.






Letters with a hump. Low with a hump - n,m,r,p. Tall and humpy -h,b

Practice on the hands.



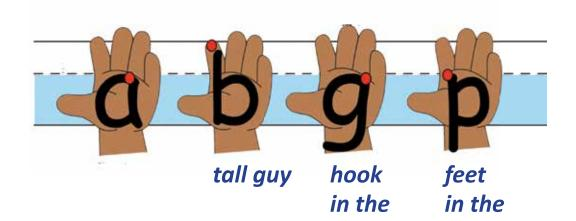
Letters tall and skinny!

Practice on the hands above.



Letters criss and cross!

Practice on the hands above.



water

water

chthdfxo
cat bat
dog fox

Trace with your finger and practice in your notebook.

For more information and FREE DOWNLOADS visit www.hoponreading.com_

sneibw Dot will sit. Can hen sit?

Make up your own sentences.

Here is the order of the alphabet.

abcdefgh ijklmnop grstuvw

XYZ

Write the letters in the proper order.

Write the letters in the proper order.



Make a fun game by cutting your own alphabet blocks..

Nice Work!



Hop on to Series Two!

