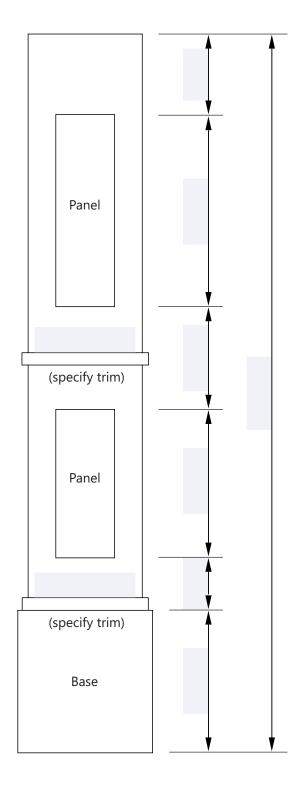
Column Detail Form 2



New Wood Manufacturers Inc. Tel: (709) 678-2755 369 JW Pickersgill Blvd Centreville NL A0G 4P0 www.noblemouldings.com



Date Name

Phone #

Email

Shipping Address

Job Tag / PO#

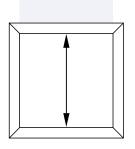
Notes & Special Instructions

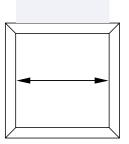
Column Info

Material

Panel Type (reference newel post type)

Inside Dimensions





Outside dimensions are always 1 $\frac{1}{2}$ larger than the inside dimensions.

Please write the appropriate information in the spaces provided. If you would like one or no panels, cross out the panels you don't want with an X. The Base is always 1 ¹/₂" larger than the column's outside dimension.