Research Paper on Image Forensic

Rashid Raza (Electrical Electronics & Communication Engg.) Dr. Safdar Tanweer (Assistant Professor, Department Of Cse)

Abstract- In this era of digital computing, peoples are used to represent the information that they want to convey in visual forms. Representing in visual forms rather than in pure text form make them more understandable. Digital camera images are used in several important applications in the recent decades. But with widespread availability of photograph processing and enhancing software make the integrity of virtual digicam snap shots at threat. Soverifying the authenticity and integrity of virtual photographs, and detecting the traces of forgery are essential. with the intention to expand strategies for detecting the forgeries and to enhance them, a separate technology has been fashioned, referred to as the photograph Forensic science. quite a few methods were evolved to remedy the issue This paper describes a unique passive great grained method to this hassle. we use an incamera processing method to detect the forgery as opposed to focusing on the statistical variations among the photographs textures. We apprehend that digital digital camera photos include a CFA interpolation relationship between the pixels due to the usage of a colour filter array with demosaicing algorithms. The proposed approach detects the forgery through estimating a feature cost that indicates presence of demosaicing artifacts (interpolation courting). After detecting the forgery, poisson matting algorithm is used enhance result by cutting the forged region from the image. This method can localize forged region efficiently.

Keywords- Image Forensic Science, Image Tampering Detection, Blind Methods, Active Methods, CFA interpolation, Demosaicing Artifacts, Poisson Matting

I. INTRODUCTION

photo forensic is a department that research over the photographs which are tampered and manipulated with the assist of freely to be had and easy to use image editing software program. photographs, in contrast to textual content represent an powerful and herbal communique medium in today's virtual world. therefore, it's far very essential to hold the authenticity and integrity of virtual photographs. because of the availability of freely image modifying software program, tampering of virtual photo is no more constrained to the experts, therefore, forgery detection techniques are required to locate the tampered areas. to begin with, the look at of tampered picture is classified into active and passive technique. Active technique is the one in which the detection takes place at the source side, that is within the camera itself, but this type of detection required specialized hardware for the detection purpose therefore, passive technique comes into action that do not require any hardware tool, they detect the forgery using software [1].

Out of various types of forgeries, copy move forgery (CMF) is the mostly investigated topic. In CMF, a part of the image is copied and pasted into the same image in order to hide some important information from the image. There are various algorithm and techniques available in literature for the detection of CMF with their own merits and demerits. In order to make forgery more complicated to detect, counterfeiter, adds several operations in the image such as blurring, changing the brightness of the image, adding multiple forgeries in the image or reducing the color of the image. By adding such artifact in the tampered image the properties of the image used to get change every time. Therefore, methods are required that can detect forgery in all aspects that is, even after adding blurring, changing brightness color, adding multiple forgeries, or reducing the color of the image.

We name such techniques usual Tamper Detection techniques. a third class of strategies for nearby tamper detection paintings by using detecting inconsistencies in picture characteristics, statistics and content throughout unique areas, examples consist of strategies that hit upon the presence of inconsistencies in sensor noise pattern, chromatic aberration, lights. We name such techniques Localized Tamper Detection techniques. on this paper, I broaden color filter out Array (CFA) demosaicing based tamper detection techniques which may be used to locate each neighborhood and worldwide tampering operations. The proposed techniques do now not goal any unique operation but are relevant to a spread of operations along with splicing, retouching, re-compression, resizing, blurring and so on. The proposed strategies fluctuate from recognized conventional tamper detection techniques in the feel they do no longer require a complex classifier; instead they use only one characteristic value to choose approximately the photo in question. The primary approach is based at the fact that typically an image tampering operation alters CFA demosaicing artifacts in a measurable way. The absence of CFA artifacts may also suggest the presence of global or local tampering. in this paper, writer proposes a method primarily based on CFA artifacts.

1.1 PROBLEM STATEMENT

Manipulating and tampering the digital images without leaving any obvious clues became very easy with the advancement of fast growing editing software such as Adobe Photoshop which is freely and easily available using which any given image can be doctored, which can lead to serious consequences. Considering these facts, image tampering

A UNIT OF I2OR

detection is one of the primary goals in image forensics. As a consequence, of these facts the doctored images are appearing with a growing frequency in different application field. There are different types of forgery takes place in digital image such as image splicing, retouching, cloning of image, and CMF.

There are various techniques available in the literature for the detection of tampered images in case of CMF. But, in order to make detection more difficult, people who are experts in adding forgery, adds certain artifacts in the image such as blurring, increment of brightness, reduction of image color, or adding multiple forgeries. Therefore, there is a need of methods that allow the reconstruction of image in all such terms and the method that detect the CMF even after adding these operations in the image.

1.2 RESEARCH OBJECTIVE

Due to the availability of different types of image editing software, tampering of image is no more restricted to the experts. To make forgery more complicated the experts add different types of false operation in the image. So, there is a need to develop a method for detecting the authenticity of the images that can detect the forgery in all aspects. The objectives of research are organized as follows:

(a) To study and analyze various copy-move forgery detection techniques.

(b) Objective evaluation of detected forged images using parameters, Precision, Recall, True positive rate (TPR), and False positive rate (FPR).

(c) Subjective assessment of detected forged images by visualizing them.

II. LITERATURE SURVEY

Irene et.al (2011) [1] proposed a reproduction move phony recognition technique, in which, the inconvenience of recognizing whether an image has been fashioned is examined; ordinarily, to adjust the photograph fix to the new setting a geometrical change is needed. To find such changes, a one of a kind strategy dependent on scale invariant abilities change (Filter) is proposed. Such a system lets in to perceive both if a reproduction course assault has occurred and, moreover, to recoup the geometric change used to do cloning. gigantic test results are exhibited to insist that the strategy is prepared to do correctly individuate the adjusted area and, further, to appraise the geometric change parameters with high unwavering quality. The strategy additionally manages two or three cloning.

Vincent et.al (2012) [2] proposed a paper wherein a tremendous wide range of calculations were recommended that have some expertise in one of a kind sorts of distribute prepared duplicates. in this paper, they objective to answer which copy course fraud identification calculations and handling steps (e.g., coordinating, separating, exception

ISSN: 2393-9028 (PRINT) | ISSN: 2348-2281 (ONLINE)

discovery, relative change estimation) complete fine in different submit preparing situations. They made an extreme genuine universal multiplication pass dataset, and a product program structure for orderly picture control. Analyses appear, that the key-factor-based absolutely capacities Filter and Surf, notwithstanding the square essentially based DCT, DWT, KPCA, PCA, and Zernike highlights do great. these capacity sets display the top notch heartiness against various clamor resources and down inspecting, while dependably making sense of the duplicated regions.

Ghulam et.al (2012) [3] proposed a route for the discovery of proliferation move phony in which the creator connected undestroyed dyadic wavelet redesign (Dy-WT). Dy-WT is move invariant and subsequently more prominent fitting than discrete wavelet change (DWT) for records investigation. To begin with, the enter photo is deteriorated into estimate (LL) and component (HH) sub-groups. At that point the LL and HH sub-groups are partitioned into covering squares and the likeness among squares is determined. the key idea is that the likeness among the replicated and moved squares from the LL sub-band must be unreasonable, while that from the HH subband must be low because of commotion irregularity inside the moved square. therefore, sets of squares are taken care of dependent on high comparability the utilization of the LL subband and intemperate difference utilizing the HH sub-band. the use of thresholding, coordinated sets are gotten from the dealt with posting as duplicated and moved squares.

Gavin et.al (2013) [4] proposed a method for discovery of reproduction move fabrication wherein they noticed that photo imitation is transforming into additional typical in our step by step lives because of advances in PC frameworks and photo altering programming. As counterfeiters widen more prominent best in class fabrications, analysts need to save up to plan additional propelled techniques for recognizing those frauds. reproduction stream falsification is one sort of picture fabrication wherein one region of a photograph is duplicated to some other region trying to cowl a without a doubt basic capacity. This paper gives a green expanding square arrangement of guidelines for distinguishing duplicate pass phony and recognizing the copied districts in a photograph. Test results show that the new method is viable in making sense of size and type of the copied spot.

Irene et.al (2013) [5] proposed a strategy for copy stream phony identification which makes the utilization of neighborhood visual capacities which incorporates Filter. in this type of systems, Filter coordinating is normally trailed by method for a grouping procedure to foundation key-factors which can be spatially close. routinely, this strategy can be unacceptable, especially in those cases where the duplicated fix comprises of pixels that are spatially exceptionally far off

among them, and when the glued spot is close to the legitimate supply. In such cases, a superior estimation of the cloned area is imperative with the goal to accomplish right falsification limitation. on this paper a particular methodology is exhibited for reproduction pass phony location and limitation dependent on the J-Linkage set of principles, which plays out a strong bunching inside the zone of the geometric change.

III. PROPOSED CALCULATION

So as to defeat the bad marks of existing inactive falsification location, a uninvolved technique dependent on demosaicing ancient rarities has been created. The proposed calculation has four noteworthy stages. They are include extraction, fraud discovery, likelihood map age and poisson tangling (appeared in fig 1).The first stage highlight extraction figures another component esteem that shows the nearness of CFA antiquities. The second stage falsification location checks the element worth separated to identify the fabrication. In the event that falsification is identified in the second stage, third stage delivers a guide where the likelihood of each square to be produced is noted. The last stage expels the manufactured zone with the guide of the likelihood map.

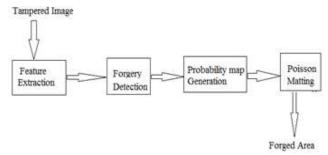


Fig.1: Work Flow of Proposed Algorithm

3.1 Feature Extraction

Feature extraction is the first step. Here we are using an in camera processing method to calculate the feature value. We are using the demosaicing (CFA interpolation) process. Usually when taking images using digital cameras, it does not capture all three RGB components of a pixel, it only captures one of the three according to the filter array used. Commonly used filter array is Bayer's filter (shown in fig 2).

ISSN: 2393-9028 (PRINT) | ISSN: 2348-2281 (ONLINE)



Fig.2: Bayer's Filter

After capturing the image, it looks like mosaic floor. To create the actual image, camera does demosaicing. In demosaicing, cameras find the remaining components of each pixel by interpolatingnear-neighbour values. The green channel is considered during the feature extraction because in bayer's filter the numbers of green pixels are upsampled by a factor of 2.So green channel is used for feature extraction to make the results accurate.



Fig.3: Green Channel

In Fig 3. A represents the acquired green pixels and I represents the interpolated green pixels. Here we are using a bayer filter of order 2x2(fig 4) that means for each 2x2 block we are calculating the feature value rather than calculating one feature value for entire image




Fig.4: 2x2 bayer filter

Let us suppose s(x,y) is the image. The prediction error is calculated as:

$$e(x,y) = s(x,y) - \sum_{u,v\neq 0} k_{u,v} s(x+u,y+v)$$

Where Ku,v the interpolation kernel. In order to make the method content independent, we calculate the local weighted variance of the prediction error as: Where αij are suitable weights, $\mu e=\Sigma K I, j=-k \alpha ij e(x+i,y+i)$ is a local weighted mean of the prediction error and $c=1-\Sigma K I, j=-k \alpha ij 2$ is a scale factor that makes the estimatorunbiased, i.e., $E[\sigma e 2 (x,y)]=var [e(x;,y)]$ for each pixel class.

IV. RESULTS

All cameras are equipped with bayer filter, so the method work on all camera captured images. To make the result fine grained we use a bayer filter of order 2x2. The method work well on copy-move and splicing forged images.

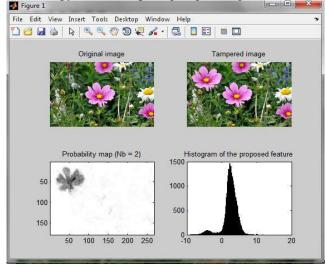


Fig.5: Forgery Detection

In fig 5, bright areas of map indicate high probability of presence of demosaicing artifacts, whereas dark areas indicate low probability of presence of demosaicing artifacts. Here the histogram is a mixture of gaussians, so the image is forged.

ISSN: 2393-9028 (PRINT) | ISSN: 2348-2281 (ONLINE)

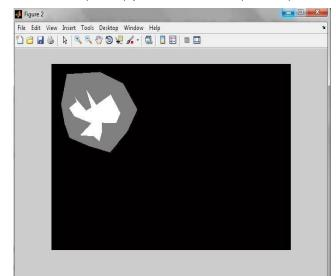


Fig.6: Figure 6 shows the trimap. For generating this trimap user should set definitely forged and not forged region in image. In this, black coloured area represents the definitely not forged area, white coloured area represents the definitely forged area and grey coloured area represents the unknown regions where the poisson matting should apply.

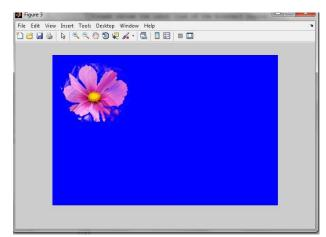


Fig.7: Forged Area

Fig 7 shows forged area. This is the output of poisson matting.

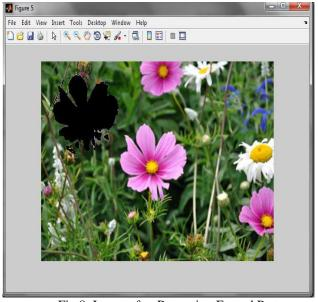


Fig.8: Image after Removing Forged Part

V. CONCLUSION

Refined instruments and programming's have made fraud location are testing one. Picture measurable is as yet a developing zone in this period. There are methods showing improved identification exactness, however having high computational multifaceted nature. The majority of the methods existing not powerful by at least one factors that incorporate constrained precision rate, low unwavering quality and high intricacy notwithstanding their affectability to different changes and non-responsiveness to clamor. The vast majority of the detached fabrication identification strategies are for the most part connected to the picture and can be stretched out to sound and video.. Considering the CFA demosaicing antiques as a computerized unique mark, we proposed another component estimating the nearness of demosaicing curios even at the littlest 2x2 square dimension; by translating the nearby nonattendance of CFA ancient rarities as a proof of altering, the proposed plan gives as yield a fraud guide demonstrating the likelihood of each square to be dependable. Further poisson tangling is utilized to cut the produced region from the inputted picture. 6. Future Extension By utilizing other division strategies accessible rather than poisson tangling to chop down the fashioned part more effectively and to make results much better.

ISSN: 2393-9028 (PRINT) | ISSN: 2348-2281 (ONLINE)

VI. REFERENCES

- [1]. A. D. Rosa T. Bianchi, , and A. Piva, "Improved DCT coefficient analysis for forgery localization in JPEG images," in Proc. of ICASSP 2011, Prague, Czech Republic, May 2011, pp. 2444–2447.
- [2]. Babak Mahdian, Stanislav Saic, 'Cyclostationary Analysis applied to Image Forensics', 2009 IEEE, pp: 279-284.
- [3]. Chiou-Ting Hsu Yi-Lei Chen, ,' Detecting Recompression of JPEG Images via PeriodicityAnalysis of Compression Artifacts for Tampering Detection', VOL. 6, NO. 2, JUNE 2011.
- [4]. Farid, H ,Johnson, M.K.,.: Exposing digital forgeries by detecting inconsistencies in lighting. ACM Multimedia and Security Workshop, pp. 1–10 (2005)
- [5]. Farid, H Popescu, A.C.,: Exposing digital forgeries by detecting traces of resampling.IEEE Transactions on Signal Processing 53(2), 758–767 (2005)
- [6]. Farid, H ,Popescu, A.C.,.: Exposing digital forgeries in color filter array interpolatedimages. IEEE Transactions on Signal Processing 53(10), 3948–3959 (2005)
- [7]. Ferrara, Piva,Rosa,, 'Image Forgery Localization via Fine-Grained Analysis of CFAArtifacts', 2012 IEEE.
- [8]. Guangjie Liu, Junwen Wang, Shiguo Lian, Yuewei Dai,' Detect image splicing with artificial blurred boundary', Elsevier 2013, pp: 2647-2659.
- [9]. Hany Farid, 'Exposing Digital Forgeries from JPEG Ghosts', IEEE TRANSACTIONS ON INFORMATION FORENSICS AND SECURITY, VOL. 4, NO. 1, MARCH 2009, Pp: 154-160.
- [10].H. Farid, and M. K. Johnson, "Exposing Digital Forgeries Through Chromatic Aberration," ACM 1595934936/06/0009. MM & Sec'06, September 26–27, 2006, Geneva, Switzerland.
- [11].Hong Cao, 'Accurate Detection of Demosaicing Regularity for Digital Image Forensics', IEEE