

ZIPPER CLOSING WHEEL

COMPACTION REDUCING CLOSING WHEELS

KEY BENEFITS:

CAST WHEEL DESIGN WITH THE NARROW **BAND** WILL MINIMIZE SOIL **BUILDUP** INBETWEEN SPIKES!

- -Moves Soil with Minimum Compaction
- -Designed To Break Up Soil Without Being Too Aggressive
- -1" SPIKES WON'T GET TOO CLOSE TO THE SEED
- -Angle Design Doesn't Throw Out Soil
- -On Hot Windy Days the Trench Will Not Crack Open
- -As the Zipper closes it creates indentations which allow moisture to sink in.
- -In Our Field Studies This Wheel Outperformed All Other Closing Wheels.



PART #	APPLICATION	PRICE EA. PAIR
ZPLR-2	BOLT ON CLOSING FRAMES JD/KZ/WHITE	\$ 275 SALE
ABP	ADAPTER KIT FOR 7000 JD/	\$ 29.00 SALE
	EARLY KINZE	¥ =5:55 5:3==



These Wheels Performed the Best in Our on-Farm Planter Trials!

OVER 3000 PAIRS SOLD!



Mohawk CLOSING WHEEL

COMPACTION REDUCING CLOSING WHEELS

KEY BENEFITS:

GREAT FOR HIGH-SPEED PLANTING!

The non-aggressive, 1" angled blunt spikes on the Mohawk feather the soil in the furrow while simultaneously applying light pressure to ensure the furrow is stitched shut.



	PART #	APPLICATION	PRICE EA. PAIR
	MOC	BOLT ON CLOSING FRAMES	\$ 255 SALE
→		JD/KZ/WHITE	
	MOR	RING ONLY FOR EXISTING	\$ 125 SALE
		CLOSING WHEEL RIMS	-

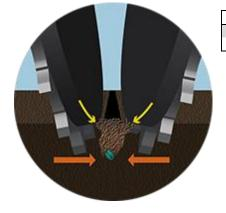












PART#	DESCRIPTION	PRICE EA.
GERMCW	COMPLETE WHEEL PAIR	\$ 275 SALE
GERMWO	WHEEL RING PAIR	\$ 200 SALE

Over the last two years multiple on-farm tests have been conducted comparing the Germinator® closing wheel with its patent pending "inner-rim-shoulder-firmer" to competitors such as Furrow Cruiser and Twister. In every challenge, Germinator® showed the best success at closing the furrow, providing high quality seed-to-soil contact, even emergence; closing down the competition. Germinator® creates a vein of firm soil encasing the seed in perfect soil contact and enhancing the soil's ability to wick moisture to nourish and germinate the seed.

> Please Call For Availability PRICES SUBJECT TO CHANGE WITHOUT NOTICE!









Copperhead AG's Furrow Cruiser planter closing wheels have solved the sidewall compaction problem that came with the development of the double-disk opening system on all modern planters. The Furrow Cruiser planter closing wheels combine a wide wheel with spiked teeth to provide simultaneous firming and crumbling on both sides of the seed trench. This innovative design is also optimized to clean out well, ensuring that the planter can continue to run even in oversaturated soil.

Fits:

- JD 1700, DB and Max Emerge Series
- Kinze 1993 and Newer
- White 6000, 8000 and 9000 Series
- Great Plains
- Monosem
- Horsch
- Case IH SDX No-Till Drills



PART #	DESCRIPTION	PRICE PER PAIR
FCR-2	RINGS ONLY	\$ 137 SALE
FCCP-2	COMPLETE WHEELS	\$ 225 SALE
FCEP-2	CRUISER EXTREME CAST	\$ 279 SALE
FCNHK	CIH CONVERSION KIT	\$ 299 SALE



YETTER TWISTER CLOSING WHEELS

6200-006 RING SET \$ 129 PER PAIR SALE Achieve seed trench closure and break up sidewall compaction with the 6200 Twister Closing Wheel. A rounded center-ring design maintains the depth of the twisted spikes and makes it effective in a wide range of soil conditions. The Twister Closing Wheel works in wide range of tillage practices: minimum till, conventional, strip-till, vertical tillage, and no-till.

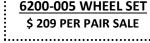
Features:

- Wheel utilizes twisted poly spike and rounded center
- Closes the disc opening in both wet and ideal conditions
- Ring design maintains wheel depth
- Available with full wheel assembly or as ring-only insert option for installation of factory wheels
- Made with ultra-high molecular weight (UHMW) plastic material
- Enhances seed-to-soil contact and helps prevent yield-robbing air pockets
- Eliminates potential for sidewall compaction
- 16 teeth per wheel

SPECS

- Outer wheel diameter: 14"
- Rounded ring diameter: 11 1/2"
- Weight: 8.35 lbs. per set (complete wheel assembly)
- Weight: 2.2 lbs. per set (ring-only insert)

Please Call For Availability.
PRICES SUBJECT TO CHANGE WITHOUT NOTICE!







CURVETINE CLOSING WHEELS



The CURVETINE CLOSING WHEEL "chips-in" the sidewall compaction often produced by the vee-opener blades. It crumbles the soil and promotes lateral root penetration. The pronounced curve allows the tine to ease out of the ground without ejecting material like a straight tooth closing wheel. The thumb-like tooth will firm and provide seed-to-soil contact. This makes moisture available and prevents the appearance of air pockets around the seed.



MODEL#	APPLICATION	PRICE PER PAIR
1202M	BOLT ON CLOSING WHEEL (GREASABLE HUB)	\$ 285.00 SALE
1304-GA	GAUGE TINE WHEELS W/ SEALED 40MM BEARING	\$ 279.00 SALE
102598C	GAUGE TINE WHEEL ONLY	\$ 85.00 SALE 💣



Great For **Planting** In Cover Crops!




MARTIN SPADING WHEELS



The Spading-Closing Wheel moves soil toward the seed at planting depth, while lifting and fracturing the surface layer to achieve compaction-free closing of the seed trench in wet, hard or sod conditions. With soil firmed around the seed from each side and the surface layer loosened, crops emerge sooner and planting can be done at the proper depth, even in wetter conditions, without fear of crushing the soil above the seed which would prevent emergence.



	PART #	DIAMETER	APPLICATION	PRICE EA.
	SCW1341	13" PAIR	7000 JD/ EARLY KINZE	\$ 360 SALE
	SCW1343	13" PAIR	7200 JD	\$ 325 SALE
	SCW1344	13" PAIR	1700 JD/ WHITE/ KZ/ GP	\$ 325 SALE
	SCW1444C	14" PAIR	CUPPED SPIKE PAIR	\$ 350 SALE
	F CRUSHER DUAL	14" PAIR	CAST TAPPERED TOOTH	\$ 242 SALE
	SCW1541	15" SINGLE	7000 JD/ EARLY KINZE	\$ 195 SALE
	SCW1543	15" SINGLE	7200 JD	\$ 175 SALE
	SCW1544	15" SINGLE	1700 JD/ WHITE/ KZ/ GP	\$ 175 SALE
	SCW 1574	15" SINGLE	3 BOLT ALUMINUM	\$ 160 SALE
	SCW51	13" PAIR	WHITE 5100	\$ 379 SALE
	SCW61	13" PAIR	WHITE 6100	\$ 379 SALE
-	SCW899	8" PAIR	CIH 800-1200	\$ 185 SALE
/	SCW9ZC	9" PAIR	CIH 800- 2100	\$ 185 SALE
/	SCW75B	13" SINGLE	JD 750-1850 DRILL	\$ 175 SALE
	SCW156	13" SINGLE	JD 1560-1995 DRILL	\$ 112 SALE
	SCW75BD	13" SINGLE DIMPLE	JD 750-1850 DRILL	\$ 163 SALE
	SCW156D	13" SINGLE DIMPLE	JD 1560-1995 DRILL	\$ 98 SALE
	ITDSCWL/R	SCRAPER	ALL BOLT ON SPADE WHEELS	\$ 39 SALE







900296

6"X12"



2ND STAGE CLOSING SYSTEM



\$ 280 SALE

Please Call For Availability. PRICES SUBJECT TO CHANGE WITHOUT NOTICE!