

Taking your HTML Emails to the Next Level

Presented by:

Joey Trogdon, Asst. Director of Financial Aid & Veterans Affairs Randolph Community College





This past spring, the NCCCS delivered a financial aid template that gives you the option to send plain text emails <u>or</u> HTML emails.

HTML emails allow you to do a lot of customization and enhancement, and the goal is to share some of that with you today.





- Discuss what HTML means and what it can do
- Discuss tags that allow you to:
 - Change the appearance of your text
 - Create numbered or bulleted lists
 - Create and add hyperlinks to your emails
 - Embed images in a HTML email
- Share how you can create a virtual field that allows you to send emails to multiple addresses.

What is HTML?

HTML actually stands for "HyperText Markup Language" and is the standard language used to create web pages.

HTML is written in the form of HTML elements consisting of "tags" enclosed in angle brackets (like <html>). HTML tags most commonly come in pairs like <h1> and </h1>, although some tags represent empty elements and so are unpaired, for example .

The first tag in a pair is the start tag, and the second tag is the end tag (they are also called opening tags and closing tags).

EXAMPLE: <h1>Randolph Community College</h1>

HTML Tags





Common Tags

This tag will italicize and bold your text.

<u>This tag will italicize, bold, and underline your</u> <u>text.</u>

This tag will allow you to change font size.

- Standard pixel size is usually 10.
- Really should only be used when needing to enlarge text. Emails will naturally look different depending on settings of recipient.

 - same thing as hitting enter one time, and is a standalone tag.

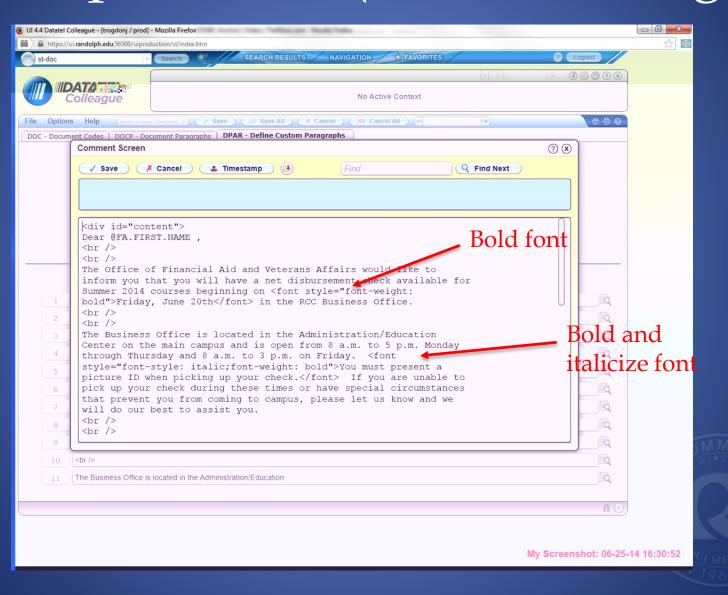
🕘 UI 4.4 Datatel Colleague - [trogdonj / prod] -	- Mozilla Firefox	er tale fahlessen Ballyfalla	
https://ui.randolph.edu:56500/uiprod	luction/sl/index.htm		☆ ■
🕤 st-doc 🔹	Search Q	SEARCH RESULTS NAVIGATION & FAVORITES ? Logout	
			<u>8</u>]
Colleague		No Active Context	
File Options Help Auto-Close DOC - Document Codes	Context • Save) 💞 Save All X Cancel All – T+ 🕹 🤡	0
Document Name : F	AXXEBOC		
			_
	Description	Bus. Office Refund Check Email	
	Document Type	EMAIL E-Mail Built From Doc Paras	
	Office Code	FA Financial Aid	
	Author	E.	
	Receipt Numbers		
	History Type	C Code	
	Send Multiple	Yes	
	Print Day		
	Grouping Name		
	Print Actions	1	
	History Actions		
N		FA Financial Aid Hierarchy	<
	Mail Type	`	
	Merge File		
		Paragraphs 📓 🖻	
	Document	File Setup X 🗟	
	Hardcopy Docume	ent Options 🔤 🚉	
	E-Mail Docume	ent Options X 🖻 FA Year	
		A (
		My Correspondent OF 9	5-14 16:31:40
		My Screenshot: 06-2	5-14 10:31:40

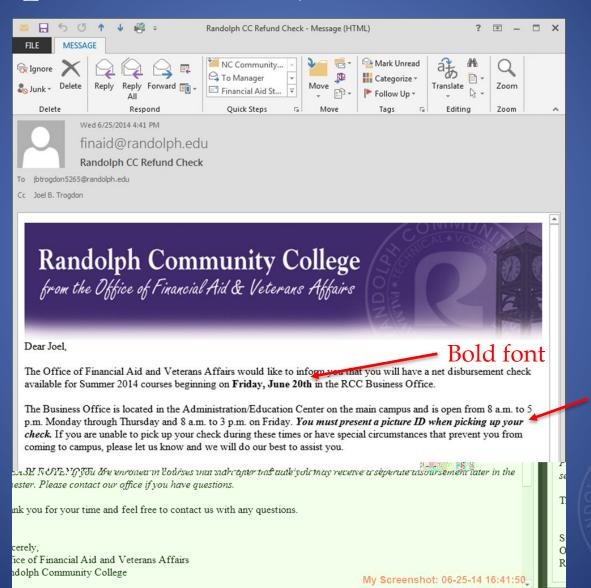
MUNICOLLEG MERUTIAN 1962

st-doc	Search	SEARCH RESULTS	1						
	oouron of		NAVIGATION SA FAV	ORITES		? Logout			
MDATATEL	(an a			 ▼ [.c] 	0000)		
							_		
Colleague			No Active Conte	xt					
le Options Help Auto-Close Context * 🗸 Save / 🗸 Save All / X Cancel / XX Cancel All – 120% []+									
DOC - Document Codes DOCP -	Document Paragraphs								
Document Name :	FAXXEBOC Bus. Offic	e Refund Check Email							
Document Type :	EMAIL E-Mail	Built From Doc Pa							
	Recalculate Paragrap	ins M							
Custom Parag	raphs				Position	Rules			
1 FAXXHTML Us	e in Pos. 1 in HTML Emai	ls		R	1				
2 FAXXHRAN FA	Logo for RCC			E	1				
3 FAXXHBOC Ht	ml Business Office Check	Par		B	1	R			
4				E					
5					n	E			
6					ň	R			
7					ň	E			
8					ň				
9									
10									
					H				
11									
12					U	E.			
						A ()			
						My Screenshot: 06-25-	14 16:31:4		

🥑 UI 4.4 Datatel Colleague - [trogdonj / prod] - Mozilla Firefox								
https://ui.randolph.edu:56500/uiproduction/sl/index.htm	습 🕀							
st-doc • Search Q SEARCH RESULTS NAVIGATION FAVORITES ? Logout								
No Active Context								
Concague								
File Options Help Auto-Close Context v ✓ Save ✓ Save All X Cancel XX Cancel All –								
DOC - Document Codes DOCP - Document Paragraphs DPAR - Define Custom Paragraphs	_							
Code FAXXHBOC								
Description Html Business Office Check Par								
Office FA - Financial Aid								
Merge File FIN.AID								
Reformatting Option								
Financial Aid Year								
Paragraph Text								
1 <div id="content"></div>								
2 Dear @FA.FIRST.NAME ,								
3 br />								
4 br />								
5 The Office of Financial Aid and Veterans Affairs would like to								
6 inform you-that you will have a net disbursement check available for								
7 Summer 2014 courses beginning on <font style="font-weight:</td><td></td></tr><tr><td>8 bold">Friday, June 20th in the RCC Business Office.								
9 								
10 b								
11 The Business Office is located in the Administration/Education								
Controller Custom Paragraphs Value 3/3								
Controller Custom Paragraphs Value 3/3								



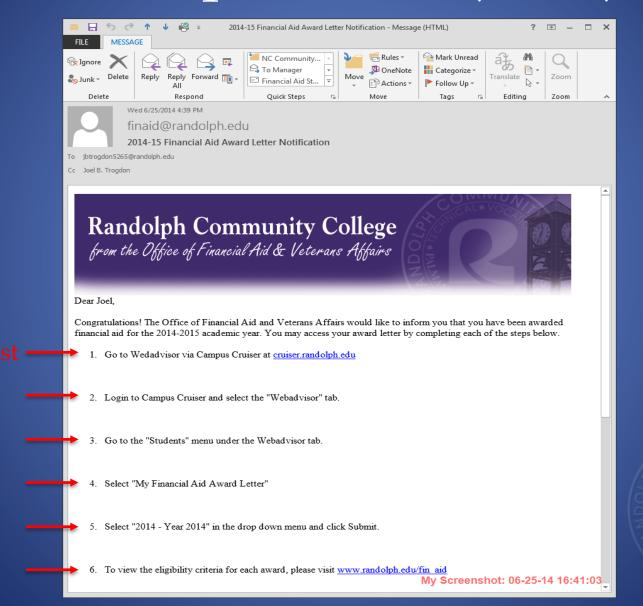




🧶 UI 4.4 Datatel Colleague - [trogdonj / prod] - Mozilla Firefox	-		
https://ui.randolph.edu:56500/uipro				<u></u>
st-doc •	Search Q SEARCH RESULTS NAVIGATION	AVORITES	? Logout	
		+ <		
Colleague	No /	Active Context		
Coneague				
		ancel All120%+	0 0 0	
DOC - Document Codes DOCP - D	ocument Paragraphs			
Document Name :	FA14HAWD 14/15 Html Award Notif.			
Document Type :	EMAIL E-Mail Built From Doc Pa			
	Recalculate Paragraphs Yes			
				_
Custom Paragra	aphs	Position	Rules	
	nd to Both Email Types	E 1	R	
2 FAXXHRAN FAL	-ogo for RCC			
	and Letter Notification			
	HL Confidentiality Closing			
5				
6			R	
7				
8			R	1
9		B T	R	
10				
11				
12			E	
			A 🕕	
			My Screenshot: 06-25-1	4 16:28:03
			ing concentation 00-20-1	1 10120100

ຢ UI 4.4	Datatel C	olleague - [trogdonj / J	prod] - Mozilla Firef	ox	inter tan fafasas Balafala	
	https://u	ui.randolph.edu:56500/r	uiproduction/sl/inde	ex.htm		☆ 🕀
🕞 st	t-doc		- Search	Ŷ,	SEARCH RESULTS NAVIGATION FAVORITES ? Logout	
		DATATEL Colleague			No Active Context	
Frite			o-Close Context 🖓			
DOC	C - Docur	ment Codes DOCP	P - Document Para	agraphs	DPAR - Define Custom Paragraphs	
				Code	FA14HAWD	
			Desc	ription	Award Letter Notification	
				Office	FA - Financial Aid	
			Mei	rge File	PERSON	
			Reformatting	Option	······································	
			Financial A	id Year	2014	
_						
	1	Paragraph Text				
	_					
	2	Dear @FIRST.N/	AME,			
	3	 				
	4	 				
	5	Congratulations!	The Office of Fir	ancial A	Id and Veterans Affairs	
		6 wou	Id like to inform	you that	you have been awarded financial aid	
		7 for t	the 2014-2015 a	cademic	year. You may access your award letter by	B U
		8 com	pleting each of t	the steps	below.	
		9 <br< td=""><td>/></td><td></td><td></td><td>Rji.</td></br<>	/>			R ji.
		10 <br< td=""><td>/></td><td></td><td></td><td>「「「」「「」</td></br<>	/>			「「「」「「」
		11 <01>	,			
		Controller Custom Parag	raphs		Value 3/4	A (1)
6:29:13	3				My Screens	hot: 06-25-14 1

	idolph.edu:56500/uipro			ADITES	? Logout	1
st-doc	-	Search Q SEARCH RESULTS	FAV			_
				+ C		
Col	league		No Active Conte	rt		
		e Context •] (/ Save) (// Save All) (X (+		
	Codes DOCP - Do omment Screen	cument Paragraphs DPAR - Define Custom Par	agraphs		() ×	_
	Save	Cancel Imestamp	Find	Q Find Next		
	 	ons! The Office of Financial	Tid and Matanana 7	ffring		
		ons! The Office of Financial o inform you that you have be				
	for the 2014	-2015 academic year. You may				
	completing e	ach of the steps $below$				<) 10>
		Order	ed List op	en		
						Go
	Campus Crui dolph.edu"	ser at <a< td=""><td></td><td></td><td></td><td>href="h</td></a<>				href="h
	randolph.edu					<pre>target=</pre>
	-					Log
) campos Crui	ser and sele	ct the "Webadvisor" tab.				
ie "Students"	menu under	the Webadvisor tab.				Go
						Sel
'My Finalcial	Aid Award I	letter"				
'2014 - Year	2014" in the	drop down menu and click				Submit.
						Subiliter
						 br to
					- 1. T	





HTML Hyperlinks

The HTML <a> tag defines a hyperlink. A hyperlink (or link) is a word, group of words, or image that you can click on to jump to another document. When you move the cursor over a link in a web page, the arrow will turn into a little hand.

The most important attribute of the <a> element is the "href" attribute, which indicates the link's destination. By default, links will appear as follows in all browsers:

- An unvisited link is underlined and blue
- A visited link is underlined and purple
- An active link is underlined and red

The actual syntax, or tag, that you will is use is: LINK TEXT

Example: Randolph Community College

HTML Tags

Hyperlinks in a sentence:

<u>Syntax</u>: Thank you for attending this financial aid presentation! For more information, please visit our website at www.randolph.edu.

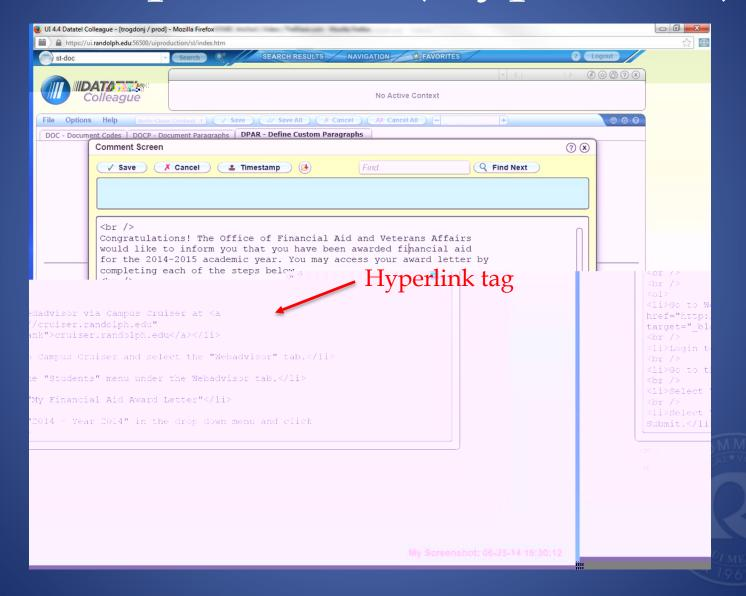
<u>Appears as</u>: Thank you for attending this financial aid presentation! For more information, please visit our website at <u>www.randolph.edu</u>.

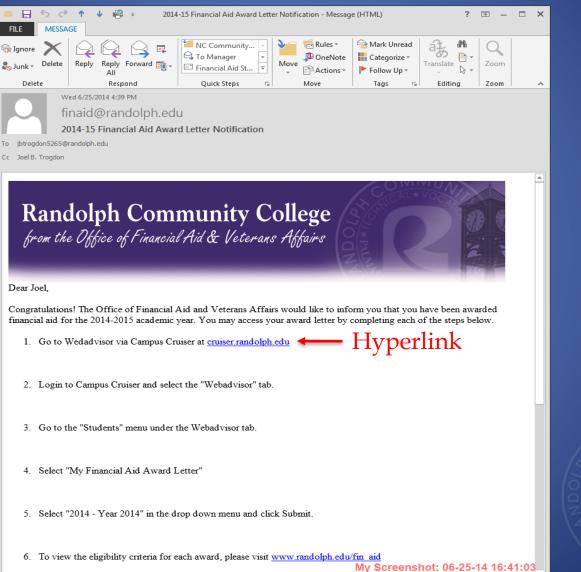


UI 4.4 Datatel Colleague - [trogdonj / prod]				
https://ui.randolph.edu:56500/uipro st-doc	eduction/sl/index.htm		? Logout	
- SPutt				
		No Active Context		
File Options Help Auto-Clos	se Context = 🗸 Save 🗸 Save All 🗶 Cancel	XX Cancel All - 120% - +	000	
DOC - Document Codes DOCP - Do	ocument Paragraphs			
Document Name :	FA14HAWD 14/15 Html Award Notif.			
Document Type :	EMAIL E-Mail Built From Doc Pa			
	Recalculate Paragraphs Yes			
Custom Paragra	phs	Position	Rules	
1 FA.T2.EMAIL Ser	nd to Both Email Types			
2 FAXXHRAN FAL	.ogo for RCC			
3 FA14HAWD Awa	rd Letter Notification			
4 FAXXHCON HTM	AL Confidentiality Closing			
5			R	
6		R 🚺	R	
7		R 🚺	R	
8		E 🚺	R	
9			R	
10			R	
11				
12			R	
			A ()	
				40.00.00
			My Screenshot: 06-25-14	4 16:28:03

MM UNIT ACOULTER

🕹 UI 4	.4 Datate	el Col	lleague - [tro	gdonj / prod] - Mozilla Firefe	ох	inter tan falazian Balafala	
	https	s://ui	randolph.edu	u :56500/uipro	duction/sl/inde	ex.htm		☆ 🕀
	st-doc				Search	Q°,	SEARCH RESULTS NAVIGATION FAVORITES ? Logout	
							× < Ø @ @ Ø X	
		D	ATATE olleagu	EL.			No Active Context	
		C	oneagu	ue				J
File	e Opi	irons	s 'Heip	Auto-Clo	se Context 👻		ave) (# 'Save'Alı) (* Cancel) (# Cancel Alı) (-1	· · · · · · · · · · · · · · · · · · ·
DC	DC - Do	ocum	ent Codes	DOCP - D	ocument Para	agraphs	DPAR - Define Custom Paragraphs	
						Code	FA14HAWD	
					Desc	ription	Award Letter Notification	
						1	FA - Financial Aid	
						-	PERSON	
				Re	formatting	Option	_	
					Financial A	id Year	2014	
- 1								
			Paragrapł	h Text				
	1	_						









Embedding an Image

In HTML, images are defined with the tag. The tag is empty, which means that it contains attributes only, and has no closing tag. To display an image on a page, you need to use the src attribute. (Src stands for "source".) The value of the src attribute is the URL of the image you want to display.

The actual syntax, or tag, that you will is use is:

Example:



Our Email Header is 790 pixels by 179 pixels. We have found that this fits in most email browsers.



Embedding an Image

The URL points to the location where the image is stored. An image named "header.jpg", located in the "images" directory on "www.randolph.edu" has the URL: http://www.randolph.edu/images/header.jpg

The browser displays the image where the tag occurs in the document. If you put an image tag between two paragraphs, the browser shows the first paragraph, then the image, and then the second paragraph.

The "Alt Attribute"

The required alt attribute specifies an alternate text for an image, if the image cannot be displayed. These are also used when "Screen Reader" programs read the text of your email to visually impaired students.

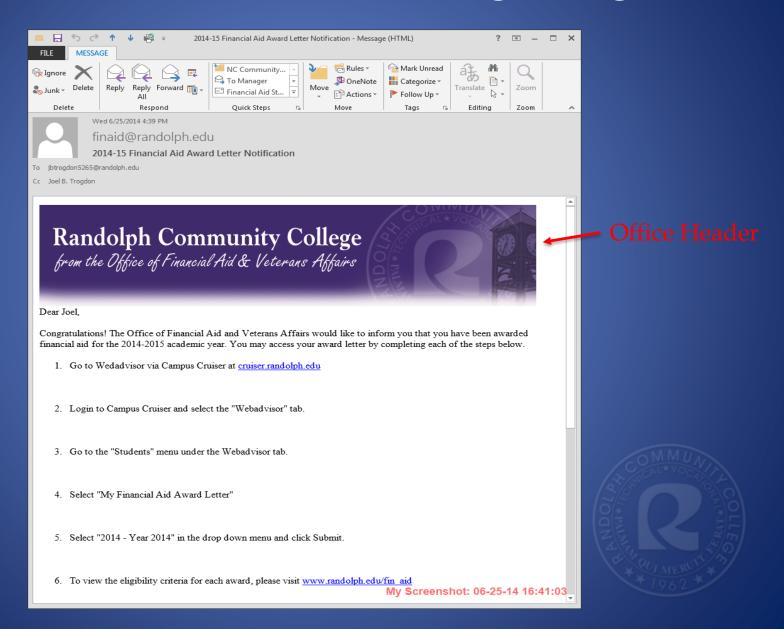
The value of the alt attribute is an author-defined text:

UI 4.4 Datatel Colleague - [trogdonj / prod]	- Mozilla Firefox	Taxy Tellances HolyTella			_ 0 <mark>X_</mark>
https://ui.randolph.edu:56500/uiproc	duction/sl/index.htm				合 🕀
🕞 st-doc 🔹	Search Q	SEARCH RESULTS NAVIGATION FAVORITES		? Logout	
			▼ <]		
Colleague		No Active Context			
Concugue					
	e Context 🔻 🗸 Save	💞 Save All) (X Cancel) (XX Cancel All) [-	- I +	© © ©	
DOC - Document Codes	511 JUL 10				
	FAI4HAWD				
	Description	14/15 Html Award Notif.	ן		
	Document Type	EMAIL E-Mail Built From Doc Paras	_	E	
		FA Financial Aid	•		
	Author				
	Receipt Numbers				
	History Type	C Code			
	Send Multiple				
	Print Day	D Daily •			
	Grouping Name				
	Print Actions	1		Ē	
	History Actions	1		E	
	Name/Addr Hierarchy	FA Financial Aid Hierarchy		Eq	
	Mail Type		•		
	Merge File	LTREQ	1		
		Paragraphs X 🔂	2		
		File Setup X			-
	Hardcopy Docum				2.14
					140
	E-Mail Docum	ent Options X	FA	Year 2014	
				A (5
				u (
			1	My Screenshot: 06-25	-14 16:27:56
				and the second	

	- Mozilla Firefox			
	Search C SEARCH RESULTS NAVIO		? Logout	12
		× <1	0000)
Colleague		No Active Context		-
		(1993) (1993) (1993)		J
	Context =	XX Cancel All - 120% +	© © ©	
and the Owner	FA14HAWD 14/15 Html Award Notif.			
Document Type :	EMAIL E-Mail Built From Doc Pa			
				-
	Recalculate Paragraphs Yes			
Custom Paragra	phs nd to Both Email Types	Position	Rules	
1 FA-T2-EMAIL Sei				
	rd Letter Notification	E 1 E 1 E 1 E 1 E 1 E 1 E 1 E 1 E 1 E 1 E 1 E 1 E 1 E 1 E 1 E 1 E 1		
	IL Confidentiality Closing			
5				
6				
7				
8				
9			R	
10				
11			R	
12		B, 🚺	R	
			A ())
			My Screenshot: 06-25-1	14 16:28:0

	<u>(1)</u>
MDATATEL No Active Context	
colleague	
File Options Help Auto-Close Context * 🗸 Save 📈 Save All 💢 Cancel 🤉 🗱 Cancel All 📜 120% [[]+)	
DOC - Document Codes DOCP - Document Paragraphs DPAR - Define Custom Paragraphs	_
Code FAXXHRAN	
Description FA Logo for RCC	
Office FA - Financial Aid	
Merge File	
Reformatting Option	
Financial Aid Year	
Paragraph Text	
1 <body></body>	_
2 <div id="header"><img< td=""><td></td></img<></div>	
3 src="http://www.randolph.edu/file_uploads/jbtrogdon/FAheader11_12.jpg	
4 "att="Randolph Community College"/>	
5	
8	
9	
10	
Controller Custom Paragraphs Value 2/4	
My Screenshot: 06-25-14	4 17:48:03

WA 4. Datatak Collarasyon & Toodooin for parting Marilla Simferica	
https://ui.randolph.edu.56500/uiproduction/sl/index.htm	🟫 🖸 🚭
st-doc - Search & SEARCH RESULTS NAVIGATION SEAVORITES ? Logout	
Colleague No Active Context	
File Options Help Auto-Close Context * X Save All X Cancel All +	
DOC - Document Codes DOCP - Document Paragraphs DPAR - Define Custom Paragraphs Comment Screen ⑦ ⑧	
Save X Cancel Timestamp (3) Find Q Find Next	
<pre><body></body></pre>	
ile uploads/ibtrogdon/FAheaderI1 12. jpg	
ile uploads/jbtrogdon/FAheader11 12.jpg src="http://www.randd" "alt="Randolph_Community_College".	
E S	
Tog to ombod on image	
Tag to embed an image	
	MMIL
	AL*VOO
	- Al
My Screenshot: 06-25-14 17:48:12	mar and
	OT MERO





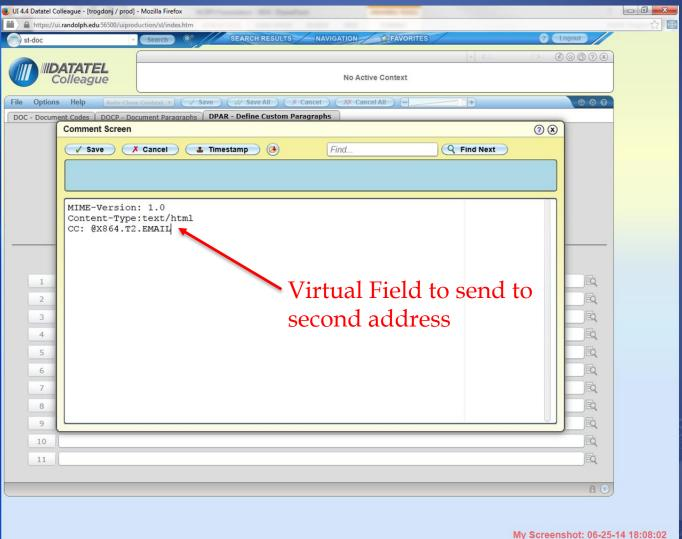
- Ellucian's Colleague system has the ability to send emails to more than one email address.
- The default setup is to send communications to one email address.
 - This is determined by the Name/Address Hierarchy that you have chosen on the DOC mnemonic
- To send emails to more than one email address, you simply need to create a virtual field that calls in the secondary address and colleague will "carbon copy" your communication to that address.

UI 4.4 Datatel Colleague - [trogdonj / prod]	- Mozilla Firefox	van fulfassan Balkfala			
https://ui.randolph.edu:56500/uiproc	duction/sl/index.htm				☆ 🖽
st-doc 🔻	Search Q	SEARCH RESULTS NAVIGATION SAVORITES	an an	? Logout	
			▼ <]		
Colleague		No Active Context			
File Options Help Auto-Close DOC - Document Codes	e Context 🔻 🗸 Save	V Save All Cancel XX Cancel All	-11+	6 6 7	
Dor Dor Mit Name :	FA14HAWD				
					-
	Description	14/15 Html Award Notif.			
	Document Type	EMAIL E-Mail Built From Doc Paras		E	
	Office Code	FA Financial Aid	•		
	Author				
	Receipt Numbers		- 10 VE2		
	History Type	C Code			
	Send Multiple	Yes			
	Print Day				
	Grouping Name				
	Print Actions			E	
	History Actions				
		FA Financial Aid Hierarchy			
	Mail Type				
	Merge File		J		
		Paragraphs 🗙 🗟			
	Documen	t File Setup X 🗟			5
	Hardcopy Docum	ent Options			
	E-Mail Docum	ent Options 🗙 🗟	F	A Year 2014	
				A	
				My Saraanabati 06.05	14 46:27:56
				My Screenshot: 06-25	14 10:27:50

🥑 UI 4.4 Datatel Colleague - [trogdonj / prod]	- Mozilla Firefox			_ 0 <mark>_ X</mark>
https://ui.randolph.edu:56500/uiprod				☆ 🕀
🗊 st-doc 🔹	Search Q SEARCH RESULTS NAVI	GATION	? Logout	
		* <		
Colleague		No Active Context		
File Options Help Auto-Close	⊂ Context ▼	(XX Cancel All) (- 120%) +	0 8 0	
	ocument Paragraphs			
Document Name : F	FA14HAWD 14/15 Html Award Notif.			
Document Type : E	EMAIL E-Mail Built From Doc Pa			
A .	Recalculate Paragraphs Yes			
Custom Paragrap	A00403	Position	Rules	
FA.T2.EMAIL Sen	nd to Both Email Types			
2 FAXXHRAN FA LO	ogo for RCC		<u> </u>	
3 FA14HAWD Awar	d Letter Notification			
4 FAXXHCON HTM	IL Confidentiality Closing		Ē	
5			E	
6		R 🚺	R	
7			R	
8		🔁	R	
9		R 🚺		
10				
11			R	
12		E T	E	
			A ()	
			My Screenshot: 06-25-1	4 16-28-03
			my acreenshot. 00-23-1	4 10.20.03

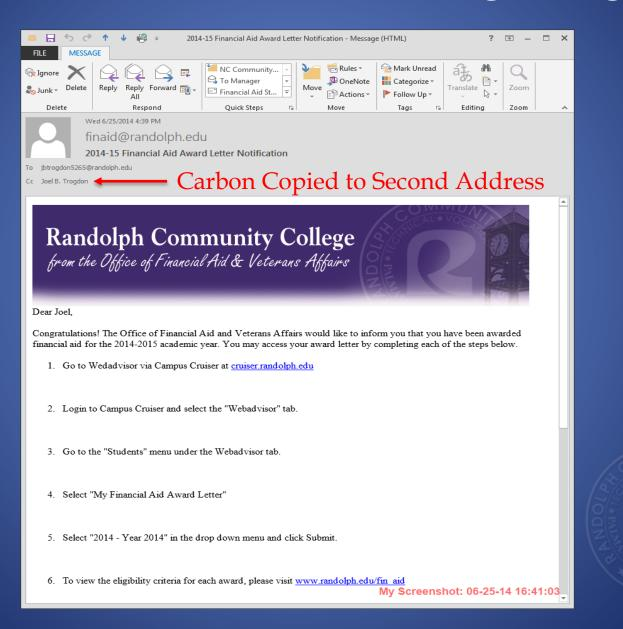


UI 4.4 Datatel Colleague - [trogdonj / prod] - Mozilla Firefox	
https://ui.randolph.edu:56500/uiproduction/sl/index.htm	
Search C SEARCH RESULTS NAVIGATION FAVORITES ? Logout	
No Active Context	
File Options Help Auto-Close Context V Save All X Cancel X Cancel All -	
DOC - Document Codes DOCP - Document Paragraphs DPAR - Define Custom Paragraphs	
Code FA.T2.EMAIL	
Description Send to Both Email Types	
Office FA - Financial Aid	
Merge File PERSON	
Reformatting Option	
Financial Aid Year	
Paragraph Text	
1 MIME-Version: 1.0	
2 Content Type:text/html	
3 CC: @X864.T2.EMAIL	
4	
5	
6	
7	
8	
۹ (۹	
Controller Custom Paragraphs Value 1/4	
My Screenshot: 06-25-	14 18:07:57



M MUNICACIONE


😻 UI 4.4 Datatel Colleague - [trogdonj / prod] - Mo	zilla Firefox	10.001	sense IN hashes more the		
https://ui.randolph.edu:56500/uiproducti	on/sl/index.htm			☆ 🕀	
🕞 st-rdvf 🔹 🗸	Search 🤇		SEARCH RESULTS NAVIGATION FAVORITES ? Logout		
			No Active Context		
File Options Help Auto-Close Co	ntext 🔻 🗸 🗸	Save	W Save All X Cancel All - +		
RDVF - Computed Columns Inquiry					
		X864	.T2.EMAIL		
Created On : 03/24/14			Changed On : 03/24/14		
Created By : DATATEL			Changed By : DATATEL		
	Purpose	1	Send email to both email address types		
		2	R.		
Virtual Field Basic Code					
1 SUBR("S.GET.EMAIL.ADI	ORESS","P",@)(D)	E E		
2			E.		
· · · · · · · · · · · · · · · · · · ·					
File	e Name PE	RSON			
Dictionary	y Name X86	4.T2.EN	IAIL		
	ay Size	30			
	fication LLe				
		at			
Conversion					
Report					
Outpu	it Mask				
Single/Mult	i Value SS	ngle Va	ue		
Asso	ociation		Subroutine Definition 🗙 🗟		
Controller Purpose Value 1/1 A U					
			My Screenshot: 06-25-	14 18:08:30	



What You Need to Get Started

- IT requirements and settings should already be in place at your college
- Office Logo created by marketing, and uploaded to college server
- Some HTML knowledge

 I like the "HTML for Dummies" books!







Questions?



Thank you!

