


ELECTRICAL WIRING TRAINER









H-EWT-100 ELECTRICAL WIRING TRAINER

The Hampden Model H-EWT-100 Electrical Wiring Trainer provides the student with a hands on trainer for single and three phase wiring. The student will learn the necessary methods of running conduit, pulling wire and making final connections.

The Hampden Model H-EWT-100 Electrical Wiring Trainer consists of a four sided frame that students use to run wire and make electrical connections. Once they complete the installation the unit can be run to test out the circuit.

Mobile Frame

2" Square mechanical steel tubing finished in black satin enamel. Provided with four (4) swivel casters, two (2) with brakes. A 4" x 4" wiring duct is run along each side of the frame. Includes wire,

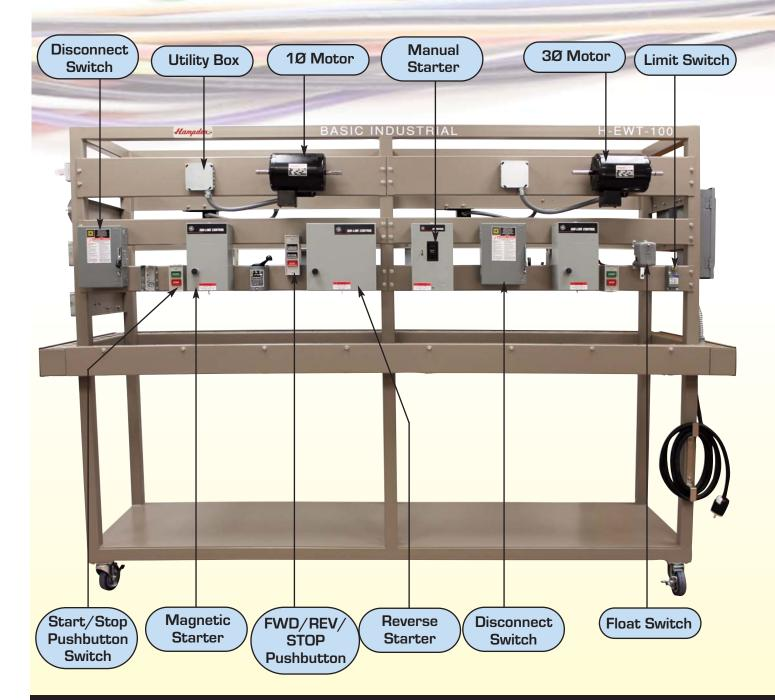
conduit and necessary fittings.


Residential Section

- · Single phase motor
- Manual starter
- Start/Stop pushbutton station
- 2-Pole magnetic starter
- · Reverse drum switch
- Disconnect switch
- Three phase motor

- · 3-Pole manual starter
- · Start/Stop pushbutton station
- 3-Pole magnetic starter
- Safety switch
- · Limit switch
- Lever switch Float switch

- **Industrial Section**
- Three phase motor
- 3-Pole reversing starter
- Forward/Reverse/Stop pushbutton station
- Safety switch
- Three phase motor
- Variable frequency drive
- Safety switch





Standard Products...Designed to Meet Your Growing Needs!


Main Section

- 5 Conductor power cord
- · Single phase disconnect
- · Three phase disconnect

Electrical Section

- · Load center
- Duplex receptacle • 240VAC receptacle
- CFL light
- SPST switch (3)

· Fluorescent light



Experimentation

Exercise 1	Residentail Wiring	Exercise 3C	Wiring A Magnetic Starter to A 3Ø Motor
Exercise 1A	Wiring to the Residential Circuit Breaker Panel	Exercise 3C (a) Adding A Limit Switch in Series with The
Exercise 1B	Powering the Overhead Light	Magnetic Starter Coil	
Exercise 1C	Installing and Powering a Standard Light	Exercise 3C (b) Adding a Float Switch in Series with The	
Exercise 1D	Installing and Wiring Receptacles	Magnetic Starter Coil	
Exercise 2	Single Phase Motor Starter	Exercise 4	Three Phase Reversing Starters
Exercise 2A	Providing Power to the Area	Exercise 4A	Bringing 3Ø Power to The Reversing Starters
Exercise 2B	Manual Starters	Exercise 4B	Wiring A Manual Reversing Starter to A 3Ø Motor
Exercise 2C	Using The Drum Switch as A Manual Reversing	Exercise 4C	Wiring A Magnetic Starter to A 3Ø Motor
	Starter	Exercise 5	Controlling Motor Speed with a Variable
Exercise 2D	Magnetic Starters		Frequency Drive
Exercise 2E	Magnetic Reversing Starters	Exercise 5A	Bringing Power to The Variable Speed Motor
Exercise 3	Three Phase Motor Starters		Section
Exercise 3A	Bringing Power to The Industrial Site	Exercise 5B	Wiring A VFD to Vary The Speed of A Motor
Exercise 3B	Wiring A Manual Starter to A 30 Motor		



Hampden is committed to providing industry-leading technology.

For the latest from Hampden, visit our home page at http://www.hampden.com or e-mail us at sales@hampden.com

