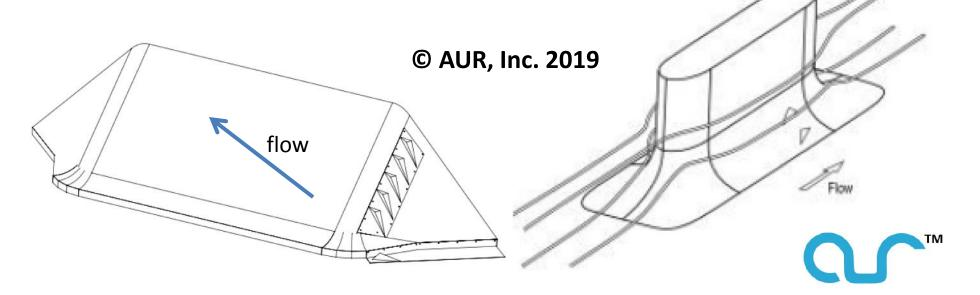
Case Studies of Bridge Failure due to Scour and Prevention of Future Failures

Roger L. Simpson, Ph.D., P.E.¹ and Gwibo Byun, Ph.D.² IBC 19-04

¹ President AUR, Inc. <u>rogersimpson@aurinc.com</u> (540)-961-3005 ²gwibo@aurinc.com (540)-553-5139

www.noscour.com



Introduction and Background of Dr. Simpson

 An internationally recognized fluid dynamics researcher, inventor, and author on vortex producing "juncture flows", such as those that occur in bodies of water around hydraulic structures such as bridge piers and abutments, and surface roughness effects on flow. Past President & Fellow AIAA; Fellow ASME, M. ASCE.
Currently a consultant and advisor to NASA on <u>reducing adverse aspects of</u> "juncture flows" between airplane wings and a fuselage.

➢ For over 30 years his US Navy sponsored research at Virginia Tech, where he was the Jack E. Cowling Professor of Aerospace and Ocean Engineering, provided much data for the prevention of acoustic noise producing vortices on submarines.
➢ Over the last years, he has applied this fluid dynamics background to designing and testing the scouring-vortex preventing streamlined fairings scAUR[™] for bridge piers and abutments.

➢ Novel tetrahedral vortex generators VorGAUR[™] create counter-rotating vortices that oppose the effects of scouring vortices & prevent debris collection.

Three US patents have been awarded.

Model and full-scale tests under the sponsorship of the National Co-operative Highway Research Program (NCHRP-IDEA Report 162) have proven these designs.

➢Cost-effective stainless steel retrofits for existing bridges and concrete forms for new bridges are available for various bridge and river-bed situations.

<u> US Bridges Over Water – Big Scour Problem</u>

 80% of failures are due to scour often during floods and peak flow events (Lin et al. 2013; Flint et al.)
Over 70% NOT designed for scour (Flint et al. 2017)
20,904 out of 484,500 are "scour critical" (Hunt 2009)
Existing bridges more likely to fail due to climate and land use changes (Flint et al. 2017)
<1851 1851-1901 1901-1951 1951-1991 1991-2001 2001-2011 > 2011

Fig. 1. (Color) Continental U.S. bridges over water by construction year; approximately 370,000 of 504,000 were built before 1991, when new scour design provisions were adopted (range: 1697–2011; median: 1973) (data from FHWA 2012)

Madeleine M. Flint et al. 2017 Historical Analysis of Hydraulic Bridge Collapses in the Continental United States, ASCE Journal of Infrastructure Systems, 2017, 23(3): -1--1 © ASCE, ISSN 1076-0342.

Outline of Topics

Here two case studies of bridge failures due to scour show that <u>scouring-vortex-preventing designs</u> would have prevented the scour failures and will prevent future failures at all flow speeds.

- Failure of the Schoharie Creek Bridge
- > The Loon Mountain Bridge Abutment Failure
- The Nature of Scour
- ➢ Proven Features of ScAUR[™] that Prevent Scouring Vortices
- ➢ Application of ScAUR[™] And VorGAUR[™] Products to the Schoharie Creek Bridge
- ➢ Application of ScAUR[™] and VorGAUR[™] Products to the Loon Mountain Abutment
- ➤ Cost of the Bridge Failures and Cost-effective ScAURTM and VorGAURTM Products
- Conclusions

MOTIVATION - Avoid Future Bridge Failures due to Scour






Photo from Introduction to Sediment Transport Modeling Using HEC-RAS by Marty Teal, ASCE Continuing Education Course, AWI031414

τм

Failure of the Schoharie Creek Bridge, NY State Thruway, April 5, 1987




Photo by Sid Brown, <u>https://dailygazette.com/article/</u>2017/04/04/ thruway-bridge-collapse-of-1987-it-sounded-like-a-bomb-going-off Wikipedia https://en.wikipedia.org/wiki/ Schoharie_Creek _Bridge_collapse)

- Stream flooded from high April 1987 rainfall and snow melt.
- Normal 6 foot water depths rose to 25 feet third highest in recorded history.
- The high flood speed (15 fps) created an approximately 10 foot deep by 30 foot wide scour hole around Pier 3.
- Two 60-foot sections of the 540-foot-long bridge fell 110 feet into the creek.
- Five vehicles fell into the creek and ten occupants died.



Simple

Causes of the Schoharie Creek Bridge Failure

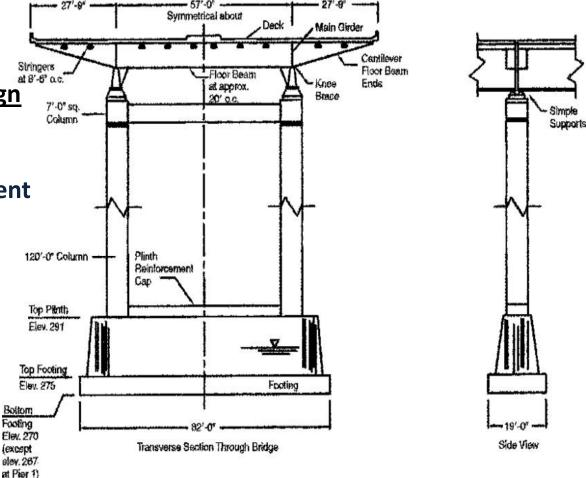
A number of design and maintenance deficiencies Flood velocity was higher than anticipated in the original design

Piers supported by spread footings with limited embedment into the riverbed.

Spread footing under Pier 3 rested on highly erodible soils (i.e. layers of gravel, sand, and silt) and backfill

Inadequate "riprap" rock protection

Inadequate inspection and maintenance.



Sections showing the Schoharie Creek Bridge pier supported on a spread footing . From NTSB, 1988.

Other Aggravating Factors in the Schoharie Creek Bridge Failure

- Debris accelerated the downward scouring flow.
- Berms increased the floodwater speed under the bridge.
- A high hydraulic gradient formed between upstream and downstream in the spring.
- Insufficient design of the bridge structure for scour conditions:
 > The superstructure bearings allowed for the uplift and slide of the superstructure from the piers;
 >Simple spans without any redundancy were utilized;
 > The lightly reinforced concrete piers

>> The lightly reinforced concrete piers had limited ductility;



photo credit: U.S. Department of the Interior, U.S. Geological Survey

>> Deficient plinth reinforcement resulted in sudden cracking of the plinth instead of a hinging failure.

Some Observations and Practical Tips for Assessing the Potential for Scour and Catastrophic Bridge Failure

> No earlier bridge pier and abutment footing or foundation design prevents scouring vortices.

Designs should be based on extreme events.

Use the physical understanding of flood processes and situations, not just statistical probabilities from past experiments, codes, and events.



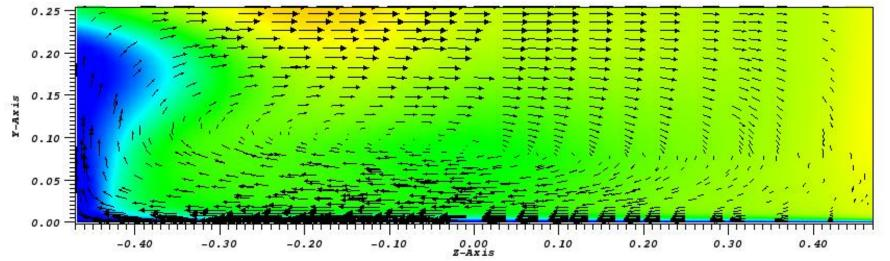
<u>Piers and Abutments downstream of river turns and bends are particularly</u> <u>susceptible to scour</u> High velocity surface water hits outer bank, moves to the bottom of the river and scours hydraulic structures – <u>modify scAUR[™] shape to account for swirl</u>.

Mean flow stream-wise vortices are produced after a river bend. <u>CFD by AUR, Inc.</u>



Outer radius

ТΜ



The Loon Mountain Bridge Abutment Failure

In August 2011 high water due to Tropical Storm Irene washed out an abutment of the Loon Mountain, New Hampshire Bridge.

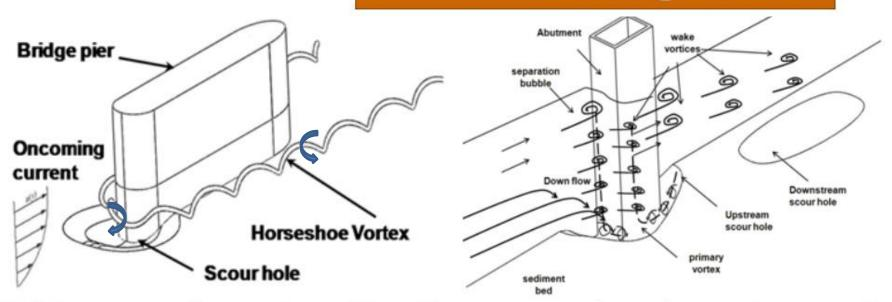
This bridge abutment was on the outer bank in a bend in the river, so swirling flow brought high velocity water into the outer river bank, causing quick erosion and loss of soil and rock under the concrete part of the abutment.





Causes of Bridge Scour

TM

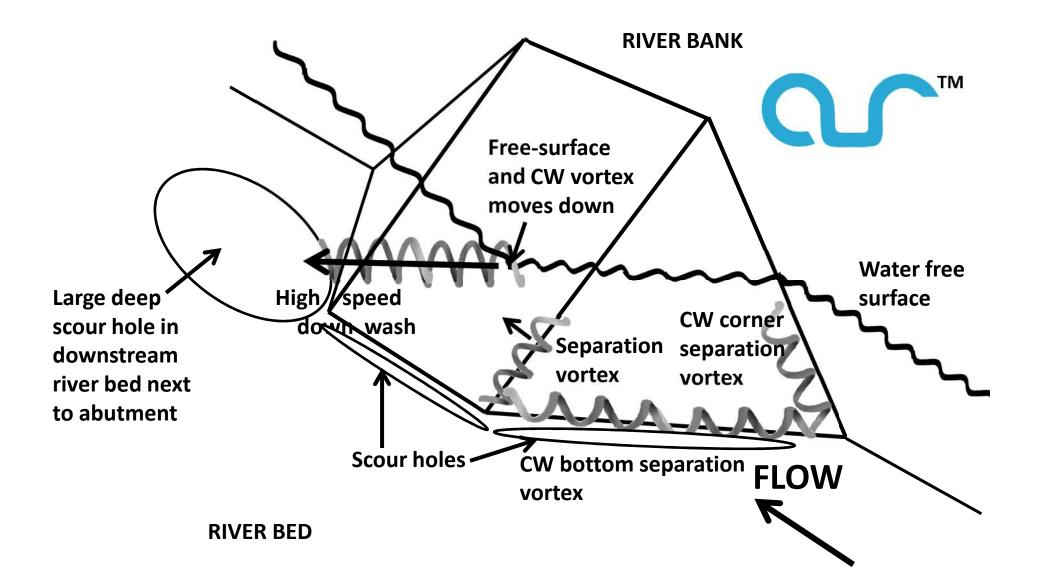


Bridge scour is produced by discrete vortices formed around unprotected piers (left above) and abutments (right). Many near catastrophes and loss of life have occurred, as shown in examples **LIKE TORNADOS - VORTEX STRETCHING INCREASES VELOCITY** $V_2 = V_1(A_1/A_2)^{1/2} = \Gamma/(\pi d_2) = Strength of Vortex/(Perimeter of Vortex)$

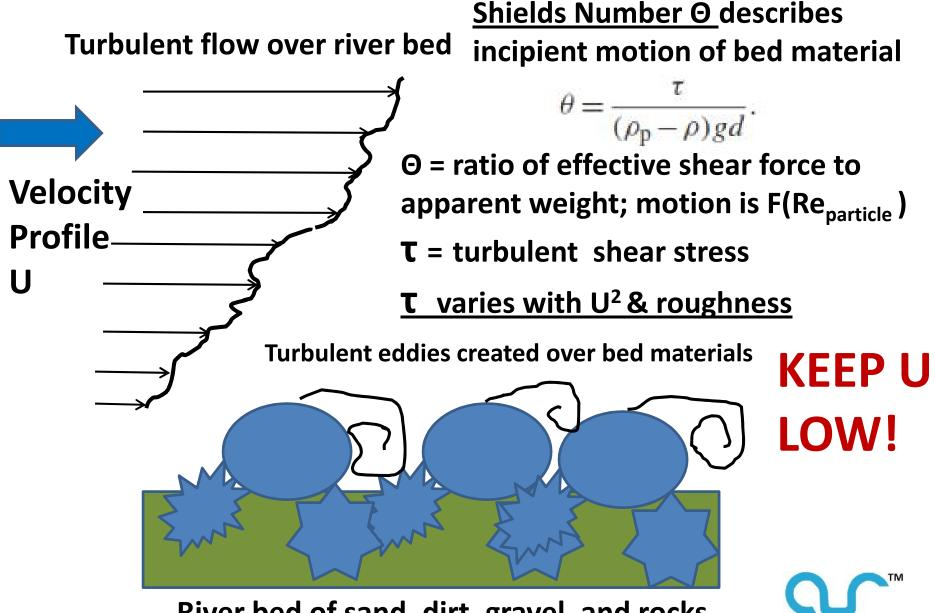
 V_1 , V_2 rotational velocity components of vortex A_1 , A_2 cross-sectional area of vortex diameter d of vortex.

www.noscour.com

Spill-through abutment without scour countermeasures



Fundamental Mechanism of Scour on River Bed



River bed of sand, dirt, gravel, and rocks

What Can Be Done to Prevent Scouring Vortices??

Which bridge pier and abutment features cause vortices that

<u>cause scour?</u> Surfaces that cause discrete vortices that cause

higher velocity water to move down to the bottom of the river.

- > The more blunt the nose of a pier or abutment, the greater the downflow and the stronger the vortex and the scouring.
- > Vortex strength scales on the approach velocity U and the width w of the pier. Vortex strength varies like Uw.
- Stretching of vortices due to contraction of the flow intensifies the velocities in the vortex, thus causing more scour.

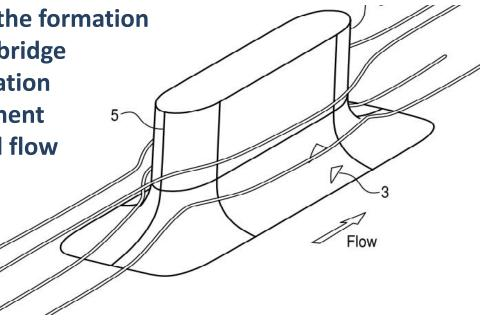
Simpson, R. L., 2001, "Junction Flows," Annual. Rev. Fluid Mech., Vol. 33, pp. 415–43.

What can be done to prevent vortices that cause scour? Use (1) surface shapes that prevent the formation of discrete scouring vortices and (2) tetrahedral vortex generators that cause the higher velocity flow to stay on top of the river and counteract the scouring vortices.

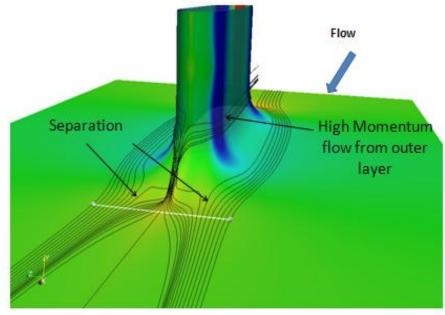


Proven Features of scAUR[™] that Prevent Scouring Vortices

The patented scAUR[™] design prevents the formation of highly coherent vortices around the bridge pier or abutment and reduces 3D separation downstream of the bridge pier or abutment 5 with the help of the VorGAUR[™] vortical flow separation control. Proven at full-scale by the NCHRP-IDEA-162 tests.



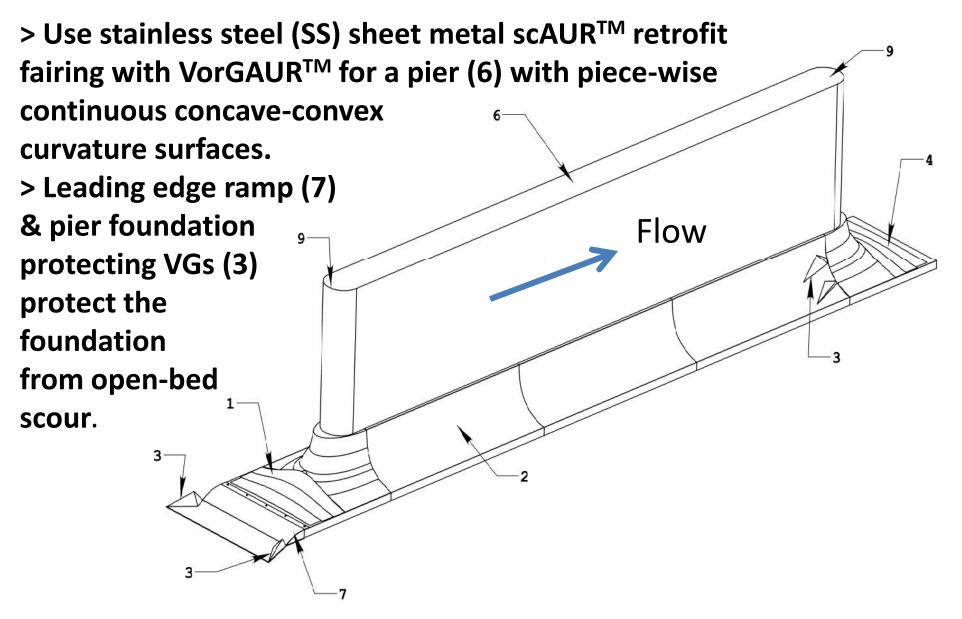
Low Reynolds Number Case - Near wall streamlines pass three X/t = 7.24 and Y/t = 0.013



Streamlines around a scAUR[™] fairing around a pier (5) with VorGAUR[™] vortex generators (3) that produce no scouring vortices.



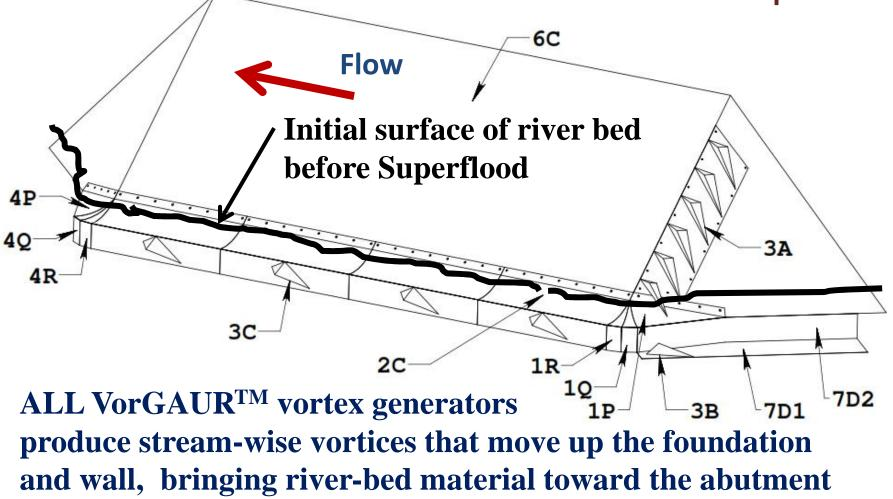
<u>Application of ScAUR[™] and VorGAUR[™] Products</u> <u>to the Schoharie Creek Bridge</u>



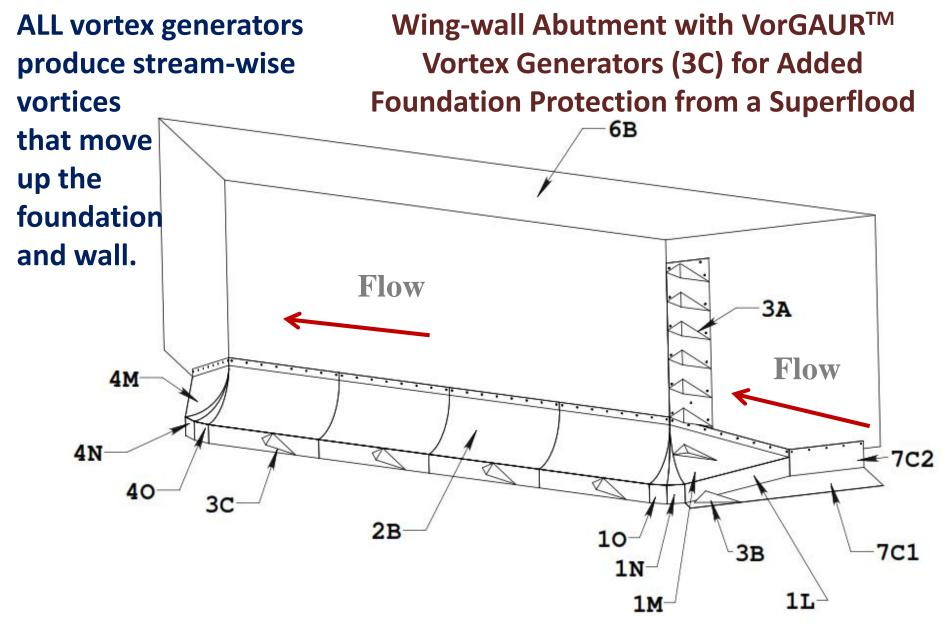
Application of scAUR[™] and VorGAUR[™] SS Products to the Loon Mountain Abutment



Spill-through Abutment with VorGAUR[™] Vortex Generators (3C) for Added Foundation Protection from a Superflood



Application of scAUR[™] and VorGAUR[™] SS Products to the Loon Mountain Abutment



Permanent Solution: scAURTM and VorGAURTM Products

Modular Stainless Steel (SS) Retrofits for Existing Bridges Greatly extends bridge life! Modules quick and easy to install.

Flow



Example stainless steel scAURTM retrofit (black) for a 45° wingwall abutment. Note SS vortex generators.

Ramp and VorGAURTM vortex generator bring open-bed scour material toward a pier



Pre-fabricated interlocking modules permit quick and exact assembly and preserve the scAURTM shape

Example stainless steel scAURTM retrofit

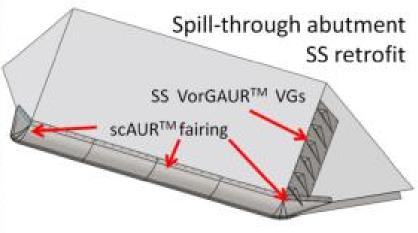
(black) for a pier.

VorGAUR[™] vortex generators create CW vortices that

bring low-speed flow up to prevent scour.

Flow

TM



Cost of the Bridge Failures and Cost-effective Manufacturing and Installation of scAUR[™] and VorGAUR[™] Products

For the <u>Schoharie Creek Bridge</u> collapse, the estimated cost of the disaster and recovery was at least <u>\$45M</u>. Of the <u>\$42M</u> in civil lawsuits, at least <u>\$10M</u> was awarded. For <u>about \$250K in 1987 or</u> <u>0.45% of what was eventually spent, both piers could have been</u> protected permanently from scouring vortices for all water flow <u>speeds</u>. (Details on low manufacturing costs by Simpson and Byun*)

For the Loon Mountain Bridge abutment collapse, about <u>\$8M</u> was spent on temporary repairs and a new replacement bridge. It would have cost about <u>\$71K</u> in 2011 to install stainless steel retrofit scAUR[™] with VorGAUR[™] components PRIOR to the collapse. <u>Thus,</u> for less than 0.9% of what was spent after the abutment collapse, the abutment could have been permanently protected from scouring vortices for all water speeds.

* Simpson, R.L. and Byun, G. IBC 17-89 "Low Cost Scour Preventing Fairings for Bridges"

Conclusions

> Many bridges over water are susceptible to scour of supporting rocks and soil by vortices created at the structure during peak flow events such as floods.

> scAUR[™] with VorGAUR[™] designs and components prevent the formation of scouring vortices for all flow speeds.

> In every case of failure, expenditure of a small amount prior to the failure would have saved 100 times or more funds for a recovery. This, of course, does not include the loss of life that may occur by the failure.

Conclusions (Cont.)

> Designs for various types of piers, footings, abutments, angles of attack, river swirl, and bed conditions have been tested at model scale and some at full scale and <u>show no scouring vortices</u>.

> Computational fluid dynamic (CFD) studies show that no scouring vortices are produced.

> Other advantages of these designs are: much lower present value of all costs, lower river levels and flow blockage, lower possibility for debris and ice buildup, and greater protection of piers and abutments against impact loads. Contact Us for More Information About Other Cases or If You Have Questions

> Roger L. Simpson, Ph.D., P.E. President, AUR, Inc. <u>rogersimpson@aurinc.com</u> (540)-961-3005 www.noscour.com

Backup and Other Slides

Current Scour Prediction Methodologies

> Traditional hydraulics methods: one-dimensional continuity,

momentum and energy equations. <u>Use mean flow values</u>. In some cases, 2D calculations are used.

> Some approximate estimates of the frictional resistance in the river is made for the type of river bottom observed.

> The approach in HEC 18 and HEC 29 is to correlate laboratory data for scour depth to obtain correction factors, which are up to 50% off.

<u>Computational Fluid Dynamics (CFD) - AUR Approach - More</u> <u>Reliable Answers for a Specific Bridge</u>

- Three-dimensional shape of the river bed with the surface roughness dimensions described. Three-dimensional inflow to the river at least 10 river widths upstream.
- Use a proven three-dimensional Navier-Stokes code

Turbulence model (V2F, for example, used by AUR, Inc.). Surface roughness model on how roughness affects the turbulent flow. More expensive to gather all of the needed information and run code.

One still needs to implement a lasting remedy!!



Temporary Countermeasures and Liability

- <u>**Rip rap countermeasures are not acceptable design elements for new bridges** (HEC 23, subsection 2.1.1, also, e.g. VA DOT Drainage Manual, subsection 12.3.2)</u>
- <u>To avoid liability risk to engineers and bridge owners</u>, new bridges must be drastically over-designed to withstand up to 500-year superfloods, assuming that all sediment is removed from the 'scour prism' at that flow rate. (HEC 23: 2.1.1)
- scAUR[™] products avoid liability risk by eliminating or drastically diminishing the scour prism, <u>reducing the cost</u> of new bridge engineering and construction
- Eliminating or drastically diminishing the scour prism GREATLY reduces the probability of failure, by the tenets of catastrophic risk theory.

PERMANENT COST-EFFECTIVE SOLUTION

- Through many years of design and testing, streamlined scAUR[™] fairings with vorGAUR[™] counter-rotating vortex generators that <u>PREVENT</u> <u>THE VORTICES THAT CAUSE SCOUR ARE AVAILABLE</u> <u>FOR INSTALLATION .</u>
- 2. Save up to 90% of current scour-countermeasuresrelated expenses over the life of a bridge.
- 3. Proven <u>prevention of scour</u> in laboratory and fullscale testing for many configurations for piers and abutments, including flows up to 45 degrees angle of attack, bridges downstream of river bends and swirling flows, narrow passages, flows with open bed scour.
- 4. US Patents 8348553, 8434723, and 9453319.

Numerous Applications of scAUR[™] with VorGAUR[™]

Use (1) surface shapes that prevent the formation of discrete scouring vortices and (2) tetrahedral vortex generators that cause the higher velocity flow to stay on top of the river and counteract the scouring vortices. (3) Save up to 90% of current scour-countermeasures-related expenses over the life of

- a bridge. (4) Retrofits for existing cases and forms for new construction.
- 1. <u>Piers</u> of <u>all designs</u> +/- 45 degrees angle of attack.
- 2. <u>Piers</u> with "dogleg" for greater angles of attack.
- 3. <u>Piers</u> downstream of river bends with swirl.
- 4. Isolated and groups of **Pilings**.
- 5. <u>Spill-through</u> and <u>Wing-wall abutments</u> with surface vortex control and foundation protection vortex generators at angles of attack and with swirl.
- 6. All cases above with narrow passages and/or open bed scour.
- 7. NEW Prevent damage of underwater utility components.
- 8. NEW Prevention of bedrock scour under piers, seals, and abutments.


тм

See <u>www.noscour.com</u>

Contacts: <u>aur@aurinc.com</u>; 540-961-3005; FAX 866-223-8673

Permanent Solution: scAURTM and VorGAURTM Products

Based on aero/hydrodynamic design concepts, scAURTM and VorGAURTM products prevent the discrete vortices that cause scour. Extensive computer modeling and model and full-scale testing have proven these products. TM




Other Features of scAURTM and VorGAURTM

- 1. Much lower present value of present and future scour mitigation costs as compared to other approaches.
- Lower drag force, flow blockage, water level, and over-topping frequencies on bridges during flood conditions, any water level or inflow turbulence level.
- 3. Debris accumulation prevention and pier and abutment protection from impact loads because of the streamlined flow without a horseshoe vortex, which deflects objects and debris away from the underwater structure.
- 4. High quality proven-technology prefabricated stainless steel or cast concrete components for quality control and rapid installation.
- 5. More stability for the soil and rocks surrounding the piers and abutments.
- 6. 100 year or more lifetimes and longer bridge life.

No Scour During Full-scale Tests

<u>Full-scale Tests</u>: Photo of the AUR full-scale scAURTM with VorGAURTM pier model in the University of Iowa Institute of Hydraulic Research (IIHR) Environmental Flume Facility (EFF).

5/21/2013 Final setup in IIHR EFF 2nd pitot static probe for flow velocity between the pier model and the flume side wall 6" below water surface 3' upstream from the front fairing



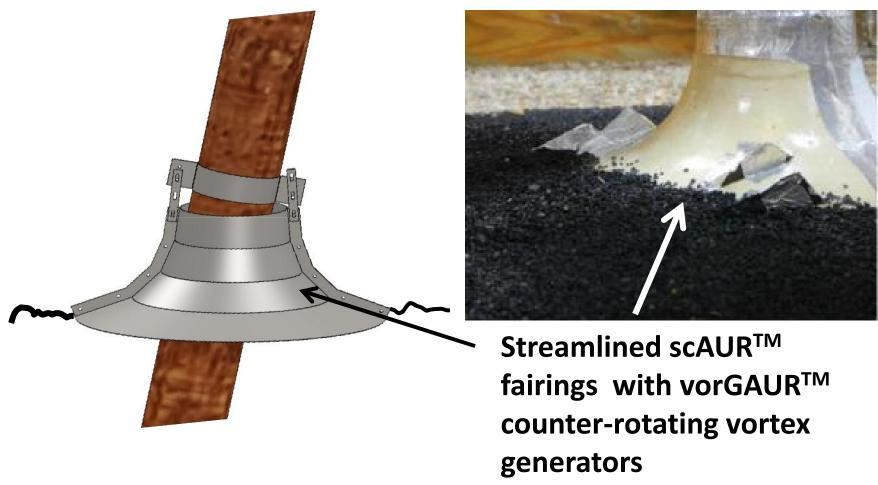
NCHRP-IDEA Supported Tests

Pitot static probe for freestream velocity 6" below water surface 3' upstream from the front fairing flume centerline

View from upstream

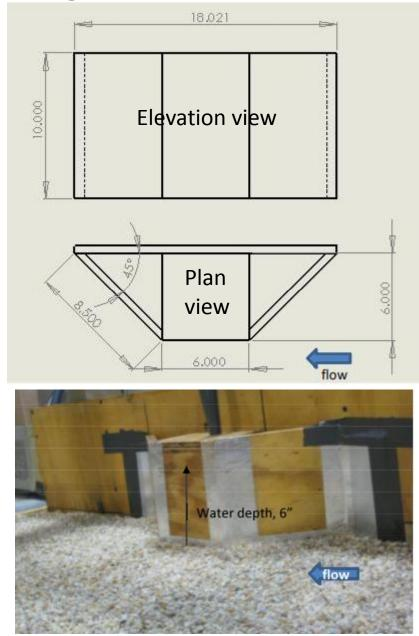



Case 48



Proven principle of scour research – if it does not scour at model scale, it does not scour at full scale for the same sediment size


Wing-Wall Abutment - Case 17 – no scour protection





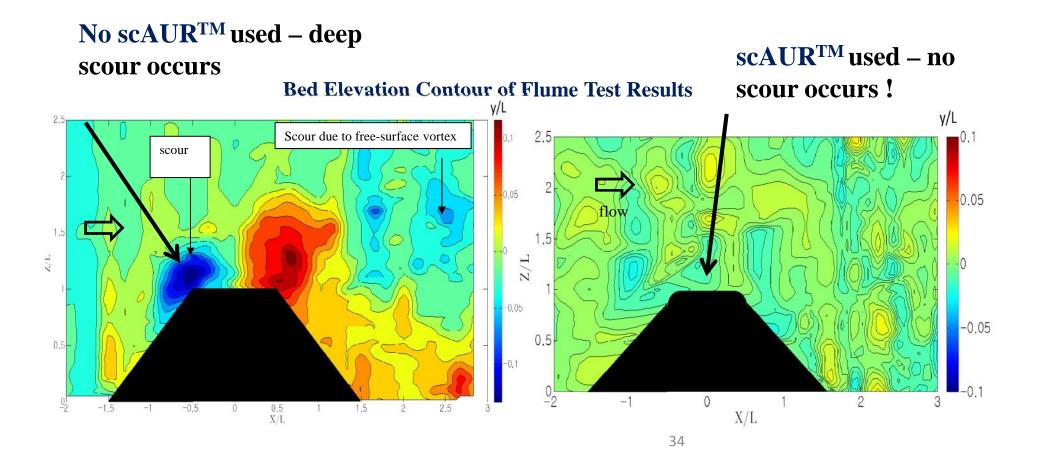
TM

Free-surface vortex ; scour hole shown below



Flume test results of a scAURTM model as a <u>wing-wall</u> <u>bridge abutment</u> scour countermeasure


•The results demonstrate that with the scAURTM fairing and VorGAURTM devices around the abutment, the upstream scour hole is <u>prevented</u> and the downstream scour hole is negligible.



Surface oilflow results for Case #20 (scAURTM modified wing-wall abutment with VGs).



 > Oilflow technique used at the US Navy's David Taylor Model Basin determines local surface skin friction mean direction; some yellow oil flows downstream in a local flow direction, which is observed against the black surface.
> scAURTM and VorGAURTM bring lower velocity flow up from the flume bottom and prevent the scour around the bottom of the abutment.



Surface oilflow results for the case #20 modified wing-wall abutment model with VGs. The gray region is produced by a mixture of the oilflow material and waterborne substances at the free surface.

Free-surface water flow around the abutment model in the flume for case #20 (scAURTM modified wing-wall abutment with VGs).

- > No scour around the model base AND no open bed scour hole farther downstream of the model.
- > VGs diffuse and reduce the strength of the surface vortex.

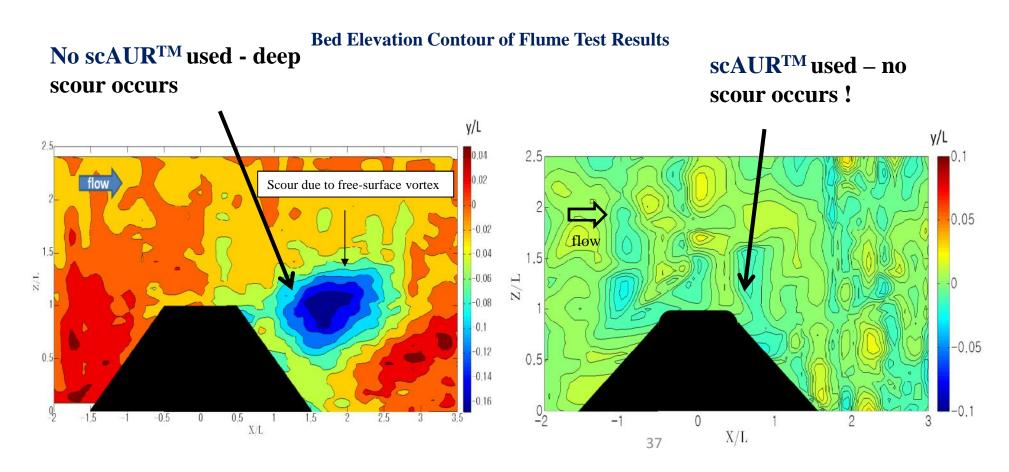


View of case #20 modified wing-wall abutment model with VGs. Note the free surface height change after the contraction due to the surface vortex.



Flume test results of a scAURTM model as a <u>spill-through</u> <u>bridge abutment</u> scour countermeasure

• The results demonstrate that with the scAURTM fairing and VorGAURTM devices around the abutment, the downstream scour hole is negligible.



TM Permanent Solution: scAURTM and VorGAURTM Products scAUR^{1M} Steel Concrete Forms for New Construction The best time to install at a fraction of retrofit cost! Wing-wall abutment concrete forms Spill-through abutment forms Concrete form for curved corner Flow **VorGAUR**TM vortex generators Flow direction Completed new construction abutment curve t5 deg Completed new spill-through abutment CUIVE SS VG Flow up wall due to curve assembly scouring-vortexinstalled after Flow preventing scAURTM fairing concrete and VorGAUR^{IN VGs} construction base Flow Modular interlocking forms permit Forms for quick and exact assembly and new Piers preserve the scAURTM shape Standard rebar methods for AUR, Inc. foundation construction

Another Candidate Bridge <u>Retrofit to a Bridge that suffered scour during a flood</u>

Piers are at 45 degrees to the flow and require additional features and costs for scAURTM and VorGAURTM products to prevent scour.

To prevent separation around the pier nose and tail during a flood, stainless steel nose and tail extensions to the pier are proposed, forming a "dogleg" shape. Centerline of pier nose and tail extensions and the nose and tail of the scAURTM are aligned with the on-coming flow direction. VorGAURTM vortex generators are used to energize the near-wall flow upstream of the adverse pressure gradient regions around the pier and prevent separation and scour.

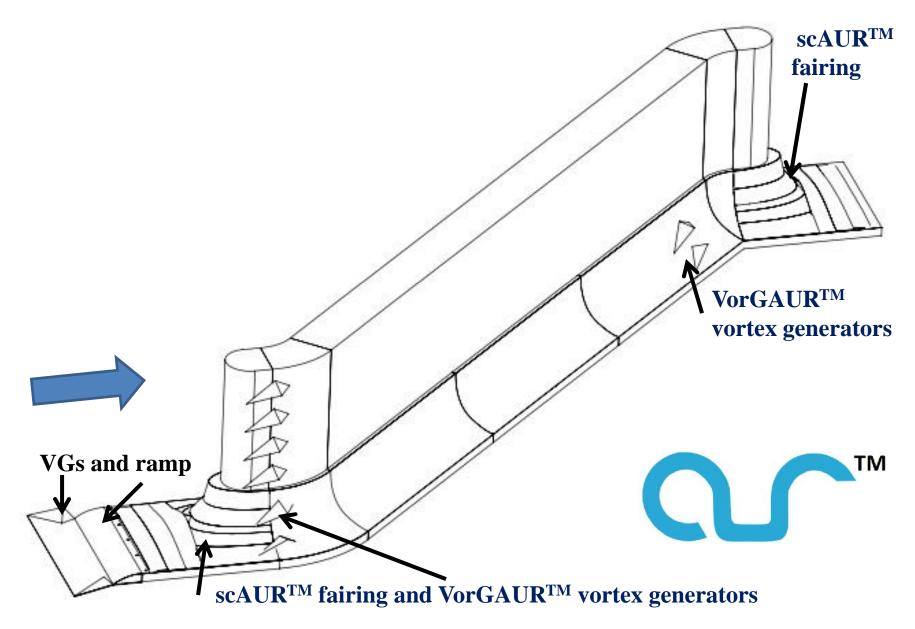
Photos of pier nose and stern additions to the AUR model used in AUR flume tests.

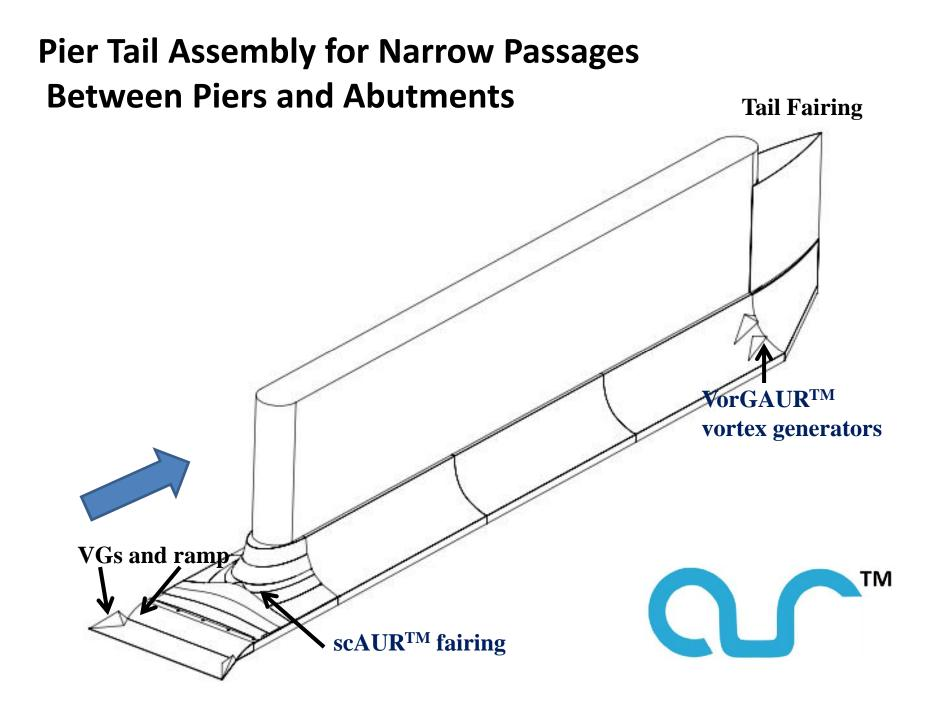


(left) Upstream view showing location of VGs on model front right and rear left sides. (right) Laser sheet showing no scour downstream of the model.



Dogleg For Pier at 45 degrees to Oncoming Flow



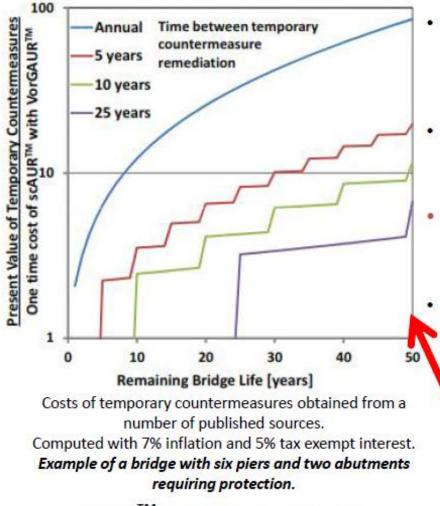


Recurring Costs for Currently Used Temporary Pier and Abutment Scour Countermeasures

- •The average cost for real-time scour monitoring is \$14400/bridge for equipment and installation and \$6000/bridge for annual operation;
- •The average initial scour evaluation cost is about \$4050/bridge FOR EACH occurrence;
- •The design service cost for scour countermeasures is about \$120,000~\$160,000/bridge FOR EACH occurrence;
- •The average cost of mitigation construction measures is about \$33,000/bridge pier or abutment FOR EACH occurrence;
- •The average running cost and time cost for motorist and traffic detour is more than \$750,000 per bridge FOR EACH occurrence and mitigation.



Economics of Stainless Steel scAUR[™] Retrofits



scAUR[™] Manufacturer AUR, Inc. <u>aur@aurinc.com</u> Ph: 540-961-3005 Fax: 866.223.8673.

- Temporary scour countermeasures (TSC) carry compounding future costs (monitoring, inspections, engineering, remediation) with *real present value*.
- scAUR[™] is a permanent sustainable scour prevention measure with a one-time cost.
 Stainless steel costs ½ as much as concrete.
- <u>scAUR[™] prevents catastrophic failure</u> risk and liability due to local scour and saves >90% of present value of TSC.
- The methods of **HYRISK** used to compare **scAUR[™]** to temporary countermeasures.
 - Risks from temporary countermeasures incur substantial costs and liabilities.
 - Failure probabilities yield the costs that are implicitly assumed by the bridge owner due to risk.

scAUR[™] is the clear economic choice for bridges with or likely to have severe local scour.



Manufacturing and Installation Processes Q

Retrofit to an Existing Bridge – Costs of 3 alternatives

	Pier Width (ft)								
	1.5	2	3	4	5	6			
	\$	\$		\$	\$	\$			
Stainless Steel (304L)	22,000	32,000	\$ 62,000	100,000	160,000	220,000			
	\$	\$							
Precast	33,000	56,000	\$130,000	\$230,000	\$380,000	\$580,000			
	\$				\$				
Shotcrete	30,000	\$47,000	\$ 96,000	\$160,000	250,000	\$350,000			

Comparison of estimated TOTAL retrofit costs for one pier of various width 32' long piers for 3 alternatives.

It is clear that stainless steel is the best choice for bridge retrofits

Costs developed from current cost information and quotations from concrete and steel fabricators and construction costs websites.

Estimates include all costs of fabrication of components and molds, materials, labor, transportation, installation, and finish work, such as painting the stainless steel with an approved concrete colored paint.

Costs for additional required engineering, overhead, G&A, and profit are not included.

Manufacturing and Installation Processes Incremental Cost for New construction

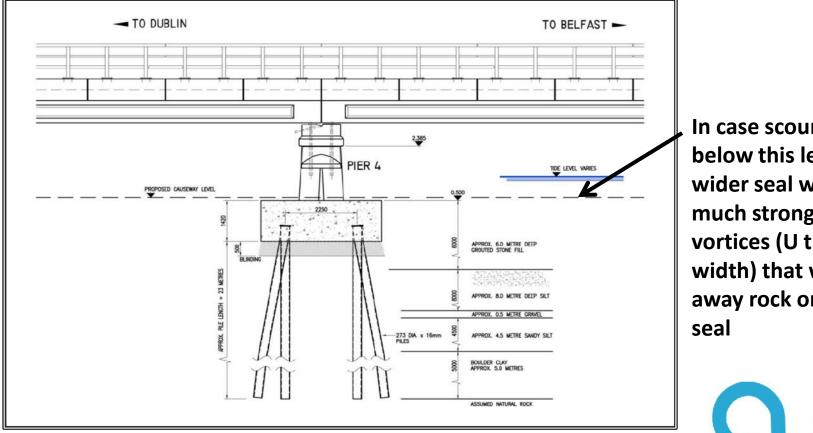
	Pier Width (ft)								
	1.5	2	3	4	5	6			
Cost of added materials									
& labor	\$3,340	\$ 5,690	\$13,200	\$25,100	\$41,800	\$64,100			
Cost of steel scAUR form									
fabrication	\$1,400	\$2,490	\$ 5,600	\$ 9,960	\$15,600	\$22,400			
Cost of form									
transportation (in VA)	\$2,000	\$2,000	\$ 4,000	\$ 4,000	\$ 6,000	\$ 6,000			
Total cost for new									
construction	\$6,740	\$10,200	\$22,800	\$39,100	\$63,300	\$92,500			

ТΜ

Estimated <u>incremental costs</u> of adding the scAURTM fairing to new construction for additional rebar, concrete, labor, scAURTM forms, and transportation of forms for various width pier construction for 32 foot long pier. Additional engineering, overhead, G&A, and profit are not included in these estimates. Clearly, since the new construction cost is about 1/3 of retrofit costs, the best time to include the scAURTM fairing on piers is during new construction.

Example Cases where scAUR[™] with VorGAUR[™] tetrahedral vortex generators will prevent scour

Flow around "pier seals", such as the new Malahide Viaduct Pier that replaced the pier that washed out in 2009.



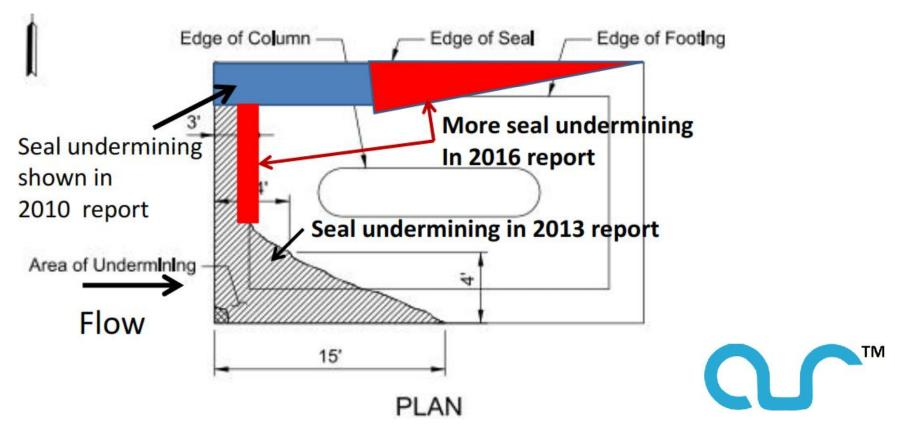
Elevation View

In case scour occurs below this level, the wider seal will create much stronger vortices (U times width) that will scour away rock on sides of

TM

Example Case where scAUR[™] with VorGAUR[™] tetrahedral vortex generators will prevent scour – Bridge Owner Seeking Funding

Plan View of undermined areas of a concrete seal under a pier over scoured limestone. Pier has lost over 35% of its original weight strength and 65% of the clockwise moment strength against the counter-clockwise moment imposed by the bridge structure and the traffic load. <u>Tests in AUR Flume duplicated the scour</u>. Tests with scAUR[™] with VorGAUR[™] products prevented the scour.

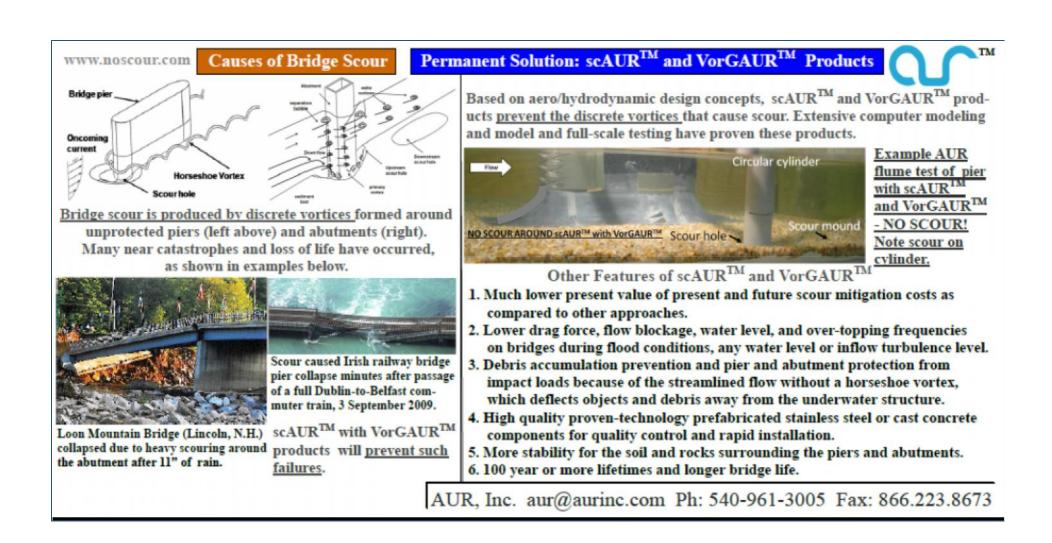


Questions and Answers

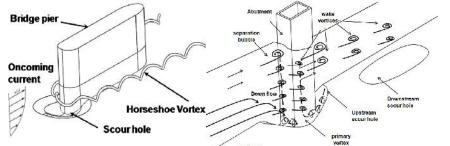


We often encounter scour situations in streams below banks. Shotcrete faced soil with anchoring usually resist scour fairly well. Below the shotcrete wall we have clients that put in rip-rap, say, 12" to 24" size. What is the effectiveness of alternate materials to rip-rap, like mats and blocks? We have a project where rapid drawdown after high river flows has caused significant settlement below our shotcrete wall.

All of the products and methods that you mention work to some degree. Large rip-rap has been known to be carried away by scour. The major problem is that at the bottom or edge of the treatment, soil and rocks under the treatment get washed out by high velocity water and the treatment effectiveness is lost. AUR has done scale model tests on rip-rap and other devices, but all of them do not prevent scour during super flood conditions at their edges. Undermining along edges of treatment is a problem unless you bring the lower velocity flow toward the edge. Compared to some other products, the **streamlined scAUR[™] fairings with vorGAUR[™]** are cost competitive and they have been proven to work.



Bridge Scour is Prevented by the Use of scAUR[™] and VorGAUR[™] that Prevent Scouring Vortices Other Features of scAUR[™] and VorGAUR[™]



Bridge scour is produced by discrete vortices formed around unprotected piers (left) and abutments (right)

1. Much lower present value of present and future scour mitigation costs as compared to current approaches.

 Lower drag force, flow blockage, water level, and over-topping frequencies on bridges during flood conditions, for any water level or inflow turbulence level.
Debris accumulation prevention and pier and abutment protection from impact loads because of the streamlined flow without a horseshoe vortex, which deflects objects and debris away from the underwater structure.

4. High quality proven-technology prefabricated stainless steel or cast concrete components for quality control and rapid installation.

5. More stability for the soil and rocks surrounding the piers and abutments.

6. 100 year or more lifetimes and longer bridge life.



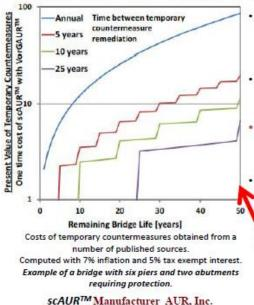
VorGAUR[™] vortex generators. PIERS AND ABUTMENTS 1.Beatrice E. Hunt (2009), Monitoring Scour Critical Bridges, NCHRP Synthesis 396. 2.scAUR[™] in US Patent No. 8.348.553 and VorGAUR[™] in US Patent No. 8.434.723.

AUR, Inc. aur@aurinc.com Ph: 540-961-3005 Fax: 866.223.8673

over the Appomattox River, VA

dation concrete forms. Low costs.

Economics of Stainless Steel *scAURTM* Retrofits



SCAUR^{ine} Manufacturer AUK, Inc. <u>aur@aurinc.com</u> Ph: 540-961-3005 Fax: 866.223.8673.

- Temporary scour countermeasures (TSC) carry compounding future costs (monitoring, inspections, engineering, remediation) with *real present value*.
- scAUR[™] is a permanent sustainable scour prevention measure with a one-time cost. Stainless steel costs ½ as much as concrete.
- scAUR[™] prevents catastrophic failure risk and liability due to local scour and saves >90% of present value of TSC.
- The methods of **HYRISK** used to compare *scAUR™* to temporary countermeasures.
- Risks from temporary countermeasures incur substantial costs and liabilities.
- Failure probabilities yield the costs that are implicitly assumed by the bridge owner due to risk.

scAUR[™] is the clear economic choice for bridges with or likely to have severe local scour.

Manufacturing and Installation Processes

New construction - Cast-in-place Concrete - 1/3 Cost of Retrofit

• <u>Only difference with current practice</u>: <u>use scAURTM steel</u> forms for concrete


• All standard current concrete construction methods and tools used.


• Bridge pier or abutment foundation or footer top surface width and length large enough for scAURTM concrete fairing on top.

• Rebar for the scAURTM concrete included in the foundation during construction.

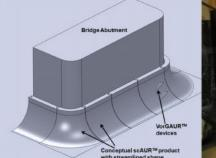
 Stainless steel rebar for welding to stainless steel vortex generators mounting plates on the surface used for specific locations.


Partial assembly of new construction steel forms for scAURTM





ALL Designs of Piers and Abutments are <u>Permanently Protected from Scour by</u> <u>Vortex-preventing scAUR[™]</u> and VorGAUR[™]:





Vertical abutmentWing-wall abutmentVortex-preventing scAUR™ with VorGAUR™ causenear-river-bottom water to move up abutment and piers



Spill-through abutment

aur@aurinc.com Ph: 540-961-3005 Fax: 866.223.8673

Multiple pier arrangements



Protects coastal structures for 100 years

P15-5259

Low-Cost Scour-Preventing Streamlined Fairings for Bridges



Some Observations and Practical Tips for Assessing the Potential for Scour and Catastrophic Bridge Failure



USGS data – include higher flowrate outlier points – they suggest catastrophe cases. Do not use AVERAGE velocities, one-dimensional flow analyses, correlations for channel flow that do not account for roughness, and the contraction and expansion geometry. Supported by Flint et al., 2017.

ТΜ

Catastrophic scour can occur rapidly over a few hours. Schoharie disaster occurred a few weeks after inspection. Supported by Flint et al. 2017

<u>Scour protection: Prevent high velocity water from coming into contact with</u> <u>erodeable river bed materials</u>. Commonly used countermeasures include large rocks (riprap) and other devices that are positioned in the river bed around the pier or abutment that shield the smaller scale more easily eroded gravel and sand. These approaches are subject to undermining of their own foundation, loosening of their support, and washing away themselves.

AUR Permanent Solution scAUR[™] with VorGAUR[™] vortex generators:

Lower the velocities of the water around the piers and abutments with a continuous fullyattached fairing structure with properly placed vortex generators. This permits the bridge owner to avoid all future scour worries at a much reduced cost. **Works at all flowrates**.