



Little Village Remembers Amy Hagedorn

It is with great sadness that we acknowledge the passing of Amy Hagedorn. Those of you that knew Amy, understand that we lost an incredibly kind, generous, compassionate friend. Amy and her husband Horace dedicated themselves to improving the lives of others. They shared their considerable wealth with organizations throughout Long Island to help charities and programs that provided services to those in need. The Hagedorn Little Village School proudly bears their name in recognition of Amy and Horace's generosity. heir contributions helped us to realize the vision that our founders, Caryl Bank and Barbara Feingold had; to have a permanent, state-of-the-art facility in which to provide critical educational and therapeutic services to children and families with disabilities.

Amy continued her involvement and generosity with us through the years, co-chairing our Development Committee with John Watras. She introduced us to many of her extended family members who were also generous with their donations and time. Amy will be greatly missed by many, and very much so by the extended network of family and friends at The Hagedorn Little Village School, *Jack Joel Center for Special Children*.



















Welcome Back to School as Little Village Celebrates it's 48th Year!





















ASHA Conference at Little Village

On-line registration available at www.littlevillage.org

Friday December 9, 2016

Treatment of Pediatric Feeding Disorders:

Targeting Chewing Skills and the Aberrant Sensory System

Targeting Chewing Skills and the Aberrant Sensory System

Targeting Chewing Skills and the Aberrant Sensory System

Presenter: Louisa Ferrara, MS, CCC-SLP, BCS-S

This whole day workshop will focus on 2 specific, yet correlated feeding difficulties: an aberrant sensory system and disordered chewing skills. This course will teach numerous interventions to provide the audience with immediately applicable strategies to use with their caseload. A strong focus on developmental appropriateness, research efficacy and parent training is intertwined into the material to help support rationales made for these difficulties.

The use of videos and real life experience makes this course engaging, interactive and functional to any Speech and Language Pathologist looking to make real progress with the children on their caseload with feeding and swallowing disorders.

For more information, contact Jessica Resnick or Kimberly Neary (516) 520-6076 or by email at ashace@littlevillage.org

Mr. Softee Visits Little Village



Several of our teachers nominated Little Village for the "Sweet Rewards" Program from NSASA (the Nassau Suffolk Autism Society of America).

We were fortunate to receive the Sweet Reward and had a delicious visit from a Mr. Softee truck on Thursday, August 11. The kids and staff all had a fantastic treat!









Little Village Welcomes New Educational Supervisor

It is with great pleasure that we welcome Dan Gigliobianco as a new Educational Supervisor at HLVS! He will be supervising both preschool and school aged classes.

has worked with children with disabilities through Dan Early Intervention, CPSE, Elementary self-contained classes, and Middle School inclusion, for over twenty years. He graduated from SUNY Geneseo with a Bachelors in Communicative Disorders and Sciences, was awarded a fellowship to Hunter College for his Masters of Science in Special Education – Severe and Multiple Disabilities, and later obtained his SBL/SDL Certification through the College of St Rose. He also consulted as a parent trainer for the Resources for Children with Special Needs and was the Practicum Supervisor for Hunter College Special Education Program. Most recently, he worked in New York City with preschoolers with disabilities and started his administrative career supervising teachers in Queens and Brooklyn.

We look very forward to his long and fulfilling career at HLVS!





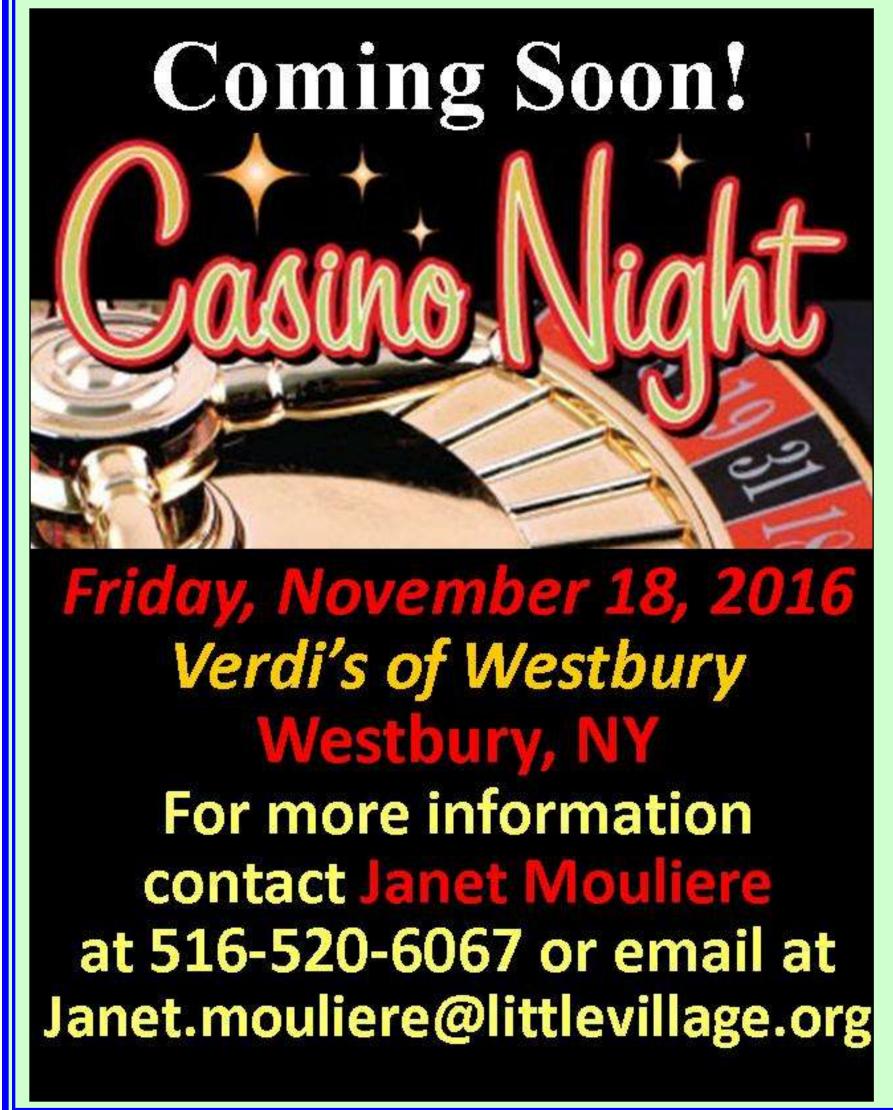






For information, contact Jennifer Kirincic at 520-6043 or by email at Jennifer.kirincic @littlevillage.org





Tool Donation

The Physical Therapy Department at The Hagedorn Little Village School would like to thank RYOBI Tools for their generous donation of a portable battery operated air pump. Thanks to RYOBI, the department is now able to quickly and efficiently fill bicycle tires and inflate therapy balls. The new air pump comes in handy and the donation is greatly appreciated!!

Thank you RYOBI Tools!



Family Bowling Day

On Sunday, August 7th, our Little Villagers and their families attended our first ever bowling event at Farming-dale Lanes. Thank you to Kristin Maisano and Fay Reyes, Family Bowling Chairpersons, for arranging such a fun event for our families! The day was a great success and will certainly be repeated in the future!













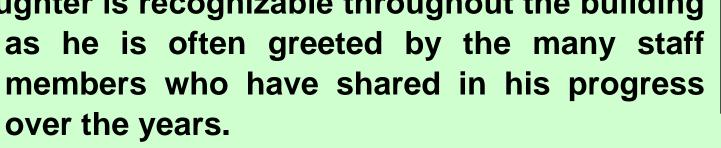


Student Spotlight - Michael Clyne



Michael Clyne is a terrific nine year old boy who became part of the HLVS family in 2010. Since that time, he has grown from a quiet, self-directed child into an energetic, playful boy. Michael loves to research landmarks such as the Empire State Building on an iPad. He enjoys scooter rides, playground time and going to Movement

Therapy. His classroom teacher, Erik, describes Michael as an active class member who helps with cooking activities and is learning to take turns and share with his friends. Michael's smile and laughter is recognizable throughout the building





At home, Michael is surrounded by a loving family which includes his Mom, Dad and adoring older sister, Kate. They love to go to the beach and to Adventureland together. His family, especially his sister, have been advocates for Autism Awareness as a way to express their love and appreciation for Michael and the many pieces that make him who he is.








Summer Fun From Room 221!













Little Village Teams Up With Kid¢ents!

What is KidCents? KidCents is a program created by the Rite Aid Foundation that helps children in the local communities that Rite Aid serves. Rite Aid customers can choose to round-up purchases to the nearest dollar and donate the change to help support kid-focused charities such as Little Village. Rite Aid customers who sign up for "wellness+with Plenti" can select Little Village as the recipient of their round-up change by logging on at kidcents.com.

How can I participate?

1. Enroll in wellness+ with Plenti

- Visit www.KidCents.com and click 'Sign In' on the left
- Click the box on the right to Enroll in wellness+ with Plenti
- Complete registration process for wellness+ with Plenti
- Click through to finish signing up in Plenti. When finished with both processes, you will be directed to RiteAid.com

2. Enroll in the KidCents Round-Up Program

- Visit www.KidCents.com
- You should see your account logged in on the left. If not, sign in with your account information
- Click 'Start rounding up today!' dial on the left

3. Designate Little Village as Your Charity

- Click 'Select a Charity'
- Type in the charity of your choice and click 'Select This Charity'. Little
 Village will be listed as "The Hagedorn Little Village School"
- 4. Encourage your friends and family to enroll and participate!





Room 25 Ends the Summer With a Painting Party

Teacher Denise McGowan and the children in Room 25 ended the summer learning about Coney Island, and making ice cream cones for arts and crafts using puffy paint. The kids had a great time painting!














Book Donation



Little Village was the recipient of a very generous donation of books for our students. Pictured above is Little Village Executive Director, Dr. Jon Feingold and Marc Stegman of the Friedberg JCC in Oceanside. Members of the Bellmore's Rec CITS Program of the JCC worked with Marc to provide this donation to Little Village.

Little Village is now on Instagram! Follow Us On: Thehagedornlittlevillageschool





Having Fun and Learning on Day Two of School in Room 82!






The Hagedorn Little Village School

Jack Joel Center for Special Children

The 2017 Annual Golden Rule Award Dinner



Save The Date Thursday, January 19, 2017



Drew Weidhorn
Chairman, Package All Corp.
Golden Rule Award Recipient



Andrew Cohen, Esq Law Offices of Andrew M. Cohen Susan Weshler Memorial Award Recipient

Fresh Meadow Country Club, Lake Success, N.Y.

Contact Jennifer Kirincic at (516) 520-6043 or Jennifer.kirincic@littlevillage.org for more information

Create Your Own Personal Web Page to Help Support This Year's 5K

You can help support this year's 5K by telling your own personal story and inspiring others to help support Little Village. To create your own personal web page for the 5K, visit our fundraising platform at "http://fundraise.littlevillage.org. Detailed instructions can be found on www.littlevillage.org.

- 1. Click on the 5K
- 2. You can donate, sponsor, register or create your own personal fundraising page.

3. Set a fundraising goal, compete with others on the leader board and share with family

and friends.

To create & manage your personal webpage

- 1. Click on Create a Page button
- 2. Connect with Facebook or enter information
- 3. You will be directed to the "My Home" page
- 4. Click on "Edit Page" to personalize page.

Your Info

- 1. Change your name as you want it to appear on the webpage
- 2. Upload is a profile image (child, family, etc) for your website.

Campaign Page Info

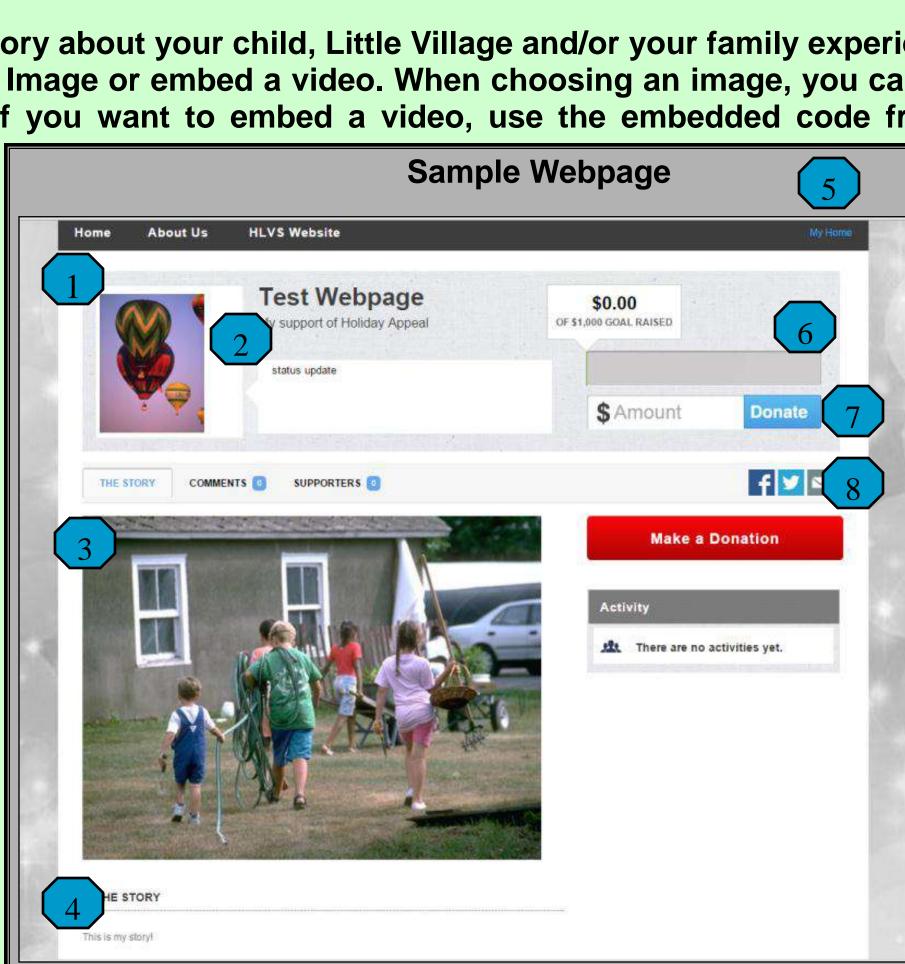
- 1. Choose the fundraising page type to either be a Personal Page or Tribute Page.
- 2. Change the Campaign Page Title. Example "My support of Little Village's 5K Walk/Run!"
- 3. Do not change the customized url option.
- 4. Type in a status update. Ex: "Join me in my efforts to support this great cause!" This will appear next to your profile image.
- 5. Under "The Story", type your story about your child, Little Village and/or your family experience.

6. Select to put a Page Campaign Image or embed a video. When choosing an image, you can get the image from your computer to upload. If you want to embed a video, use the embedded code from Youtube to

embed a video.

- 7. Set a Financial Goal.
- 8. Be sure Donation Alerts is set to "Yes".
- 9. Click the "Save" button.

You will be redirected back to "My Home" page. From here you can "View My Page". You can always reach "My Home" page by clicking the "My Home" link on the navigation bar. From "My Home" page, share the url provided to send your personal fundraising site to family and friends. Use the facebook, twitter or email buttons provided and follow the on screen prompts. When you are not logged in, you can click the Log In link on the navigation bar to access "My Home" page.









- 1. Profile Picture
- 2. Status Update 3. Selected pic-
- ture or video
- 4. The Story
- 5. "My Home" page button
- 6. Fundraising Goal
- 7. Collect Donations
- 8. Share with friends