



STOR-LOC[®] Solutions MAXIMUM storage in MINIMUM space!

Originally designed in 1982, the

Stor-Loc[®] Modular Drawer System was first manufactured in Switzerland. The initial design was a composite of all of the best features available in the market at that time. Back then, all manufacturers had a heavy duty modular drawer system and most were fully mig welded and had thicker gauges of steel. The original Stor-Loc[®] Cabinet introduced new features such as full length handles and a safety Interloc System. The patented Stor-Frame[®] System was also introduced with its unique combination of heavy duty drawers and shelving to offer the user more flexibility.

Today, Stor-Loc[®] is the only manufacturer that adheres to its original design characteristics such as all mig welded corners and Full Width 11 Gauge Fork Channels. Stor-Loc[®] is one of the few companies that does not use nylon rollers in their support system. Only Steel Ball Bearings and heat treated steel rollers are used providing consistent, lifetime drawer performance. Simply put, Stor-Loc[®] Cabinets are made the "Old Fashioned Way."

The original heavy duty version of the Modular Storage Drawer Cabinet that was the norm in the industry until the early 1990s is now available only from Stor-Loc[®]. We are proud to offer our customers the most durable Modular Drawer Cabinet made in the world today, complete with a unique 55 year Satisfaction Guarantee.



from THIS... ...to THIS!

Analysis Survey – Determining Drawer Needs

Your STOR-LOC[®] distributor will survey your present storage system, listen to your requirements for further growth and expansion and provide layouts of suggested solutions, all at no cost or obligation to you. He also ensures every detail is considered when estimating, ordering and installing your new STOR-LOC[®] storage system.

The STOR-LOC® Systems

Which system is best for YOUR needs?

STOR-FRAME® System Modular Drawers in MIG-Welded Cabinets

TABLE OF CONTENTS

Cabinet sizes	4 – 5
MM Series models	6 – 13
Cabinet options	14 – 15
STOR-FRAME [®] System	16 – 17
Drawers and accessories	18 – 21
CNC tool storage	22 – 24
Welding benches	25
Workstations	26 – 27
Specialty products	28 – 29
Popular configurations	30 – 31

STOR-LOC[®] offers the choice between traditional modular storage drawer cabinets and it's patented STOR-FRAME[®] System. The heavy duty STOR-LOC[®] cabinets can be used where small parts storage is


the main concern. The STOR-FRAME[®] System uses the same modular drawers available in cabinets with heavy duty shelving for storage of bulk parts and extremely heavy items up to 2000 pounds. STOR-LOC[®] or STOR-FRAME[®]... now you can decide which system is best for your special application.

Human-Engineered Drawers – Square Design

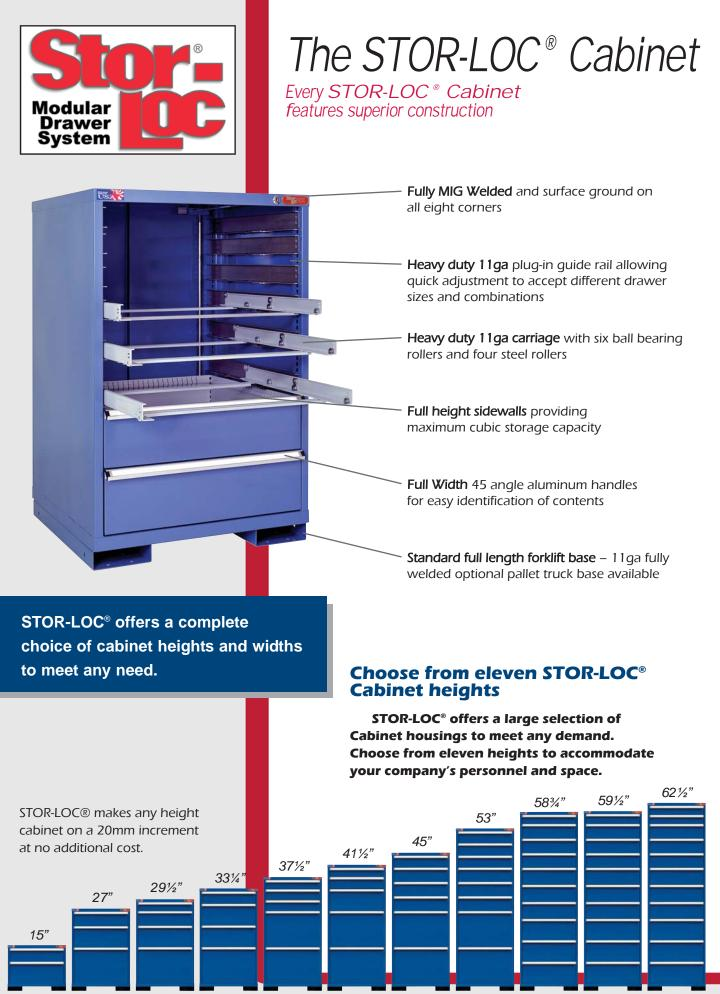
The 24 ¹/₂" square STOR-LOC[®] SW drawer is ergonomically designed to accommodate the reach of the average person from either the front or the side, increasing picking productivity. Picking stock or retrieving parts from the side keeps aisles clear for increased efficiency and productivity.

100% View Drawer Extension

Full visibility and access to drawer contents, regardless of size, is made possible by the double roller tracks 100% drawer extension. Six highquality steel ball bearings and four roller bearings assure smooth operation and will support loads of **up to 400 pounds per drawer**.







4

Model 300

Model 540

Model 600 Model 700 Model 800 Model 900 Model 1000 Model 1200 Model 1340 Model 1360 Model 1440

Choose from eight STOR-LOC® Cabinet widths

STOR-LOC[®] Cabinets are available in eight different widths. Choose widths to accommodate your specific storage needs. All cabinets are 27¾" deep. New! – 21½" deep Shallow Depth now available.



Narrow Narrow-Wide – 20" wide

Narrow-Wide – 23" wide

Narrow Narrow-Wide (NNW) and Narrow-Wide (NW) cabinets are available in all cabinet heights. Recommended where space is limited, these cabinets make excellent work station pedestals or mobile cabinets. NNW drawers will accommodate items up to 15". NW drawers will accommodate items up to 18".



Standard-Wide – 291/4" wide

Standard-Wide (SW) cabinets are available in all cabinet heights. Recommended for most applications and provides the fastest pick-rates. SW drawers will accommodate items up to 24½".



Standard-Wide PLUS – 321/2" wide

Standard-Wide PLUS (SW+) cabinets are available in all cabinet heights. Recommended for most applications and provides faster pick-rates. SW+ drawers will accommodate items up to 28".

2	105
3	
4	
-	
	_

Extra-Wide – 43¹/₄" wide

Extra-Wide (EW) cabinets are available in all cabinet heights. Recommended where parts or tools exceed 28". EW drawers will accommodate items up to 39".



Extra-Wide PLUS – 46¹/₂" wide

Extra-Wide PLUS (EW+) cabinets are available in all cabinet heights. Recommended where parts or tools exceed 39". EW+ drawers will accommodate items up to 42".

	10.00
6	
The second s	
-	

Semi-Wide – 52" wide Double-Wide – 58¼" wide

Semi-Wide (IW) and Double-Wide (DW) cabinets are available in all cabinet heights. Recommended for storage of extra long items. IW drawers will accommodate items up to 471/2" wide. DW drawers will accommodate items up to 531/2" wide.

Configuring your STOR-LOC® Cabinet

Once you have calculated your drawer requirements and selected the cabinet width, determine the proper cabinet height by adding the drawer model numbers until they equal the cabinet model number as shown on page 19. See our drawer models and sizes on page 18.

Other cabinet widths available upon request.



Combination Cabinets Engineered to meet specific demands

Combine a variety of two to five of any of our cabinet widths in one Uni-Weld Housing to create the ideal cabinet to meet any demand.

THE BEST TOOL CABINET YOU'LL EVER BUY



STOR-CHEST® Mobile tool box with 7 locking drawers. 61"H x 29¼"W x 21½"D

Mobile workbenches up to

STOR-LOC® MM50

Mobile tool storage with 50 drawers and a stainless steel work surface. Designed for tool storage in a workstation application. 43"H x 168"W x 30"D

STOR-LOC® MM40

Mobile tool storage with 23 drawers, stainless steel work surface and riser. Designed for tool storage in a workstation application. 43"H x 168"W x 30"D



Mobile tool storage with 18 drawers, stainless steel work surface and riser. Designed for tool storage in a workstation application. 43"H x 144"W x 30"D

14 FEET LONG — in one UNI-WELD HOUSING!



Mobile tool storage with 24 drawers, stainless steel work surface and riser. Designed for tool storage in a workstation application. 43"H x 144"W x 30"D



STOR-LOC® MM30P

Mobile tool storage with 18 drawers and a stainless steel work surface... PLUS a Power-Loc[™] Drawer for storage and charging of power tools. 43"H x 144"W x 30"D





The Power-Loc[™] Drawer, for storage and charging of battery-powered tools.

- STOR-LOC® MM Series
 - Quality
 - Strength
 - Security
 - Mobility
 - Durability
 - 55 Year
 Satisfaction
 Guarantee





STOR-LOC® MM23

Mobile tool storage with 22 drawers, stainless steel work surface and riser. Designed for tool storage in a workstation application. 43"H x 120"W x 30"D



STOR-LOC[®] MM20

Mobile tool storage with 19 drawers, stainless steel work surface and riser. Designed for tool storage in a workstation application. 43"H x 120"W x 30"D



STOR-LOC® MM17

Tool storage with 7 drawers, shelving behind 4 locking doors and stainless steel work surface. Designed for tool storage in a workstation application. 43"H x 120"W x 30"D



STOR-LOC® MM36

Tool storage with 7 drawers, shelving behind 8 locking doors and stainless steel work surface. Designed for tool storage in a workstation application. 43"H x 144"W x 30"D



STOR-LOC[®] MM18

Available as a stationary or mobile cabinet, the STOR-LOC[®] MM18 is equipped with 19 drawers. 43"H x 120"W x 30"D



STOR-LOC® MM19

Available as a stationary or mobile cabinet, the STOR-LOC[®] MM19 is equipped with 12 drawers, shelving behind 4 locking doors and a stainless steel work surface. Designed for tool storage in a workstation application. 43"H x 120"W x 30"D



STOR-LOC[®] MM15

Mobile tool storage with 21 drawers, stainless steel work surface and riser. Designed for tool storage in a workstation application. 43"H x 96"W x 30"D



a workstation application. 43"H x 100"W x 30"D





Engineered to meet specific demands

THE BEST TOOL CABINET YOU'LL EVER BUY



The MM Series brings easy mobility to any work site.



Drawer layout kits provide custom organization for tools and parts.





STOR-LOC® MM1X

Mobile tool storage with 8 drawers, stainless steel surface and riser. Designed for tool storage in a workstation application. 38¾"H x 60"W x 30"D



STOR-LOC® MM1

Mobile tool storage with 8 drawers, stainless steel surface and riser. Designed for tool storage in a workstation application. 38¾"H x 54"W x 30"D







Mobile tool storage with 10 drawers, stainless steel surface and riser. Designed for tool storage in a workstation application. 441/2"H x 60"W x 30"D

STOR-LOC® MM2

Mobile tool storage with 11 drawers, stainless steel surface and riser. Designed for tool storage in a workstation application. 441/2"H x 60"W x 30"D





STOR-LOC® MM4

Mobile cabinet providing maximum tool storage with a stainless steel top. Unit has 16 drawers. 551/4"H x 46"W x 30"D



STOR-LOC® MM3

Mobile cabinet providing maximum tool storage with a stainless steel top. Unit has 15 standard-wide drawers and I double-wide drawer. 55¼″H x 58¼″W x 30″D



STOR-LOC® MM7

Mobile tool storage with 14 drawers, stainless steel work surface and riser. 43"H x 72"W x 30"D



STOR-LOC® MM7E Mobile tool storage with 12 drawers, stainless steel work surface and riser. 43"H x 72"W x 30"D





STOR-LOC[®] MM13S

Mobile cabinet providing maximum tool storage with a stainless steel top. Unit has 23 standard-wide drawers and 1 double-wide drawer. 55¼"H x 88"W x 27¾"D



STOR-LOC® MM13N

Mobile cabinet providing maximum tool storage with a stainless steel top. Unit has 23 narrow-wide drawers and 1 double-wide drawer. 55¼″H x 69″W x 27¾″D



STOR-LOC® MM12-9 Combination Cabinet

Available as a stationary or mobile cabinet, the STOR-LOC[®] MM12-9 Combination Cabinet is equipped with 28 drawers. $62\frac{1}{2}$ "H x 90"W x 30"D The lower MM12 section is 43"H



STOR-TOP® MM6

Overhead drawer storage can be combined with any Stor-Loc[®] tool cabinet. 20"H x 58¼"W x 21½"D

Also available single-wide 20"H x 29¼"W x 21½"D



STOR-TOP® MM9

Overhead drawer storage can be combined with any Stor-Loc[®] tool cabinet. 20"H x 87¾"W x 21½"D

STOR-LOC® MM8

Mobile tool storage with 20 drawers, stainless steel work surface and riser. Designed for tool storage in a workstation application. 43"H x 72"W x 30"D



STOR-LOC[®] MM10

Mobile cabinet providing maximum tool storage with a stainless steel top. Unit has 13 standard-wide drawers and I double-wide drawer. 43"H x 90"W x 30"D



STOR-LOC® MM11

Mobile cabinet providing maximum tool storage with a stainless steel top. Unit has 18 standard-wide drawers and 2 double-wide drawers. 43"H x 90"W x 30"D



Cabinet Options

MAXIMUM storage in MINIMUM space!

HILLIAL



Mobile Base Kit

Heavy duty casters fasten to the fork entry pocket of any STOR-LOC[®] cabinet. Mobile Base Kit includes:

- two (or four) locking swivel casters
- two rigid casters
- two (or four) aluminum handles.
- Choose 4", 5" or 6" casters.



Available in any cabinet height, the SW+® PLUS Series delivers maximum value. Up to 12–22% more storage and still human engineered for the average person's arm reach!

Stor-Loc[®] SW+[®] PLUS Series – 32½" wide

The innovative SW+[®] PLUS cabinet is a Stor-Loc[®] exclusive, providing up to **12–22% more** storage at no additional cost!



Shallow Depth

At 21¹/₂" deep, these cabinets allow a full six inches of added aisle space. Ideal for truck and van applications. Available in any height and width.



Cabinet Shelf BS-320 bottom shelves and CS-320 adjustable center shelves. Available in any cabinet width.



NNW Cabinets

These extra narrow cabinets are perfect for tight spots or when space is at a premium. $(20^{\circ}W \times 27\frac{3}{7}D)$ Available in any height.





Heavy duty shelves roll out to support up to 400 lbs. Reinforced drawer body provides strength and durability.

Steel Doors Providing security and protection for shelving and drawers.



Keyless lock

Secures cabinet with both pocket remote and numeric code.



Vu-Loc[®] Cabinet Doors

Locking plexiglass doors afford visibility and security.



Lock In/Lock Out Latch

Locks individual drawers into position, either closed or fully extended. Recommended for truck and van storage applications.



Sliding Doors Providing security and protection in spaces where hinged doors are not possible.



Hinged Lock Bar With padlock hasp. Additional protection and security of drawers and contents.

STOR-FRAME® System

MAXIMUM storage in MINIMUM space!

The STOR-FRAME[®] system was designed specifically to combine high-density modular drawers with shelf storage for bulky items. Its rugged, all-welded construction assures superior drawer alignment, smooth operation, durability, and years of dependable service.

Drawers and shelves can be positioned in the STOR-FRAME[®] unit for maximum efficiency and can be easily changed and rearranged to meet changing needs.



Only seven different components make up the STOR-FRAME[®] structure. Simple tab-in-slot assembly allows fast and easy adjustment with just a hammer. Pre-engineered STOR-FRAME[®] systems are shipped factory assembled.

STOR-FRAME[®] units are available in 78", 84" 98", 108" and 118" heights and Narrow-Wide,



Include roll-out CNC decks in your STOR-FRAME® system

Standard-Wide, Extra-Wide and Double-Wide widths. All units are 27³/₄" deep. Units can be combined to form continuous run installations, set up back-to-back in a double row configuration, mounted to mobile aisle systems and can even be configured in multi-level mezzanines.



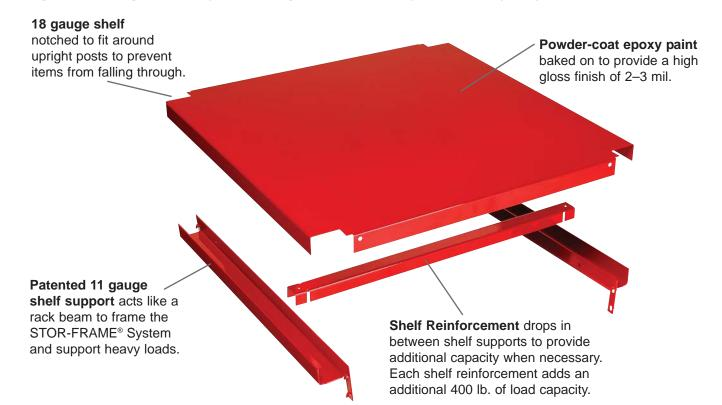
Service parts department



The STOR-FRAME[®] system utilizing shelving, drawers and steel pegboard

The Anatomy of a STOR-FRAME® Shelf

The STOR-FRAME[®] shelf assembly with its patented 11 gauge shelf support provides safe, efficient storage for loads up to and beyond 2,000 pounds. Built for years of heavy duty service.



STOR-FRAME® Options

For added versatility



Shelf Divider Create various sized compartments using adjustable Shelf Dividers.



Pallet Base Optional STOR-FRAME® Pallet Base allows units to be moved fully loaded.



Roll-out Shelf Heavy duty shelves roll out to support up to 400 lbs.



Vu-Loc® Doors Plexiglas doors combine security with full visibility.



Tool Boards Choose between magnetic or peg style Tool Boards.



Steel Doors Provides security and protection from dust and contamination.



Ten drawer sizes are available for use in

any combination in either the STOR-LOC®

Cabinet or the STOR-FRAME[®] System.

Drawer

STOR-LOC® Drawers

MAXIMUM storage in MINIMUM space!

Human-Engineered Drawers – Square Design

The 24 1/2" square STOR-LOC® Standard-Wide drawer was ergonomically designed to accommodate the reach of the average

person from either the front or the side, increasing picking productivity. Picking stock or retrieving parts from the side keeps aisles clear for increased efficiency and productivity.



Front

Height

Front Usable Height Height 3" Model 80-D 2¹/₈" 3" Model 100-D 3 7/8" Model 120-D 4 ³/₄" 3 7/8" Model 140-D 4 ³/₄" 5¹/₂" Model 160-D 6¹/₈" 5¹/₂" Model 180-D 7" 6 ¹/₈" Model 200-D 7 ³/₄" 7" Model 240-D 9 ¹/₄" 8¹/₂" Model 300-D 11 ³/₄" 11" 14 ¹/₄" 13¹/₂" Model 360-D A Usable Height

STOR-LOC[®] Cabinet Configuration

How to configure a cabinet



STOR-LOC[®] Model SW1360

Layout No. 4 (20 Compartments) - 4 slotted partitions - 14 divider plates 6U - 1 divider plate 8U

Layout No. 3 (20 Compartments) – 3 slotted partitions – 16 divider plates 8U

Layout No. 5 (12 Compartments) – 2 slotted partitions – 6 divider plates 10U – 3 divider plates 12U

It's easy to configure your STOR-LOC[®] Cabinet

Once you have calculated your drawer requirements and selected the cabinet width, determine the proper cabinet height by adding the drawer model numbers until they equal the cabinet model number.

1) Select a cabinet width

STOR-LOC[®] offers eight widths: Narrow Narrow-Wide (NNW) 20" Narrow-Wide (NW) 23" Standard-Wide (SW) 29¹/4" Standard-Wide PLUS (SW+) 32¹/2" Extra-Wide (EW) 43¹/4" Extra-Wide PLUS (EW+) 46¹/2" Semi-Wide (IW) 52" Double-Wide (DW) 58¹/4"

2) Choose drawer heights

Choose the ideal sizes for your application from a range of 10 drawer heights.

3) Determine cabinet height

Add all drawer model numbers used to find the cabinet model number. STOR-LOC[®] will make any cabinet model on a 20 point (20mm) increment at no additional charge.

4) Choose drawer layouts

Specify a corresponding drawer layout for each drawer model from those shown on page 19.

E	xample:
80	Layout No. 4
80	33
80	33
80	33
120	Layout No. 3
120	33
200	Layout No. 5
200	33
200	33
+ 200	33
1360	

Drawer Accessories

MAXIMUM storage in MINIMUM space!





Grooved plastic trays and small parts containers

STOR-LOC® Drawers are easily configured to perfectly match a wide variety of storage needs, from small parts such as fasteners and connectors, to delicate measuring equipment, cutting tools and electronic parts. STOR-LOC® small parts containers and grooved plastic trays create custom layouts and drawer interiors to meet your specific needs.


Drawer Liners

Anti-slip Drawer Liners provide cushioning and abrasion protection for drawer contents. A80B A80A **Plastic Bins – A Series**

Modular design made of tough plastic. Choose from two sizes. Usable height – 2 inches



2 1/2 x 5



2 1/2 x 2 1/2

Grooved Plastic Trays

Plastic Bins – N Series


N 80 Usable height – 2 inches N100 Usable height – 3 inches

Available in three sizes and designed to protect side-sensitive tooling and plug gauges, Grooved Plastic Trays are excellent for storing drills, taps and reamers.



Label Holders

Transparent Label Holders clip onto plastic bins, grooved trays, and steel dividers. Angled at 45° for easy readability. Available in two widths.



Slotted Partitions

Powder-coated steel partitions subdivide drawers from front-to-back or left-to-right. Each partition has slots which are ³/₄" apart, to accept further subdivisions of drawers.

Model Number	80-P	100-Р 120-Р		180-P 240-P		300-P
Height (inches)	1 ⁷ /8″	2 ³ /4″	2 ³ /4" 3 ³ /8"		8 ¹ /4″	10 ³ /4″
Use with drawer no.	80	10	120, 140, 160	180, 200	240	300 and up

Steel Dividers

Powder-coated steel dividers further separate drawers when used with slotted partitions. Dividers slide into slots of partitions or drawer sidewalls to form compartments.




Usable width of compartment (inches)	1 ⁷ /8″	2 5/8″	3 ¹ /2″	4 ¹ /4″	5 ¹ /8″	5 ⁷ /8″	7 ³ /8″	9 ¹ /8″	12 ¹ /4″
Number of units (spaces)	3U	4U	5U	6U	7U	8U	10U	12U	16U

Standard Drawer Layouts

Our nine most popular drawer layouts shown below. See drawer layout manual MD-4 to choose other great layouts. Also, custom drawer layouts available.









Layout No. 6 (6 Compartments) – 2 slotted partitions – 2 divider plates 10U – 1 divider plate 12U

_	
	1
	 1
H	
- H	 -
- H	


Layout No. 2 (22 Compartments) - 2 slotted partitions - 16 divider plates 10U - 3 divider plates 12U



(25 Compartments)
4 slotted partitions
12 divider plates 6U
8 divider plates 7U




Layout No. 3 (20 Compartments) - 3 slotted partitions - 16 divider plates 8U



(4 Compartments) – 1 slotted partition – 2 divider plates 16U

Layout No. 4 (20 Compartments) – 4 slotted partitions – 14 divider plates 6U – 1 divider plate 8U



Layout No. 5 (12 Compartments) - 2 slotted partitions - 6 divider plates 10U - 3 divider plates 12U



Custom drawer layouts



CNC Stor-Caddy® The STOR-LOC® CNC Stor-Caddy® combines modular drawers with CNC tool shelves. Choose 1–3 drawers and up to 6 shelves. 54"H x 29¼"W x 27¾"D

CNC Tool Storage MAXIMUM storage in MINIMUM space!



CNC Tool Caddy

The STOR-LOC[®] Tool Caddy offers mobility and is equipped with your choice of six shelves - any taper. 54"H x 29¹/₄"W x 27³/₄"D



The STOR-LOC® CNC Tool Caddy Plus delivers preset tooling right where it's needed Affords easy access, accommodating even more tool holders. 44"H x 65"W x 27¾"D



CNC Tool Cart

The STOR-LOC® CNC Tool Cart is designed to deliver preset tooling to the shop floor. Includes roll-out tool decks, the CNC Tool Cart can accommodate up to 144 tool holders. 44"H x 23¹/₄"W x 27³/₄"D



CNC Tool Rack

When mobility is not needed, the taller STOR-LOC[®] Tool Rack holds even more tools. Equipped with your choice of eight shelves - any taper. 62"H x 291/4"W x 273/4"D



CNC Wall Rack

When mobility is not needed and floor space is a concern, the STOR-LOC[®] CNC Wall Rack is the answer. Equipped with your choice of four shelves - any taper. 62"H x 291/4"W x 20"D



CNC Center Insert

Increase storage capacity by adding CNC Center Inserts to your CNC Stor-Caddy[®],CNC Tool Caddy or CNC Tool Rack.



Mini CNC Tool Caddy When space is limited, the STOR-LOC[®] Mini Tool Caddy offers mobility and is equipped with your choice of four shelves - any taper. 38"H x 23"W x 27¾"D



CNC Stor-Frame® Five pull-out drawers equipped with CNC tool decks and locking doors 78"H x 29¼"W x 30"D



Mobile Press Brake Tool Rack Equipped with three shelves and two drawers. 62"H x 46"W x 25"D

STOR-LOC[®] offers a variety of choices for organization and storage of CNC tools. Each STOR-LOC[®] CNC tool product provides protection and security, helping to get the most from your investment.





CNC Tool Decks Protect CNC tool holders by safely organizing your preset tooling.

No. Locations/Caddy

No. Locations/Rack

No. Loc/Insert-Strip

216

288

8



Turret Tool Decks Protect turret punches and dies by safely organizing your preset tooling.

108

144

5

60

80

5

CNC Tool Caddy/CNC Tool Rack									
Tool No.	CAT 30	CAT 35	CAT 40	CAT 45	CAT 50	2.00 SS			
BT	BT-30	BT-35	BT-40	BT-45	BT-50				
HSK-A	HSK40A	HSK50A		HSK80A		HSK63A			
HSK-B	HSK50B	HSK63B		HSK100B	HSK100A	HSK80B			
км	KM32	KM50		KM80		KM63A			
САРТО	C-4	C-5	C-6	C-8					
No. Locations/Shelf	36	36	18	18	10	18			

CNC Tool Caddy/CNC Tool Rack

Call factory for CAT-60, HSK125, HSK160, ER16, ER32, VDI and turret punch tooling

108

144

6

108

144

6

216

288

8

CNC Tool Cart

Tool No.	CAT 30	CAT 35	CAT 40	CAT 45	CAT 50	2.00 SS
вт	BT-30	BT-35	BT-40	BT-45	BT-50	
HSK-A	HSK40A	HSK50A		HSK80A		HSK63A
HSK-B	HSK50B	HSK63B		HSK100B	HSK100A	HSK80B
КМ	KM32	KM50		KM80		KM63A
САРТО	C-4	C-5	C-6	C-8		
No. Locations/Deck	36	36	24	24	18	24
No. Locations/Cart	144	144	72	72	54	72

Call factory for CAT-60, HSK125, HSK160, ER16, ER32, and VDI

Tool No.	CAT 30	CAT 35	CAT 40	CAT 45	CAT 50	2.00 SS	
вт	BT-30	BT-35	BT-40	BT-45	BT-50		
HSK-A	HSK40A	HSK50A		HSK80A		HSK63A	
HSK-B	HSK50B	HSK63B		HSK100B	HSK100A	HSK80B	
КМ	KM32	KM50		KM80		KM63A	
САРТО	C-4	C-5	C-6	C-8			
No. Locations/Deck	64	64	36	30	25	30	

Call factory for CAT-60, HSK125, HSK160, ER16, ER32, and VDI



Combo Tool/Collet Stands Combine tool holders and collets in one bench-mount tray. 4"or 6"H x 12"W x 8"D



CNC Stor-Strip Mount to machine or wall for point-of-use convenience. 3½"H x 28"W x 5"D



Bench Mount Collet Racks Mount to bench top for point-of-use convenience. 2"H x 16"W x 5"D



WELD-STOR® Welding Benches



The WELD-STOR® family of benches includes three sizes to accommodate any work space. Each WELD-STOR[®] bench is mobile and is fitted with a full $\frac{1}{2}$ " thick steel plate top.



37"H x 96"W x 36"D







STOR-LOC® Workstations

Need a work environment that meets your specific requirements? STOR-LOC[®] cabinets combine with a variety of work surfaces to create versatile and efficient workstations, Crafted of heavy gauge steel and fully welded, STOR-LOC® Workstations support up to 25,000 pounds. Choose from riser shelves in steel, maple, or the new STOR-TRAC® System. Workstations available in lengths of 48", 60", 72", 84", 90", 120" and 144".



Double-sided cabinet configuration with optional Maple Riser. Available in any dimension. shown 35¼"H x 90"W x 30"D



Single-sided cabinet/leg configuration with optional Maple Riser. Available in any dimension. shown 35¼"H x 72"W x 30"D

STOR-LOC[®] Workstations



Type EWP-ST

with STOR-TRAC[™] system and steel pegboard.



Type NW-ST Extra Wide Plus mobile cabinet Narrow Wide mobile cabinet with STOR-TRAC[™] system and steel pegboard.



configuration with backstop. shown 38"H x 60"W x 30"D

Workstations Accessories

MAXIMUM storage in MINIMUM space!







Organize small wire spools on a shelf or bench top. Accommodates 6–8 spools, up to 12" diameter. 12"H x 36"W x 12"D



Machine Stand

Custom designed stands to support measuring machines and other special applications. Shown 24"H x 23"W x 45"D Available in any size.



STOR-LOC[®] Solutions

SPECIALTY PRODUCTS to meet specific demands!



Vu-Loc® Cabinet

3 drawer storage for standard tooling with locking plexiglass doors and choice of Tool Board Kit. 82"H x 43¹/4"W x 30"D



Stor-Cart[®] Mobile shop cart designed for quick kitting of tools. Shown with 2 drawers. 42"H x 30"W x 22"D



CNC Stor-Cart® Mobile shop cart designed for quick kitting of tools. Shown with 2 drawers and CNC shelf. 42"H x 30"W x 22"D



Clean-Stor®

Built with 304 or 316 stainless steel, for clean-room storage or for wash-down applications. 82"H x 33"W x 30"D



Stor-Loc® Truck Box Cabinets Designed to fit side compartments on

service trucks. Custom sizes available. Shown 20° H x 43° 4 W x 16° M^oD



Type S Workstation with optional STOR-TRAC™ system with Steel Pegboard. Available in any dimension. shown 35¼″H x 72″W x 30″D



Type SMP

Type S Workstation with optional Maple Shelves, Maple Riser and Steel Pegboard. Available in any dimension. shown 351/4"H x 72"W x 30"D



Overhead Storage Available in any dimension. Shown 36"H x 30"W x 18"D



Computer Cabinet

Secures computer hardware while protecting it from dust and chips. Includes roll-away keyboard drawer, roll-out printer shelf and ventilating fan with filter. 62"H x 30"W x 30"D



Stor-Loc[®] Gun Cabinet Safety and security combine with the convince of full view locking drawers. 48"H x 43¹/₄"W x 27³/₄ D



Standard-wide mobile cabinet with 7 drawers and retainer top, stores a full range of tool sizes with complete visibility. 45"H x 30"W x 28"D



Super-Wide Drawers For special applications. 84"W x 30"D shown

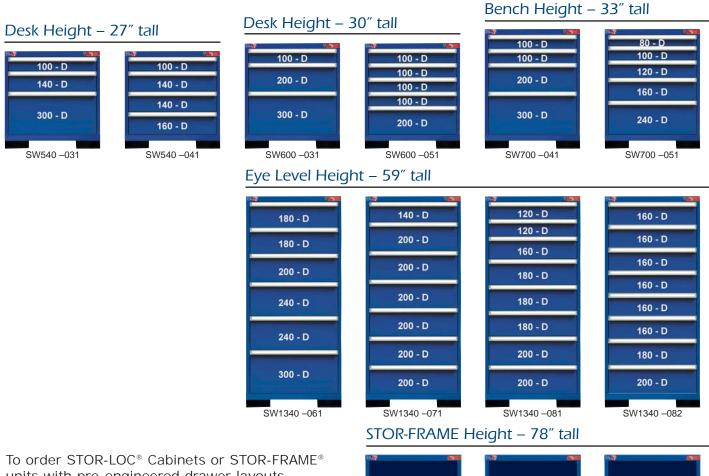


STOR-LOC[®] Solutions

Popular Models

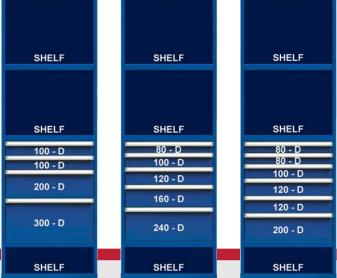
Order our most popular configurations with a single model number!

We have assembled some of the most frequently used cabinet/drawer combinations to make it easy to order with one model number. Select standard drawer layouts and accessories from pages 12–13. STOR-LOC[®] Cabinet and STOR-FRAME[®] units are assembled and ready to use.



To order STOR-LOC[®] Cabinets or STOR-FRAME[®] units with pre-engineered drawer layouts, change the prefix "SW" or "SF" to prefix "RM". Drawer layouts are configured as follows:

Layout 4
Layout 3
Layout 1
Layout 5
Layout 8



SF1860 -051

SF1860 -061

SF1860 -041

Counter Height (seated) – 41["] tall







Parts and tool storage with multiple workstations in ag shop




Parts storage in auto service department



In-plant parts department

Colors

Choose from 12 attractive colors, all with a durable powder-coat finish, or ask for a complete color chart to choose from additional colors, all at no additional cost to you.



Optional ESD powder coating available at additional charge. All colors available in gloss or sand texture. Color selection subject to availability.





STOR-LOC Modular Drawer System Division of Ryan Metal Products

880 N. Washington Avenue Kankakee, IL 60901

Toll Free Phone: (800) STORLOC (800) 786-7562 Toll Free Fax: (800) 315-8769

> Phone: (815) 936-0700 Fax: (815) 936-0767 E-mail: sales@storloc.com www: storloc.com

Made by American Craftsmen in the USA Components