

## Port & Company<sup>®</sup> Fan Favorite Fleece Pullover Hooded Sweatshirt. PC850H



You'll be the biggest fan of this smooth-faced fleece.

- 8.5-ounce, 80/20 ring spun cotton/poly
- 78/22 ring spun cotton/poly (Athletic Heather)
- 50/50 ring spun cotton/poly (Dark Heather Grey)
- 100% ring spun cotton face (except Athletic Heather and Dark Heather Grey)
- Removable tag for comfort and relabeling
- Locker patch
- Twill-taped neck
- Ideal for direct to garment (DTG) printing

### **CARE INSTRUCTIONS**

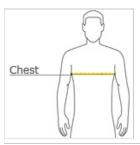
Machine wash cold. Inside out with like colors. Only non-chlorine bleach when needed. Tumble dry low. Do not iron.







### **HOW TO MEASURE**



### CHEST WIDTH

Measure under the arm and around the fullest part of the chest with arms down, keeping tape horizontal.

### SIZE CHART

		XS	S	М	L	XL	2XL	3XL	4XL
Che	est	32-34	35-37	38-40	41-43	44-46	47-49	50-53	54-57

### COLOR INFORMATION



Athletic Heather Athletic Kelly PMS COOL GRAYPMS 7733C



Team Navy Team Purple PMS 2766C PMS 669C



Bright Red PMS 186C



Charco al Dark Heather PMS COOL GRAY Grey PMS 7540 C



Forest Green PMS 7736C



Garnet PMS 195C



Jet Black Orange PMS NTR BLACK PMS 172C



Sapphire PMS 2185C



Team Cardinal PMS 201C



True Royal PMS 7687C



White

# PORT & COMPANY

### Port & Company® Youth Fan Favorite Fleece Pullover Hooded Sweatshirt. PC850YH



You'll be the biggest fan of this smooth-faced fleece.

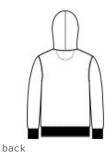
- 8.5-ounce, 80/20 ring spun cotton/poly
- 78/22 ring spun cotton/poly (Athletic Heather)
- 50/50 ring spun cotton/poly (Dark Heather Grey)
- 100% ring spun cotton face (except Athletic Heather and Dark Heather Grey)
- Removable tag for comfort and relabeling
- Locker patch
- Twill-taped neck
- Front pouch pocket
- No drawcord at hood
- Ideal for direct to garment (DTG) printing

#### **CARE INSTRUCTIONS**

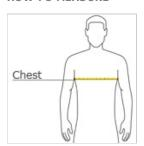
Machine wash cold. Inside out with like colors. Only non-chlorine bleach when needed. Tumble dry low. Do not iron.







### **HOW TO MEASURE**



### CHEST WIDTH

Measure under the arm and around the fullest part of the chest with arms down, keeping tape horizontal.

### **SIZE CHART**

	XS	S	М	L	XL
Size	4	6/8	10/12	14/16	18/20
Chest	25-26	26-28	28-30	30-32	32-35

### **COLOR INFORMATION**







Charcoal Dark Heather PMS COOL GRAY Grey PMS 7540 C



Jet Black

Team Navy PMS NTR BLACK PMS 2766C



True Royal



White