2024 USAAZ STATE JOAD INDOOR CHAMPIONSHIPS

WHEN February 24-25, 2024

WHERE Ben Avery Indoor Archery Range

4044 W Black Canyon Highway Phoenix, AZ 85086



SCHEDULE

SATURDAY FEBRUARY 24TH

MORNING SESSION

- \Rightarrow 8:00A EQUIPMENT INSPECTION
- ⇒ 8:30A 2 ENDS OF OFF PRACTICE
- ⇒ 5 MIN BREAK AFTER 10 ENDS
- ⇒ FINAL 10 ENDS

AFTERNOON SESSION

- ⇒ 1:00P EQUIPMENT INSPECTION
- ⇒ 1:30P 2 ENDS OF OFF PRACTICE
- ⇒ 5 MIN BREAK AFTER 10 ENDS
- ⇒ FINAL 10 ENDS

SUNDAY FEBRUARY 25TH

MORNING SESSION

- \Rightarrow 8:00A EQUIPMENT INSPECTION
- ⇒ 8:30A 2 ENDS OF OFF PRACTICE
- ⇒ 5 MIN BREAK AFTER 10 ENDS
- ⇒ FINAL 10 ENDS

AFTERNOON SESSION

- \Rightarrow 1:00P EQUIPMENT INSPECTION
- ⇒ 1:30P 2 ENDS OF OFF PRACTICE
- ⇒ 5 MIN BREAK AFTER 10 ENDS
- ⇒ FINAL 10 ENDS

AWARD CEREMONY WILL START APPROXIMATELY 10 MINUTES AFTER ALL SCORE-CARDS ARE TURNED IN AND VERIFIED.

ALL ARCEHRS WILL BE SENT A SURVERY ON HOW THEY WISH TO RECEIVE THEIR AWARD IF THEY MAKE THE PODIUM. Desert Sky Archers would like to thank USA Archery Arizona for allowing us to bring this event to you once again. We hope you shoot strong and to the best of your availability.

The following rules and guidelines will be enforced. Please take note of the USA Archery Dress Code that will be enforced. It is listed on the next page.

By signing up for the tournament your agreed to the following:

<u>SafeSport</u>

World Archery Rules

USA Archery Rules

USA Archery Code of Conduct

Photo and Liability Release

Athlete's Pledge

This program and the link below serve as the required USA Archery Minor Athlete Abuse Prevention Policy.

Please read through the policy. Archers safety and enjoyment of the sport is paramount to Desert Sky Archers.





Tournament Format

- ⇒ 3 Arrow ends of 2 Minutes
- ⇒ 1 round of 60 arrows
- ⇒ Check <u>BetweenEnds</u> for your lane assignments
- ⇒ Electronic timer in use
- ⇒ Electronic and paper scoring
- ⇒ AB/CD target format-see bale layout on page 4
- ⇒ AB will shoot first on odd ends
- ⇒ CD will shoot first on even ends
- ⇒ Please make sure your archers are skilled in scoring



Dress Code

The USA Archery (USAA) Dress Code Policy applies to the following individuals when in front of the Spectator Line at USAA Sanctioned Events: athletes, coaches, managers, credentialed media, team officials, tournament officials, and archer agents.

- 1. Must present a professional, athletic appearance while on the field. (torn, ripped or heavily soiled clothing articles are not allowed.).
- 2. Shorts, skorts and skirts must be professional in appearance and length.
- 3. Camouflage clothing is only disallowed for broadcast/live streamed medal matches at national events and after the first cut at U.S. Team Trials Events.
- 4. Denim is allowed, but must not be torn, ripped or have holes. See Appendix A.
- 5. Leggings (tight fitting/yoga-type stretch pants) are allowed, but must not be transparent/translucent above the knee.
- 6. Upper garments must cover the front and back of the body, and the midriff when at full draw. They must also have sleeves.
- 7. Shoes must cover the entire foot unless pre-approved by USAA due to an injury or disability. Sport/athletic shoes are recommended.
- 8. At no time will any article that bears wording, insignias, innuendo or images determined by USAA to be offensive or inappropriate be allowed on the field



Arrow Requirements

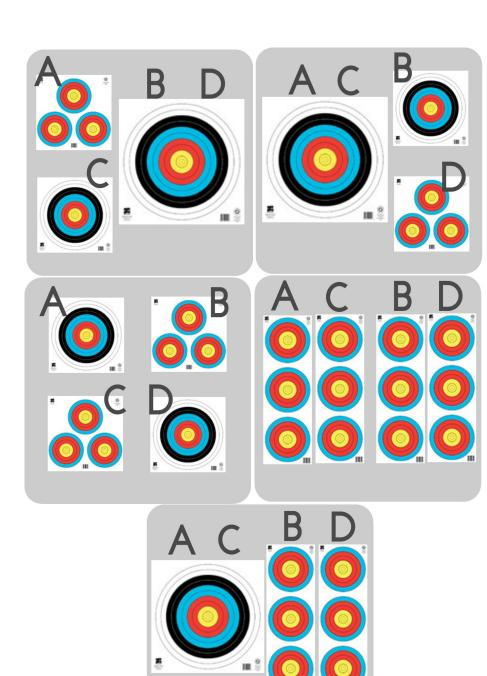
11.1.7. Arrows of any type may be used provided they comply with the common meaning

of the word "arrow" as used in target archery, and do not cause undue damage to target faces or butts.

11.1.7.1. An arrow consists of a shaft with a tip (point), nocks, fletching and, if desired, cresting. The maximum diameter of arrow shafts shall not exceed 9.3mm (arrow wraps shall not be considered as part of this limitation as long they do not extend further than 22cm toward the point of the arrow when measured from the throat - nock hole where the string sits - of the nock to the end of the wrap); the tips (points) for these arrows may have a maximum diameter of 9.4mm. All arrows of every athlete shall be marked with the athlete's name or initials on the shaft. All arrows used in any end shall be identical and shall carry the same pattern and colour(s) of fletching, nocks and cresting, if any. Tracer nocks (electrically/ electronically lighted arrow nocks) are not allowed.



Target Face Layout



Welcome from the

Tournament

Director

Desert Sky Archers is excited to host this years USA Archery Arizona State JOAD Indoor Championship. It is always exciting to see our young archers compete for the Gold Medal.

Please make sure you feed and water your young archer. Their nutrition is of utmost importance during the competition to ensure they perform at their highest level.

Make sure their equipment is ready for the tournament. Check all the nuts and bolts, arrows, string, etc. Make sure they have the appropriate number of arrows in their quiver. Hint, it is more than 3.

Make sure you arrive in plenty of time to get their equipment inspected, check in, hang their target face and socialize. They are going to have anxiety, do not add to it by running late.

MOST IMPORTANT:

Public service announcement. Your archer is 100% responsible for the accuracy of their scorecard. It does not matter if they were writing or inputting the scores on the tablet, calling arrows or assisting. Your archer is responsible for it being correct. This is a State Championship, make sure they know how to score and their responsibilities at the bale.

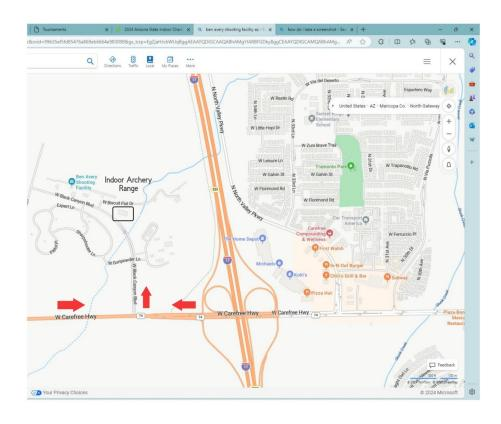
How do I get there?

The Ben Avery entrance you need is NOT the one at the stop light. The entrance you need is the one closest to I-17. It is on the North side of the road about 1/8 mile west of I-17. There is a big sign.

From I-17, Heading west from I-17 take the first right onto the Ben Avery Shooting Facility Property and follow the road as it curves left. After the road is heading west, take the first right and another immediate right. You will see the bldg. on the right. Beige metal building.

From Lake Pleasant Parkway, Heading east form Lake Pleasant Parkway, go straight through the traffic light. You will come to the main entrance on your left. Nice brick sign. Enter. Go straight until the road itself curves left. After the road is heading west, take the first right and another immediate right. You will see the bldg. on the right. Beige metal building.

Be prepared for a lot of road closures this weekend. ADOT, MCDOT and the City of Phoenix are all doing road repair and expansions over the weekend. See AZ511 for current road conditions the Friday



2024 Officials and Volunteers

Rick Bachman-Tournament Director

Krista Colonna-Assistant TD

Bud Lord-CPJ/DOS

Sheri Rhodes-DOS

Kristine Krebs-Line Judge

Shawna Cordeiro-Line Judge

Michael McCullough-Line Judge

Steve Yee-Scoring

Susan-Scoring

Melanie Bachman-Lunch Runner

Dan Baker

Nico Baker

Sierra Egolf

Jared Egolf

Kerry Stadjuhar

Tim Liston

Ed Walters

Hailey Chambers

Kristine Krebs

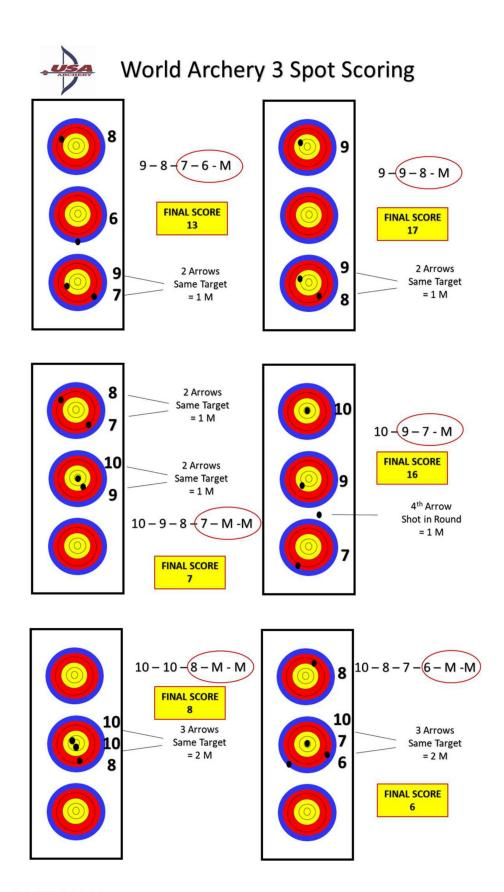
Katie Krebs

Rachel Gularte

Jolynn Turner

Tim Turner

There are many more!



WA RULE 14.1.6.

For indoor events when triple faces are used, arrows may be shot in any order, but if more than one arrow is shot into the same scoring area, both (or all) arrows count as part of that end, but only the lowest value arrow shall score. The other arrow, or arrows, in the same spot shall be scored as a miss, or as misses. Any arrow missing the outermost blue 6-zone shall be scored as a miss.



This is a state championship. Archers are expected to know how and participate in the scoring process at the bale. 2024 Arizona State Indoor Championships

Jan 20, 2024 - Jan 28, 2024

Your division

9s

Class/Div:

Name: This will have your name Session: Lane Number of 1st round Target:

This will have the shooting day and time

Your division

9s

10s

Total

Sum

3

Rnd 1

2 2

29 49

29 20

9 10

10 10

Σ 0

> 2 3

an archer misses, write an M not a '0'

When

and clearl

legibly

write

Please

S 9

4

Lane Number of 2nd round

Target:

Class/Div:

Session: This will have the shooting day and time Name: This will have your name

Rnd 2	1	2	8	Sum	Total	10s
_	10	10	10	30	30	8
2	10	10	8	28	89	
3						
4						
5	Do N(JT con	tinue r	Do NOT continue round 1 scoring to this	ing to this	
9	30 arr	30 arrow round.	nd.			
7						
8						
6						
10						

Signiture of archer stating the scorecard is complete and correct Archer:

Totals

9

0

 ∞

Scorer(s): One of the scorers other than you sign here

Archer: Signiture of archer stating the scorecard is complete and correct

Totals

One of the scorers other than you sign here Scorer(s):

Fill out the scorecard complete and return to scoring table as a bale team. All bale members need to be present. DO NOT leave until your scorecard has been turned in and confirmed. After the scorecard is turned in, there will be no scoring changes even if the math is incorrect. The archer owns the scorecard and is 100% responsible for it being accurate. Even if the archer did not write the scores down.

	Score	10s	9s
Rnd 1	1st Round total	10s	98
Rnd 2	2nd Round Total	10s	86
Total	Tournament total	10s	86

Seating

Seating is available for archers. The archers seating area is for ARCHER'S ONLY. No exceptions except for those requiring pre approved assistance.

Coaches will have a row of cafeteria style benches right behind the archer's area. Coaches must have Level 2 coaching certification with current background and SafeSport in place. I will see who is sitting there and confirm on line your certifications. If it is not approved on USA Archery Validation, I will ask you to move to spectator seating.

Spectator seating is right behind coaches' seating. We do not provide chairs for spectators. Please bring your comfortable chair for you to enjoy the excitement.



Between Ends Scoring and Wifi

- ⇒ Archers will be using paper and tablet scoring
- ⇒ Scoring will be live via this <u>Be-tweenEnds.com</u>
- ⇒ We will not be giving out the new password to ensure the tablets work smoothly on the system.
- ⇒ We do have installed a Cell Phone signal booster to help with your cell signal.

DSA Snack Bar

Water is free to everyone. DO NOT USE THE WATER FOUNTAIN!

We will have Pop, Candy and Chips.

\$2 per item

Photos available on Smug Mug

You can purchase professional prints and cool items with your favorite archer on them. Use this link to our Smug Mug site

If you just want a digital image, just send us an email and tell us which photo you want. We will send it to you for free.