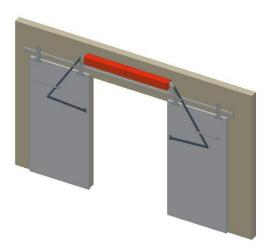


### CAREY AUTOMATIC DOOR, LLC

#### MAGIC-DOOR Pneumatic Door Operator Product & Spare Parts Catalog

(Formerly known as STANLEY MAGIC-DOOR Pneumatic Operator)



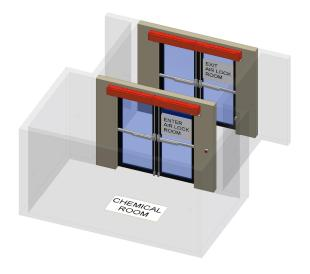


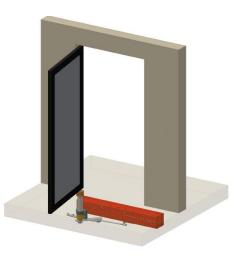
# Pneumatic (ALL AIR), Explosion Proof Automatic Operators & Interlock Systems Electro-Pneumatic Door Operators

#### **Advantages:**

The Most Reliable, Durable & Cost Effective Automatic Door Operator in the Industry for 70 years!

Virtually Maintenance Free for 20 - 30+ years!





Tel: (203) 267-4278 Fax: (203) 267-4292 A 100% Woman-Owned Small Business www.careydoor.com

Southbury, Connecticut sales@careydoor.com

# Carey Automatic Door, LLC INDEX

C-1	INDEX
C-2	Company Overview
C-3	100% Pneumatic (ALL AIR), Explosion Proof Operator Information
C-4	Electro-Pneumatic Operator Information
C-5	Product Overview
C-6	System Applications
CP-1	INDEX: MAGIC-DOOR PNEUMATIC OPERATOR PACKAGES
CP-2	Airlock & Interlock Door Systems for ALL AIR (Explosion Proof) Applications
CP-3	Single Swinging Doors (ALL AIR available)
CP-4	Pair of Swinging Doors, One Operator (ALL AIR available)
CP-5	Pair of Swinging Doors, Two Operators (ALL AIR available)
CP-6	Swinging Doors with Concealed Operator (ALL AIR available):
	Magic STAR: Concealed Overhead & Magic MOLE: Concealed Under Floor
CP-7	Single Sliding Doors (ALL AIR available)
CP-8	Bi-Parting Sliding Doors, One Operator
CP-9	Bi-Parting Sliding Doors, Pair of Operators (ALL AIR available)
CP-10	Single Sliding Fire Doors
CP-11	Bi-Parting Sliding Fire Doors
CP-12	Swinging Fire Doors

(Continued)

# Carey Automatic Door, LLC INDEX

CPD-1	INDEX: REPLACEMENT PARTS
CPD-2	OSX ALL AIR (Explosion Proof) Operators and Valves
CPD-3	OSX ALL AIR (Explosion Proof) Valves
CPD-4	OSX ALL AIR (Explosion Proof) Operator Parts
CPD-5	OSX ALL AIR (Explosion Proof) Palm Buttons and Pull Cords
CPD-6	Operators & Case Covers
CPD-7	Carriage & Slide Assembly
CPD-8	Slide Bar
CPD-9	Ball Studs & Trip Rod Switch
CPD-10	Rod & Safety Switch Assembly
CPD-11	Checking Cylinder Assembly
CPD-12	Power Cylinder Assembly
CPD-13	Plug-In Relays
CPD-14	Valve Assembly (DC Valves for OS Operator)
CPD-15	Valve Assembly (AC Valves & Auto-Slide Valves)
CPD-16	Monorail Tracks
CPD-17	Monorail Hangers & Wheels
CPD-18	Rollers & Wheels
CPD-19	Pivots
CPD-20	Door Brackets
CPD-21	MAGIC MOLE Pivots (Concealed Under the Floor)
CPD-22	MAGIC STAR Pivots (Concealed Above the Ceiling)
CPD-23	Cables
CPD-24	Door Rods
CPD-25	Emergency Release (Brackets & Door Arms)
CPD-26	Accessories
CPD-27	Counterweights
CPD-28	Accessory, Angle & Cable Packages
CPD-29	Auto-Slide Replacement Parts
CPD-30	Accessory Packages
CPD-31	Exploded View of 0-11-14" Pneumatic Operator & Parts
CPD-32	Decals

## Carey Automatic Door, LLC

Carey Automatic Door, LLC manufactures **MAGIC-DOOR Pneumatic Operators** for swinging and sliding door applications (formerly known as the **STANLEY MAGIC-DOOR Pneumatic Operator**).

MAGIC-DOOR Pneumatic Operators have provided automatic swinging and sliding door solutions for a wide variety of healthcare, pharmaceutical, industrial and commercial applications since 1940. The first industrial applications were installed at Chicago O'Hare International Airport and Penn Station in New York City.

Carey Automatic Door, LLC manufactures the following swinging and sliding door equipment:

#### 100% Pneumatic (ALL AIR), Explosion Proof Automatic Door Operators & Interlock Door Systems:

Applicable for hazardous swinging and sliding door applications. Interlock door systems provide for opening of one set of doors and latching of the other set to prevent simultaneous opening of both sets of doors. *No Electrical or Electronic Components*. Powerful, instantaneous action due to Operator ALL AIR Valve System proximity above door. The entire system is driven by pneumatic cylinders and valves. State of the art valves with condensed valve configuration contained within Operator case. Moving components are manufactured from non-sparking materials. Von Duprin exit devices with pneumatic latch retraction compatible. Proven track record for use in environments with volatile chemicals.

Ideal for Pharmaceutical, Chemical, Industrial Products, Manufacturing, Defense, and Ordinance Facilities, Oil Refineries, Industrial Plants, Nuclear Power Plants, Processing Plants, Industrial Bakeries, Flour and Feed Mills, Gas Utility Plants, Water Treatment Plants, Coal Preparation Plants, Clean Rooms, Wash Down Areas.

#### **Electro-Pneumatic Door Operators:**

Applicable for heavy access swinging and sliding doors up to 1,200 lbs. per leaf. For locations where severe conditions are found such as strong winds, pressures or where fast operation required.

Concealed operators available under the floor (Magic Mole) & above the ceiling (Magic Star) for commercial and institutional applications. For use with Lead Lined Doors, Hollow Metal Doors, Fire Doors, Blast Resistant Doors.

Ideal for Hospitals (Radiology & Oncology Depts.), Industrial Buildings, Historical Buildings, Universities, Airports, Cathedrals, Government Buildings, Post Offices, Museums, Casinos, Factories, Loading and Shipping Areas.

#### **CUSTOMERS SERVED**

3M Company Amgen, Inc.

Anagram International

Aspen Aerogels

Boehringer Ingelheim Corp.

Boeina

BP Exploration, Inc. Bristol-Myers Squibb

Camp Lejeune Naval Hospital

Cleveland Clinic

Corpus Christi Army Depot

Covidien

Crane Army Ammunition Activity

Cytec Industries

Dow Chemical Company Dow Corning Corp.

DuPont, Inc.

Eastman Chemical Company

Estee Lauder

Federal Reserve Banks Genzyme Biosurgery

Goodrich Fuel & Utility Systems

Grain Processing
Harrah's Casino
Holy Name Cathedral
Hospira Pharmaceuticals

**IST USA** 

Kohler Corporation Lockheed Martin Corp.

Los Alamos National Laboratory

Markem CIJ Manufacturing

Mavo Clinic

McAlester Army Ammunition Nat'l Institute Environ. Health Ortho Clinical Diagnostics
Palisades Nuclear Power Plant

Patheon Pharmaceuticals

**PPG Aerospace** 

Raytheon Missile Systems Regeneron Pharmaceuticals Sandia National Laboratories

Sigma-Aldrich Corp.

Solvay

St. Jude Hospital

**United Nations Headquarters** 

LIPS

**United States Post Offices** 

United States Treasury Department University of South Carolina

Woodward Governor Company Wyeth Ayerst Laboratories

## Carey Automatic Door, LLC OSX ALL AIR (EXPLOSION PROOF) OPERATOR PACKAGES

#### 100% PNEUMATIC (ALL AIR) & EXPLOSION PROOF OPERATORS

100% Pneumatic (ALL AIR) Door Systems: pneumatically operated with no electronics.

**Explosion Proof Door Systems:** pneumatically operated with no electronics as well as all moving components are manufactured from non-sparking materials.

#### 100% Pneumatic (ALL AIR) & Explosion Proof Operators:

Air Opening and Air Closing (no electricity involved) - pneumatically controlled from central air supply or separate compressor. Opening and closing action will be individually controlled by separate built-in pressure regulators and opening and closing valves, which are all adjustable for pressure and volume for required speed and power. All regulators and valves can be self-contained within a control box at the door location. The operator will be capable of operating doors against wind velocities (and equivalent stack pressures) up to 40 miles per hour. Built-in two-stage checking cylinders for both opening and closing limits. The operator will instantaneously recycle the door to the full open position from any point in closing cycle. The operator will be activated by two pneumatic push plate or pull cord assemblies. The entire system is driven by pneumatic cylinders and valves without the use of electrical or electronic components.

#### **FACTORS TO CONSIDER BEFORE ORDERING:**

**OPENING**: Determines size of operator required

**HAND**: Swinging Doors:

Specify Right Hand for clockwise, Left Hand for counterclockwise

Sliding Doors:

Specify Right Hand if door slides to the left to open, Left Hand if door slides to right

**HEIGHT CLEARANCE**: Distance required from top of door to ceiling or obstruction

**SIDE CLEARANCE**: Distance required between jamb and side wall for door bracket

**REVEAL**: Distance from back of operator case to inside surface of door in closed position.

Varies with door thickness and hanging.

#### **AVAILABLE ACTIVATION OPTIONS:**

Standard: Push palm button or pull cord to open, hold open with 0 - 30 second time delay, automatic close (single acting spring close or double acting power close depending on weight of door)

Optional: Push palm button or pull cord to open, stays open, push palm button or pull cord to close

Carey Automatic Door, LLC, its employees and associates are not architects, engineers or building code experts. Automatic doors if not installed or maintained properly can cause serious bodily injury. Always consult the proper experts before purchasing a system in a hazardous area.

## Carey Automatic Door, LLC ELECTRO-PNEUMATIC OPERATOR DESCRIPTION

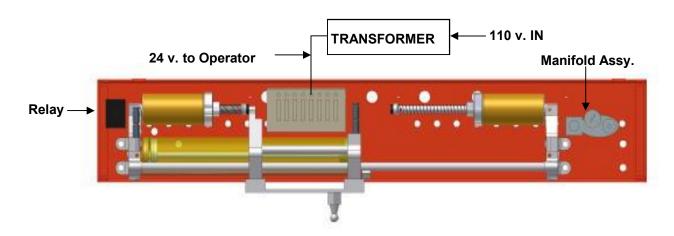
#### **DESCRIPTION OF AN ELECTRO-PNEUMATIC DOOR OPERATOR:**

- 1. An Operator powered from a central air supply or separate compressor.
  - a. This may be a single or double unit depending on the width and weight of door.
  - b. May be mounted to header above the door.
  - c. May be concealed either above or below the door with special pivots.
- Connecting Links from Operator to door which permit door movement when Operator is actuated.
  - a. Swinging and Bi-Folding doors.
    - 1. Door bracket on door.
    - Door rod which couples door bracket to Operator slide.
  - b. Sliding doors.
    - 1. Lever and connecting links coupling door to Operator and slide.
- 3. Opening and Closing Valves (electrically energized) mounted in Operator to control opening speed.
  - a. Closing may be by:
    - 1. Springs mounted in Operator.
    - 2. Pneumatically or electrically energized closing valve mounted in Operator.
- Controls to actuate Operator.
  - a. Infrared safety systems.
  - b. Motion sensors.
  - c. Carpets/mats for pedestrian traffic (or equivalent).
  - d. Photoelectric for fully automatic operation (or equivalent).
  - e. Manual switches or valves (pull cords, push buttons, etc.) for semi-automatic operations.

#### **HOW AN ELECTRO-PNEUMATIC OPERATOR WORKS:**

The Operator is an air powered cylinder which is plunger actuated when air is introduced into the power cylinder through controlling valves.

When a signal is sent to the Operator, the air valve is actuated and compressed air is admitted into the power cylinder. The compressed air drives the power cylinder piston which moves the slide assembly. A door rod and bracket attached to the slide assembly opens the door. As the door comes to a completely open position, a trip rod on the slide assembly actuates the holding Micro-Switch. When the door has reached the full open position and the signal is deactivated, the valve is de-energized - thus shutting off the air power to the cylinder. This action allows the air in the cylinder to exhaust through an adjustable port located on the air valve. The power springs or closing air then return the slide assembly to the closed position, closing the door. Checking cylinders are provided to smooth out the final opening and closing door motions.



## Carey Automatic Door, LLC PRODUCT OVERVIEW

#### **INDUSTRIAL PNEUMATIC OPERATOR:**

Heavy-duty pneumatic swing and slide door operators are ideal for door panels that require industrial strength performance. The MAGIC-DOOR Pneumatic Operator is available in three operational modes, OS Single Acting, OD Double Acting and ALL AIR. The operator stroke will vary in length from 14" to 36" depending on factors of width and weight of the door to be opened. Select the operator that best fits your application requirements.

#### AIRLOCK & INTERLOCK SYSTEM FOR EXPLOSION PROOF APPLICATIONS:

100% ALL AIR (Explosion Proof) Automatic Door Operators. The airlock and interlock system consists of two pairs of swinging ("IN" or "OUT") or sliding doors with a specific requirement to ensure that one pair of doors is disabled while the other set of doors is in motion. In addition, pneumatic exit devices can be incorporated into the swinging door system for automatic unlatching and safe exiting. The entire system is driven by pneumatic cylinders and valves without the use of electrical or electronic components. Components are manufactured from non-sparking materials. Easy installation with state of the art valves with condensed valve configuration. Time delay option (1 to 60 seconds) available on opening and closing cycle.

#### OS SINGLE ACTING PNEUMATIC OPERATOR:

Air Power Opening and Spring Closing - pneumatically powered from a central air supply or separate compressor. Opening action shall be controlled by built-in pressure regulator which is adjustable for pressure and volume for required speed and power at the door location. The closing speed is controlled by power springs and valve exhaust adjustment. Built-in two stage checking cylinders for both opening and closing limits. The operator will contain a plug-in electrical control relay with adjustable time delay. The operator will instantaneously recycle the door to full open position from any point in the closing cycle.

#### OD DOUBLE ACTING PNEUMATIC OPERATOR:

Air Power Opening and Air Power Closing - pneumatically powered from a central air supply or separate compressor. Opening and closing action will be individually controlled by separate built-in pressure regulators which are adjustable for pressure and volume for required speed and power at the door location. The operator will be capable of operating doors against wind velocities (and equivalent stack pressures) up to 40 miles per hour. Built-in two-stage checking cylinder for both opening and closing limits. The operator will contain a plug-in electrical control relay with adjustable time delay. The operator will instantaneously recycle the door to full open position from any point in the closing cycle.

#### OSX ALL AIR OPERATOR (EXPLOSION PROOF) APPLICATIONS:

Air Opening and Air Closing (no electricity involved) - pneumatically controlled from central air supply or separate compressor. Opening and closing action will be individually controlled by separate built-in pressure regulators and opening and closing valves, which are all adjustable for pressure and volume for required speed and power. All regulators and valves can be self-contained within a control box at the door location. The operator will be capable of operating doors against wind velocities (and equivalent stack pressures) up to 40 miles per hour. Built-in two-stage checking cylinders for both opening and closing limits. The operator will instantaneously recycle the door to the full open position from any point in closing cycle. The operator will be activated by two class 10 MA-10 pull cord valve assemblies or palm buttons.

**NOTE:** The OSX ALL AIR Operator can not be used in the O-20 and O-21 slide packages. The OSX operator will be factory modified to function as a single acting air operator for labeled sliding fire door packages.

PAGE: C-5

## Carey Automatic Door, LLC SYSTEM APPLICATIONS

#### **SINGLE SWINGING DOORS:**

**0-1S** Pneumatic Operator Packages. For use with single swinging doors in industrial applications. One operator designed to swing a single hinge hung door either IN or OUT. Maximum door opening width is 72".

#### **DOUBLE SWINGING DOORS:**

- **0-2S** Pneumatic Operator Packages. For use with pairs of swinging doors that require complete speed control for varying conditions in industrial applications. One operator designed to swing a pair of hinge hung doors, one IN and one OUT (double egress). Balances door loads due to stack pressure or wind, assures smooth operation. Maximum door opening width is 120".
- **0-11S Pneumatic Operator Packages**. For use with pairs of swinging doors in industrial applications. One operator designed to operate a pair of doors swinging IN or OUT. Maximum door opening width is 72".
- **0-4S** Pneumatic Operator Packages. For use with pairs of swinging doors that require complete speed control for varying conditions in industrial applications. Two operators coupled to operate a pair of doors swinging IN or OUT. Maximum door opening width is 144".

**Swinging Fire Door Packages**. An automatic fire door package is available and will interface with the single acting 14" stroke operator.

#### SINGLE SLIDING DOORS:

- **0-7 Pneumatic Operator Packages**. For use with single sliding doors in industrial applications. Available for labeled fire door applications. For doors that slide either Left or Right of the opening. Maximum door opening width is 96".
- **07-D Pneumatic Operator Packages**. For use with heavy single sliding doors in industrial applications. Available for labeled fire door applications. For doors that slide either Left or Right of the opening. Maximum door opening width is 144".
- **0-20 Pneumatic Operator Packages**. For use with single sliding doors in commercial applications. Not available for labeled fire door applications. For doors that slide either Left or Right of the opening. For cosmetic reasons, the drive arm linkage is replaced by a cable drive mechanism. Maximum door opening width is 71".

#### **BI-PART SLIDING DOORS:**

- **0-9 Pneumatic Operator Packages**. For use with pairs of sliding doors in industrial applications. Available for labeled fire door applications. Maximum door opening width is 192".
- **09-D Pneumatic Operator Packages**. For use with pairs of heavy sliding doors in industrial applications. Not available for labeled fire door applications. Maximum door opening width is 288".
- **0-21 Pneumatic Operator Packages**. For use with pairs of sliding doors in industrial and commercial applications. Not available for fire door applications. For cosmetic reasons, the drive arm linkage is replaced by a cable driven mechanism. Maximum door opening width is 144".

# Carey Automatic Door, LLC INDEX: MAGIC-DOOR PNEUMATIC OPERATOR PACKAGES

CP-1	Index
CP-2	Airlock & Interlock Door Systems for ALL AIR (Explosion Proof) Applications
CP-3	Single Swinging Doors (ALL AIR available)
CP-4	Pair of Swinging Doors, One Operator (ALL AIR available)
CP-5	Pair of Swinging Doors, Two Operators (ALL AIR available)
CP-6	Swinging Doors with Concealed Operator (ALL AIR available):
	Magic STAR: Concealed Overhead & Magic MOLE: Concealed Under Floor
CP-7	Single Sliding Doors (ALL AIR available)
CP-8	Bi-Parting Sliding Doors, One Operator
CP-9	Bi-Parting Sliding Doors, Pair of Operators (ALL AIR available)
CP-10	Single Sliding Fire Doors
CP-11	Bi-Parting Sliding Fire Doors
CP-12	Swinging Fire Doors

PAGE: CP-1

## Carey Automatic Door, LLC AIRLOCK & INTERLOCK DOOR SYSTEMS

#### 100% Pneumatic (ALL AIR), Explosion Proof Airlock & Interlock Door Systems

The airlock & interlock system consists of two pairs of swinging ("IN" or "OUT") or sliding doors with a specific requirement to ensure that one pair of doors is disabled while the other set of doors is in motion. In addition, pneumatic exit devices can be incorporated into the swinging door system for automatic unlatching and safe exiting. The entire system is driven by pneumatic cylinders and valves without the use of electrical or electronic components. All moving components are manufactured from non-sparking materials. State of the art valves with condensed valve configuration. Time delay option (1 to 60 seconds) available on opening and closing cycle. Reopening feature during closing cycle.

See Page C-3 for additional ALL AIR and Explosion Proof information.

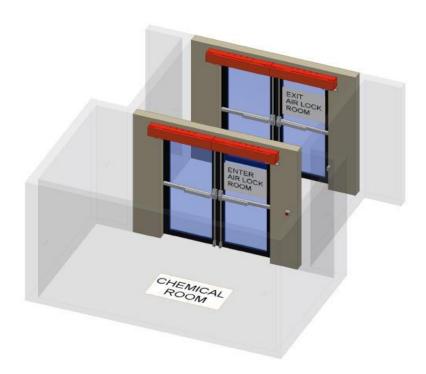
#### **Description of a Swinging and Sliding Airlock & Interlock Door System**

The OPERATOR is an air powered cylinder which is activated by pneumatic push plates or pull cords which in turn introduces air into the power cylinder through a series of valves.

When one of the (4) four push plates and/or pull cords is activated, the following occurs:

- 1. A signal is sent through a series of valves and sets the priority for either Doors "A" or "B" to be activated.
- 2. At that point, a signal is sent to the pneumatic cylinder of the vertical exit device corresponding to priority according to Step No. 1.
- 3. With this signal, the pneumatic exit device is retracted allowing the doors to be opened freely.
- 4. A built-in time delay temporary delays the signal to the operator to ensure exit device is retracted.
- 5. Upon the completion of the opening cycle of the power cylinder, a pneumatic trip rod switch is actuated which allows air to be exhausted and the springs to close the door.
- 6. At the end of the cycle of the power cylinder, the pneumatic exit device is retracted to the closed position.
- 7. At any point in closing cycle, system can be reactivated to re-open door.
- 8. In the event of an emergency, the pneumatic exit devices can be used under manual conditions allowing safe exit.


Note: A detailed schematic is available upon request.

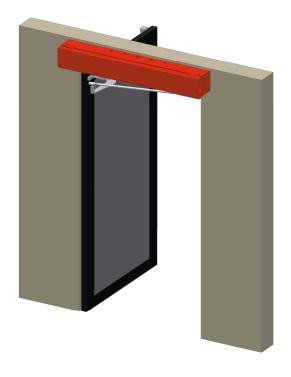


## Carey Automatic Door, LLC 1 - PNEUMATIC OPERATOR FOR SINGLE SWINGING DOOR

#### "IN" for Doors Swinging under Operator

#### "OUT" for Doors Swinging away from Operator





Packages 1, 2 & 3

**Packages 4, 5 & 6** 

#### **FACTORS TO CONSIDER BEFORE ORDERING:**

HAND: Specify Right Hand for clockwise swinging doors, Left Hand for counterclockwise swinging

doors

**REVEAL**: Distance from back of operator case to inside surface of door in closed position. Varies with

door thickness and hanging. See detail sheet MDS-255 on

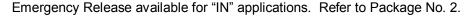
Page CP-19 for additional information.

**SIDE CLEARANCE**: Distance <u>required</u> between jamb and side wall for door bracket.

**OPENING**: Determines size of operator required.

**SAFETY SWITCH**: Safety Switch 4080987 required when safety device is used.

All operators shipped as single acting. Closing Valve Kit (307381, ALL AIR 940100) is available as extra for double acting. Recommended where windy conditions exist.



OPERATOR HEADER

OPERATOR HEADER

OPERATOR HEADER

OPERATOR HEADER

DOOR

When operator is to be concealed either above the ceiling or below the floor, consult Pages CP-6 & CP-6A for details.

#### CONSIDER WHETHER YOU NEED ANY OR ALL OF THE FOLLOWING:

Closing Valve Kit 307381, 940100 for Double Acting Operation; Safety Switch 408987; Controls; and Door Pivots or Hinges.

# Carey Automatic Door, LLC 1 - PNEUMATIC OPERATOR FOR SINGLE SWINGING DOOR

## FOR SINGLE "IN" SWINGING DOOR For ALL AIR, See Page CP-3B

PKG NO.	PART NO.*	DESCRIPTION	SIZE OF OPENING	MAX. REVEAL SEE MDS-255	SIDE CLEARANCE
1	307695	14" 01 IN	30" to 48"	4"	8 1/8"
2	307696	14" 01 IN w/Emergency Release	30" to 48"	4"	8 1/8"
3	307697	24" 01 IN	49" to 72"	9 1/2"	15 1/4"

PACKAGE NO. 1	PACKAGE NO. 2	PACKAGE NO. 3	ITEM DESCRIPTION
1 - 103155 (6)	1 - 103155 (6)		OPERATOR-OS-14" R.H. (L.H)
		1 - 103159 (60)	OPERATOR-OS-24" R.H. (L.H)
1 - 403257	1- 403257	1 - 403257	SLIDE BAR - Universal
1- 502494			DOOR BRACKET - SDB-114 "IN"
	1- 311806		DOOR BRACKET O17V-14" Emer Rel.
		1 - 304034	DOOR BRACKET - MHO-24 "IN"
1- 409318	1- 409318	1 - 409318	DOOR ROD
1- 515430	1- 515430	1 - 515430	PLUG IN RELAY

### FOR SINGLE "OUT" SWINGING DOOR For ALL AIR, See Page CP-3B

PKG NO.	PART NO.*	DESCRIPTION	SIZE OF OPENING	MAX. REVEAL SEE MDS-255	SIDE CLEARANCE
4	307698	14" 01 OUT	30" to 48"	4"	8 1/8"
5	307699	14" 01 OUT Wide Throw	30" to 48"	4"	8 1/8"
6	307700	24" 01 OUT	49" to 72"	8 1/2"	11 1/8"

PACKAGE NO. 4	PACKAGE NO. 5	PACKAGE NO. 6	ITEM DESCRIPTION
1 - 103155 (6)	1 - 103155 (6)		OPERATOR-OS-14" R.H. (L.H)
<del></del>		1 - 103159 (60)	OPERATOR-OS-24" R.H. (L.H)
1 - 403257	1- 403257	1 - 403257	SLIDE BAR - Universal
1- 502495			DOOR BRACKET - SDB-114 "OUT
	1- 502891		DOOR BRKT-14" "OUT" Wide Throw
		1 - 304040	DOOR BRACKET - MHO-24 "OUT"
1- 409318	1- 409318	1 - 409318	DOOR ROD
1- 515430	1- 515430	1 - 515430	PLUG IN RELAY

\*NOTE: For LH Packages, change 2nd digit of part number to = 8.

PAGE: CP-3A

# Carey Automatic Door, LLC 1 - PNEUMATIC OPERATOR FOR SINGLE SWINGING DOOR

#### ALL AIR FOR SINGLE "IN" SWINGING DOOR

PKG	PART	DESCRIPTION	SIZE OF	MAX. REVEAL	SIDE
NO.	NO.*		OPENING	SEE MDS-255	CLEARANCE
1AA	347695	14" 01 IN All Air	30" to 48"	4"	8 1/8"
2AA	347696	14" 01 IN w/Emer. Release All Air	30" to 48"	4"	8 1/8"
3AA	347697	24" 01 IN All Air	49" to 72"	9 1/2"	15 1/4"

PACKAGE NO. 1AA	PACKAGE NO. 2AA	PACKAGE NO. 3AA	ITEM DESCRIPTION
1 - 103305 (6)	1 - 103305 (6)		OSX-14" R.H. (LH) All Air Operator
		1 - 103307 (8)	OSX-24" R.H. (LH) All Air Operator
1 - 920100	1 - 920100	1 - 920100	ALL AIR VALVE PACKAGE
1 - 403257	1- 403257	1 - 403257	SLIDE BAR - Universal
1- 502494			DOOR BRACKET - SDB-114 "IN
		1 - 304038	DOOR BRACKET - MHO-24 "IN"
	1 - 311806		EMERGENCY REL. BRACKET
1- 409318	1- 409318	1 - 409318	DOOR ROD
2 - 402839 OR	2 - 402839 OR	2 - 402839 OR	PULL CORD MA-10 OR
2 - 409693	2 - 409693	2 - 409693	PALM BUTTON

#### ALL AIR FOR SINGLE "OUT" SWINGING DOOR

PKG	PART	DESCRIPTION	SIZE OF	MAX. REVEAL	SIDE
NO.	NO.*		OPENING	SEE MDS-255	CLEARANCE
4AA		14" 01 OUT All Air	30" to 48"	4"	8 1/8"
5AA		14" 01 OUT w/Emer. Release All Air	30" to 48"	4"	8 1/8"
6AA		24" 01 OUT All Air	49" to 72"	8 1/2"	11 1/8"

PACKAGE NO. 4AA PACKAGE NO. 5AA PACKAGE NO. 6AA ITEM	M DESCRIPTION
1 - 103307 (8) OSX 1 - 920100 1 - 920100 1 - 920100 ALL 1 - 403257 1 - 403257 1 - 403257 SLIE 1 - 502495 DOC 1 - 502891 DOC 1 - 409318 1 - 409318 DOC	X-14" R.H. (LH) All Air Operator X-24" R.H. (LH) All Air Operator L AIR VALVE PACKAGE DE BAR - Universal OR BRACKET - SDB-114 "OUT" OR BRKT-14" OUT Wide Throw OR BRACKET-MHO-24 "OUT" OR ROD LL CORD MA-10 OR

\*NOTE: For LH Packages, change 2nd digit of part number to = 5.

See Page C-3 for additional ALL AIR and Explosion Proof information.

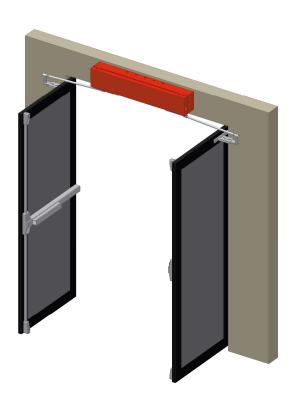
PAGE: CP-3B

## Carey Automatic Door, LLC 1 - PNEUMATIC OPERATOR FOR PAIR OF SWINGING DOORS

One "IN" & One "OUT" (Stack Pressure Control)



**Both Swinging "IN" OR "OUT"** 



Packages 7, 8, 9

**Packages 17, 18, 19** 

HEADER

DOOR

OPERATOR

#### **FACTORS TO CONSIDER BEFORE ORDERING:**

**HAND**: Packages 7, 8, 9 only - when viewed from operator side if Right Hand door swings OUT and Left

Hand door swings IN, order Right Hand operator. If door swings are reversed, order Left Hand

operator.

**REVEAL**: Distance from back of operator case to inside surface of door in closed position.

Varies with door thickness and hanging. See detail sheet MDS-255

on Page CP-19 for additional information.

**SIDE CLEARANCE**: Distance <u>required</u> between jamb and side wall for door bracket.

**OPENING**: Determines size of operator required.

**SAFETY SWITCH**: Safety Switch 408987 required when safety device is used.

All operators shipped as single acting. Closing Valve Kit (307381, ALL AIR 940100) is available as extra for double acting. Recommended where windy conditions exist.



When operator is to be concealed either above the ceiling or below the floor, consult Pages CP-6 & CP-6A for details.

#### CONSIDER WHETHER YOU NEED ANY OR ALL OF THE FOLLOWING:

Closing Valve Kit 307381, 940100 for Double Acting Operation; Safety Switch 408987; Controls; and Door Pivots or Hinges.

# Carey Automatic Door, LLC 1 - PNEUMATIC OPERATOR FOR PAIR OF SWINGING DOORS

### FOR PAIR OF SWINGING DOORS: ONE "IN" & ONE "OUT" For ALL AIR, See Page CP-4B

PKG NO.	PART NO.	DESCRIPTION	SIZE OF OPENING	MAX. REVEAL SEE MDS-255	SIDE CL IN	EARANCE OUT
7	307701	14" 02	48" to 72"	4"	8 1/8"	8 1/8"
8	307702	14" 02 IN with Emer. Release	48" to 72"	4"	8 1/8"	8 1/8"
9	307703	24" 02	73" to 120"	8 1/2"	15 1/4"	11 1/8"

NOTE: For LH Package, change 2nd digit of part number to = 8.

PACKAGE NO. 7	PACKAGE NO. 8	PACKAGE NO. 9	ITEM DESCRIPTION
1 - 103155 (6)	1 - 103155 (6)		OPERATOR - OS 14" R.H. (LH)
		1 - 103159 (60)	OPERATOR - OS 24" R.H. (LH)
1 - 403257	1 - 403257	1 - 403257	SLIDE BAR - Universal
1- 502494			DOOR BRACKET - SDB-114 "IN"
1 - 502891	1 - 502891		DOOR BRKT 14" "OUT" Wide Throw
	1 - 311806		DOOR BRKT 017V-14" Emer. Rel.
		1 - 304038	DOOR BRACKET - MHO-24 "IN"
		1 - 304040	DOOR BRACKET - MHO-24 "OUT"
2 - 409318	2 - 409318	1 - 409318	DOOR ROD
		1 - 409319	DOOR ROD
1 - 306706	1 - 306706	1 - 306706	BALL STUD - LONG 290-48
1 - 306708	1 - 306708		BALL STUD - SHORT 290-50
1 - 515430	1 - 515430	1 - 515430	PLUG IN RELAY

### FOR PAIR OF SWINGING DOORS: "IN" OR "OUT" For ALL AIR, See Page CP-4B

PKG NO.	PART NO.	DESCRIPTION	SIZE OF OPENING	MAX. REVEAL SEE MDS-255	SIDE CLEARANCE IN OUT
17	307711	14" 011 IN	48" to 72"	4"	8 1/8" 8 1/8"
18	307712	14" 011 IN w/Emergency Release	48" to 72"	4"	8 1/8" 8 1/8"
19	307713	14" 011 OUT	48" to 72"	4"	15 1/4" 11 1/8"

PACKAGE NO. 17	PACKAGE NO. 18	PACKAGE NO. 19	ITEM DESCRIPTION
1 - 103303	1 - 103303	1 - 103303	OPERATOR - 011S - 14"
2 - 502494			DOOR BRACKET SDB-114 "IN"
	2 - 311806		DOOR BRKT 017V'14" Emer. Rel.
		2 - 502495	DOOR BRACKET SDB-114 "OUT"
2 - 409318	2 - 409318	2 - 409318	DOOR ROD
1 - 307690	1 - 307690	1 - 307690	BALL STUD PACKAGE
1 - 515430	1 - 515430	1 - 515430	PLUG-IN RELAY

# Carey Automatic Door, LLC 1 - PNEUMATIC OPERATOR FOR PAIR OF SWINGING DOORS

#### ALL AIR FOR PAIR OF SWINGING DOORS: ONE "IN" AND ONE "OUT"

PKG NO.	PART NO.	DESCRIPTION	SIZE OF OPENING	MAX. REVEAL SEE MDS-255	SIDE CLEARANCE IN OUT
7AA 8AA	347701 347702	14" 02 All Air (1 In - 1 Out) 14" 02 All Air (1 In w/Emer 1 Out)	48" to 72" 48" to 72"	4" 4"	8 1/8" 8 1/8" 8 1/8" 8 1/8"
9AA	347703	24" 02 All Air (1 In - 1 Out)	73" to 120"	8 1/2"	15 1/4" 11 1/8"

NOTE: For LH Package, change 2nd digit of part number to = 5.

PACKAGE NO. 7AA	PACKAGE NO. 8AA	PACKAGE NO. 9AA	ITEM DESCRIPTION
1 - 103305 (6)	1 - 103305 (6)		OSX-14" R.H. (LH) All Air Operator
	<del></del>	1 - 103307 (8)	OSX-24" R.H. (LH) All Air Operator
1 - 920100	1 - 920100	1 - 920100	ALL AIR VALVE PACKAGE
1 - 403257	1 - 403257	1 - 403257	SLIDE BAR - Universal
1- 502494			DOOR BRACKET - SDB-114 "IN
1- 502891	1- 502891		DOOR BRKT 14" "OUT" Wide Throw
	1 - 311806*		DOOR BRKT 017V 14" Emer. Rel.*
		1 - 304038	DOOR BRACKET MHO-24 "IN"
		1 - 304040	DOOR BRACKET MHO-24 "OUT"
2 - 409318	2 - 409318	1 - 409318	DOOR ROD
		1 - 409319	DOOR ROD
1 - 306706	1 - 306706	1 - 306706	BALL STUD LONG
1 - 306708	1 - 306708		BALL STUD SHORT
2 - 402839	2 - 402839	2 - 402839	PULL CORD MA-10 OR
2 - 409693	2 - 409693	2 - 409693	PALM BUTTON

#### ALL AIR FOR PAIR OF SWINGING DOORS: "IN" OR "OUT"

PKG NO.	PART NO.	DESCRIPTION	SIZE OF OPENING	MAX. REVEAL SEE MDS-255	SIDE CLEARANCE IN OUT
17AA 18AA	347711 347712	14" 011 IN 14" 011 IN w/Emergency Release	48" to 72" 48" to 72"	4" 4"	8 1/8" 8 1/8" 8 1/8" 8 1/8"
19AA	347713	14" 011 OUT	48" to 72"	4"	15 1/4" 11 1/8"

PACKAGE NO. 17AA	PACKAGE NO. 18AA	PACKAGE NO. 19AA	ITEM DESCRIPTION
1 - 103303	1 - 103303	1 - 103303	OSX-14" R.H. (L.H.) All Air Operator
1 - 920100	1 - 920100	1 - 920100	ALL AIR VALVÈ PÁCKAGE
2 - 502494			DOOR BRACKET SDB-114 "IN"
	2 - 311806*		DOOR BRKT 017V'14" Emer. Rel.*
		2 - 502495	DOOR BRACKET SDB-114 "OUT"
2 - 409318	2 - 409318	2 - 409318	DOOR ROD
1 - 307690	1 - 307690	1 - 307690	BALL STUD PACKAGE
2 - 402839	2 - 402839	2 - 402839	PULL CORD MA-10 OR
2 - 409693	2 - 409693	2 - 409693	PALM BUTTON

<sup>\*</sup>Emergency Release (311806) cannot be used for Explosion Proof applications as electrical input is required.

See Page C-3 for additional ALL AIR and Explosion Proof information.

## Carey Automatic Door, LLC 2 - PNEUMATIC OPERATORS FOR PAIR OF SWINGING DOORS

#### For Pair of "IN" Swinging Doors



Packages 10, 11 & 12

#### For Pair of "OUT" Swinging Doors



Packages 13, 14, 15 & 16

**OPERATOR** 

REVEAL DISTANCE

PAGE: CP-5

HEADER

DOOR

#### **FACTORS TO CONSIDER BEFORE ORDERING:**

**REVEAL:** Distance from back of operator case to inside surface of door in closed position.

Varies with door thickness and hanging.

See detail sheet MDS-255 on Page CP-19 for additional information.

**SIDE CLEARANCE**: Distance <u>required</u> between jamb and side wall for door bracket.

**OPENING**: Determines size of operator required.

**SAFETY SWITCH**: Safety Switch 408987 required when safety device is used.

All operators shipped as single acting. Closing Valve Kit (307479, ALL AIR 940100) is available as extra for double acting. Packages 10, 11 & 12 only. Recommended where windy conditions exist.

Emergency Release available for "IN" applications. Refer to Package 11.

When operator is to be concealed either above the ceiling or below the floor, consult Pages CP-6 & CP-6A for details.

#### CONSIDER WHETHER YOU NEED ANY OR ALL OF THE FOLLOWING:

Closing Valve Kit 307479, 940100 for Double Acting Operation; Safety Switch 408987; Controls; and Door Pivots or Hinges.

# Carey Automatic Door, LLC 2 - PNEUMATIC OPERATORS FOR PAIR OF SWINGING DOORS

### FOR PAIR OF "IN" SWINGING DOORS For ALL AIR, See Page CP-5B

PKG NO.	PART NO.	DESCRIPTION	SIZE OF OPENING	MAX. REVEAL SEE MDS-255	SIDE CLEARANCE
10	307704	14" 04 IN	54" to 96"	4"	8 1/8"
11	307705	14" 04 IN w/Emergency Release	54" to 96"	4"	8 1/8"
12	307706	24" 04 IN	85" to 144"	8 1/2"	15 1/4"

PACKAGE NO. 10	PACKAGE NO. 11	PACKAGE NO. 12	ITEM DESCRIPTION
1 - 103156	1 - 103156		OPERATOR OS 14" LH
1 - 103164	1 - 103164		OPERATOR OSS 14" RH SLAVE
		1 - 103160	OPERATOR OS 24" LH
		1 - 103168	OPERATOR OSS 24" RH SLAVE
2 - 403257	2 - 403257	2 - 403257	SLIDE BAR - Universal
2 - 502494			DOOR BRACKET - SDB-114 "IN
	2 - 311806		DOOR BRKT 017V 14" Emer. Release
		2 - 304038	DOOR BRACKET MHO-24 "IN"
2 - 409318	2 - 409318	2 - 409318	DOOR ROD
1 - 307549	1 - 307549	1 - 307550	SYNCHRONIZING FLOW CONTROL
1 - 515430	1 - 515430	1 - 515430	PLUG-IN RELAY

## FOR PAIR OF "OUT" SWINGING DOORS For ALL AIR, See Page CP-5B

PKG NO.	PART NO.	DESCRIPTION	SIZE OF OPENING	MAX. REVEAL SEE MDS-255	SIDE CLEARANCE
13	307707	14" 04 OUT S.A.	54" to 96"	4"	8 1/8"
14	307708	14" 04 OUT D.A.	54" to 96"	4"	8 1/8"
15	307709	24" 04 OUT S.A.	97" to 144"	8 1/2"	11 1/8"
16	307710	24" 04 OUT D.A.	97" TO 144"	8 1/2"	11 1/8"

PKG NO. 13	PKG NO. 14	PKG NO. 15	PKG NO. 16	ITEM DESCRIPTION
1 - 307983				Operator 14" Special Single Acting Master
1 - 307984				Operator 14" Special Single Acting Slave
	1 - 307987			Operator 14" Special Double Acting Master
	1 - 307988			Operator 14" Special Double Acting Slave
		1 - 307985		Operator 24" Special Single Acting Master
		1 - 307986		Operator 24" Special Single Acting Slave
			1 - 307989	Operator 24" Special Double Acting Master
			1 - 307990	Operator 24" Special Double Acting Slave
2 - 403257	2 - 403257	2 - 403257	2 - 403257	SLIDE BAR - Universal
1 - 307549	1 - 307549	1 - 307550	1 - 307550	SYNCHRONIZING FLOW CONTROL
2 - 409318	2 - 409318	2 - 409318	2 - 409318	DOOR ROD
2 - 502891	2 - 502891			DOOR BRACKET 14" "OUT" Wide Throw*
		2 - 304040	2 - 304040	DOOR BRACKET 24" "OUT"
1 - 515430	1 - 515430	1 - 515430	1 - 515430	PLUG-IN RELAY

<sup>\*</sup>Note: If other than swing clear hinges are used, specify 502495 "OUT" Brackets on order.

# Carey Automatic Door, LLC 2 - PNEUMATIC OPERATORS FOR PAIR OF SWINGING DOORS

#### ALL AIR FOR PAIR OF "IN" SWINGING DOORS

PKG NO.	PART NO.	DESCRIPTION	SIZE OF OPENING	MAX. REVEAL SEE MDS-255	SIDE CLEARANCE
10AA	347704	14" 04 IN ALL AIR	54" to 96"	4"	8 1/8"
11AA	347705	14" 04 IN w/Emer. Release ALL AIR	54" to 96"	4"	8 1/8"
12AA	347706	24" 04 IN ALL AIR	85" to 144"	8 1/2"	15 1/4"

PACKAGE NO. 10AA	PACKAGE NO. 11AA	PACKAGE NO. 12AA	ITEM DESCRIPTION
1 - 103305	1 - 103305		OSX - 14" R.H. ALL AIR OPERATOR
1 - 103306	1 - 103306		OSX - 14" L.H. ALL AIR OPERATOR
		1 - 103307	OSX - 24" R.H. ALL AIR OPERATOR
		1 - 103308	OSX - 24" L.H. ALL AIR OPERATOR
1 - 920100	1 - 920100	1 - 920100	ALL AIR VALVE PACKAGE
2 - 403257	2 - 403257	2 - 403257	SLIDE BAR - UNIVERSAL
2 - 502494			DOOR BRACKET - SDB-114 "IN"
	2 - 311806		DOOR BRKT 017V 14" Emer. Release*
		2 - 304038	DOOR BRACKET MHO-24 "IN"
2 - 409318	2 - 409318	2 - 409318	DOOR ROD
1 - 970105	1 - 970105	1 - 970105	SYNCHRONIZING FLOW CONTROL
2 - 402839	2 - 402839	2 - 402839	PULL CORD MA-10 OR
2 - 409693	2 - 409693	2 - 409693	PALM BUTTON

<sup>\*</sup>Emergency Release (311806) cannot be used for Explosion Proof applications as electrical input is required.

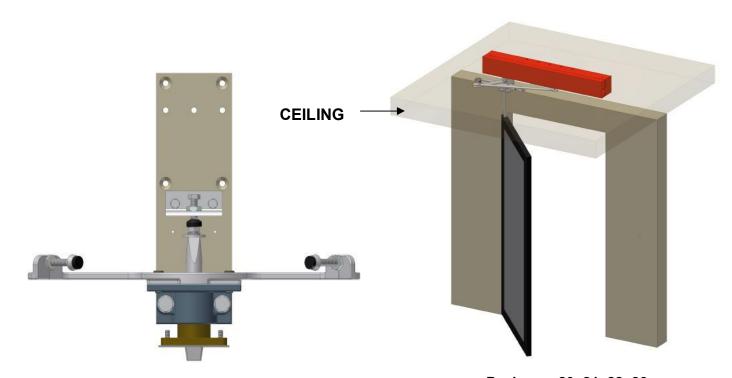
#### ALL AIR FOR PAIR OF "OUT" SWINGING DOORS

PKG	PART	DESCRIPTION	SIZE OF	MAX. REVEAL	SIDE
NO.	NO.		OPENING	SEE MDS-255	CLEARANCE
13AA	347707	14" 04 OUT ALL AIR	54" to 96"	4"	8 1/8"
15AA	347709	24" 04 OUT ALL AIR	97" to 144"	8 1/2"	11 1/8"

PKG NO. 13AA	PKG NO. 15AA	ITEM DESCRIPTION
1 - 103305 1 - 103306   1 - 920100 2 - 403257 2 - 502495  2 - 409318	1 - 103307 1 - 103308 1 - 920100 2 - 403257  2 - 304039 2 - 409318	OSX - 14" R.H. ALL AIR OPERATOR OSX - 14" L.H. ALL AIR OPERATOR OSX - 24" R.H. ALL AIR OPERATOR OSX - 24" L.H. ALL AIR OPERATOR ALL AIR VALVE PACKAGE SLIDE BAR - UNIVERSAL DOOR BRACKET - SDB - 114 "OUT" DOOR BRACKET MHO - 24" "OUT"
1 - 970105 2 - 402839 2 - 409693	1 - 970105 2 - 402839 2 - 409693	SYNCHRONIZING FLOW CONTROL PULL CORD MA-10 OR PALM BUTTON

See Page C-3 for additional ALL AIR and Explosion Proof information.

#### **MAGIC STAR**



Packages 20, 21, 22, 23

SHAFT LENGTH	CLEARANCE DOOR TOP TO OPERATOR TOP
6-5/32"	15"
7-3/8"	16-1/4"
10-3/8"	19-1/4"
16-3/8	25-1/4"
22-3/8"	31-1/4"
38-3/8"	37-1/4"
34-3/8"	43-1/4"
39-3/8"	48-1/4"

#### **FACTORS TO CONSIDER BEFORE ORDERING:**

HAND: Specify Right Hand for clockwise swinging doors,

Left Hand for counterclockwise swinging doors.

Determines size of operator required. OPENING:

**SAFETY SWITCH:** Safety Switch 408987 required when safety device is used.

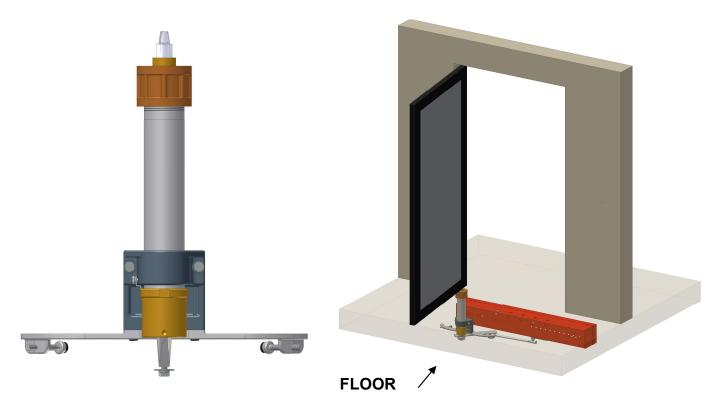
All operators shipped as single acting. Closing Valve Kit (307381, ALL AIR 940100) is available as extra for double acting. Recommended where windy conditions exist.

Emergency Release available for "IN" applications. Refer to Packages 21, 23, 25 & 27.

#### CONSIDER WHETHER YOU NEED ANY OR ALL OF THE FOLLOWING:

Closing Valve Kit 307381, 940100 for Double Acting Operation; Safety Switch 408987; Controls; and Door Pivots or Hinges.

#### **MAGIC MOLE**



Packages 24, 25, 26, 27

SHAFT LENGTH	FLOOR THICKNESS
20-9/16" 26-9/16" 32-9/16" 38-9/16" 44-9/16"	Up to 7-1/2" Inclusive Over 7-1/2" to 13-1/2" Inclusive Over 13-1/2" to 19-1/2" Inclusive Over 19-1/2" to 25-1/2" Inclusive Over 25-1/2" to 31-1/2" Inclusive

#### **FACTORS TO CONSIDER BEFORE ORDERING:**

**HAND**: Specify Right Hand for clockwise swinging doors,

Left Hand for counterclockwise swinging doors.

**OPENING**: Determines size of operator required.

**SAFETY SWITCH**: Safety Switch 408987 required when safety device is used.

All operators shipped as single acting. Closing Valve Kit (307381, ALL AIR 940100) is available as extra for double acting. Recommended where windy conditions exist.

Emergency Release available for "IN" applications. Refer to Packages 21, 23, 25 & 27.

#### CONSIDER WHETHER YOU NEED ANY OR ALL OF THE FOLLOWING:

Closing Valve Kit 307381, 940100 for Double Acting Operation; Safety Switch 408987; Controls; and Door Pivots or Hinges.

#### **OPERATOR CONCEALED OVERHEAD**

For ALL AIR Pkgs. 20 & 21, See Page CP-6C Star Pivot Length, See Page CP-6

PKG NO.	PART NO.	DESCRIPTION	SIZE OF OPENING
20	307714	14" 01 STAR	30" to 48"
21 22*	307715 307716	14" 01 STAR w/Emergency Release 14" 011 STAR Pair of Doors	30" to 48" 48" to 72"
23*	307717	14" 011 STAR Pair of Doors w/Emergency Release	48" to 72"

Note: For Pkg. 20 & 21 only - LH Package change 2nd digit to = 8 \*Packages 22 & 23 Handle a Pair of Doors

PKG NO. 20	PKG NO. 21	PKG NO. 22	PKG NO. 23	ITEM DESCRIPTION
1 - 103155 (6)	1 - 103155 (6)			OPERATOR OS 14" RH (LH)
		1 - 103303	1 - 103303	OPERATOR O11S 14"
1 - 402121		2 - 402121		LEVER
	1 - 406234		2 406234	LEVER - Emergency Release 017S - 14"
1 - 402371	1 - 402371	2 - 402371	2 - 402371	DOOR ARM - STAR
1 - 409318	1 - 409318	2 - 409318	2 - 409318	DOOR ROD
1 - 403257	1 - 403257			SLIDE BAR - Universal
		1 - 307690	1 - 307690	BALL STUD PACKAGE
1 - 405113	1 - 405113	1 - 405113	2 - 405113	PIVOT - BOTTOM
	1 - 402923		2 - 402923	EMERGENCY CUTOFF SWITCH
1 - SPECIFY	1 - SPECIFY	1 - SPECIFY	1 - SPECIFY	PIVOT - 102126 specify length below
1 - 515430	1 - 515430	1 - 515430	1 - 515430	PLUG-IN RELAY

#### **OPERATOR CONCEALED UNDER FLOOR**

For ALL AIR Pkgs. 24 & 25, See Page CP-6C Mole Pivot Length, See Page CP-6A

PKG NO.	PART NO.	DESCRIPTION	SIZE OF OPENING
24	307718	14" 01 MOLE	30" to 48"
25	307719	14" 01 MOLE w/Emergency Release	30" to 48"
26*	307720	14" 011 MOLE Pair of Doors	48" to 72"
27*	307721	14" 011 MOLE Pair of Doors w/Emergency Release	48" to 72"

Note: For Pkg. 24 & 25 only - LH Package change 2nd digit to = 8 \*Packages 26 & 27 Handle a Pair of Doors

PKG NO. 24	PKG NO. 25	PKG NO. 26	PKG NO. 27	ITEM DESCRIPTION
1 - 103155 (6)	1 - 103155 (6)			OPERATOR OS 14" RH (LH)
		1 - 103303	1 - 103303	OPERATOR O11S 14"
1 - 402121		2 - 402121		LEVER - 014 ML
	1 - 406234		2 - 406234	LEVER - Emergency Release 017M - 14"
1 - 502651	1 - 502651	2 - 502651	2 - 502651	DOOR ARM
1 - 310079	1 - 310079	2 - 310079	2 - 310079	PIVOT - TOP
1 - 409318	1 - 409318	2 - 409318	2 - 409318	DOOR ROD
1 - 403257	1 - 403257			SLIDE BAR - Universal
		1 - 307690	2 - 307690	BALL STUD PACKAGE
	1 - 402923		2 - 402923	EMERGENCY CUTOFF SWITCH
1 - SPECIFY	1 - SPECIFY	2 - SPECIFY	2 - SPECIFY	PIVOT - 103030 specify length below
1 - 515430	1 - 515430	1 - 515430	1 - 515430	PLUG-IN RELAY

### ALL AIR OPERATOR CONCEALED OVERHEAD STAR Pivot Length, See Page CP-6

PKG NO.	PART NO.*	DESCRIPTION	SIZE OF OPENING
20AA	347714	14" 01 STAR All Air	30" to 48"
21AA	347715	14" 01 STAR w/Emergency Release All Air	30" to 48"

PACKAGE NO. 20AA	PACKAGE NO. 21AA	ITEM DESCRIPTION
1 - 103305 (6) 1 - 920100 1 - 402121  1 - 402371 1 - 409318 1 - 403257 1 - 405113  1 - 102126 2 - 402839	1 - 103305 (6) 1 - 920100  1 - 406234* 1 - 402371 1 - 409318 1 - 403257 1 - 405113 1 - 402923* 1 - 102126 2 - 402839	OSX - 14" RH (LH) ALL AIR OPERATOR ALL AIR VALVE PACKAGE LEVER - 014SL LEVER - Emergency Release 017S-14** DOOR ARM - STAR DOOR ROD SLIDE BAR - Universal FERGUSON BOTTOM PIVOT EMERGENCY CUTOFF SWITCH** STAR PIVOT - Specify proper length from table PULL CORD MA-10 OR
2 - 402639 2 - 409693	2 - 402639 2 - 409693	PALM BUTTON

### ALL AIR OPERATOR CONCEALED UNDER FLOOR MOLE Pivot Length, See Page CP-6A

PKG NO.	PART NO.*	DESCRIPTION	SIZE OF OPENING
24AA	347718	14" 01 MOLE All Air	30" to 48"
25AA	347719	14" 01 MOLE w/Emergency Release All Air	30" to 48"

PACKAGE NO. 24AA	PACKAGE NO. 25AA	ITEM DESCRIPTION
1 - 103305 (6) 1 - 920100 1 - 402121  1 - 502651 1 - 310079 1 - 409318 1 - 403257  1 - 103030 2 - 402839 2 - 409693	1 - 103305 (6) 1 - 920100  1 - 406234* 1 - 502651 1 - 310079 1 - 409318 1 - 403257 1 - 402923* 1 - 103030 2 - 402839 2 - 409693	OSX - 14" RH (LH) ALL AIR OPERATOR ALL AIR VALVE PACKAGE LEVER - 014ML LEVER - Emergency Release 017M-14** DOOR ARM TOP PIVOT DOOR ROD SLIDE BAR - Universal EMERGENCY CUTOFF SWITCH** MOLE PIVOT - Specify proper length from table PULL CORD MA-10 OR PALM BUTTON

<sup>\*</sup>NOTE: For LH Packages, change 2nd digit of part number to = 5.

PAGE: CP-6C

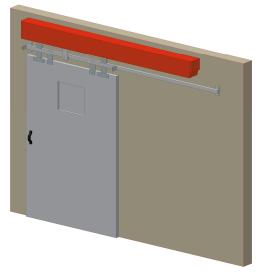
See Page C-3 for additional ALL AIR and Explosion Proof information.

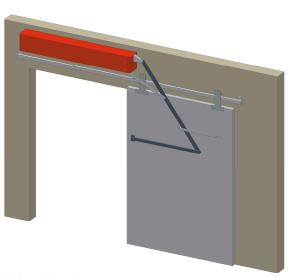
<sup>\*\*</sup>Emergency Release Lever (406234) and Emergency Cutoff Switch (402923) cannot be used for Explosion Proof applications as electrical input is required.

#### **Carey Automatic Door, LLC** PNEUMATIC OPERATOR FOR SINGLE SLIDING DOOR

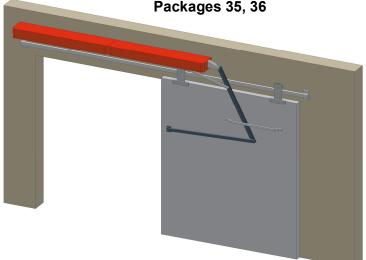
**For Commercial Applications Cable Drive System** Packages 30, 31, 32







For Heavy Industrial Applications Packages 35, 36



#### **FACTORS TO CONSIDER BEFORE ORDERING:**

HAND: Specify Right Hand if door opens toward the left when facing operator.

Specify Left Hand if door opens toward the right when facing operator.

OPENING: Determines size of operator required.

Safety Switch 408987 required when safety device is used. SAFETY SWITCH:

All operators shipped as single acting. Closing Valve Kit (307381, ALL AIR 940100) is available as extra for double acting.

FIRE DOOR APPLICATIONS: Refer to Page CP-10.

#### CONSIDER WHETHER YOU NEED ANY OR ALL OF THE FOLLOWING:

Closing Valve Kit 307381, 940100 for Double Acting Operation; Safety Switch 408987; Controls; Track and Hangers refer to Pages CPD-16 & CPD-17.

# Carey Automatic Door, LLC PNEUMATIC OPERATOR FOR SINGLE SLIDING DOOR

### FOR COMMERCIAL OR CONCEALED APPLICATIONS Not Available in ALL AIR

PKG NO.	PART NO.*	DESCRIPTION	SIZE OF OPENING
30 31		18" 020 Spring Closing* 24" 020 Spring Closing*	27" to 34" 35" to 47"
32		36" 020 Power Closing*	48" to 71"

PKG NO. 30	PKG NO. 31	PKG NO. 32	ITEM DESCRIPTION
1 - 103159 (60)  1 - 307481 1 - 307854 1 - 515430	1 - 103159 (60)  1 - 307481 1 - 307856 1 - 515430	1 - 103161 (2) 1 - 307481 1 - 307857 1 - 515430	OPERATOR OS 24" RH (LH) OPERATOR OD 36" RH (LH) ACCESSORY PACKAGE - 020 COMMON ACCESSORY PACKAGE - 020 SIZED PLUG-IN RELAY

<sup>\*</sup>AVAILABLE FOR BI-PARTING DOORS.

### FOR INDUSTRIAL APPLICATIONS For ALL AIR, See Page CP-7B

PKG	NO.	PART NO.*	DESCRIPTION	SIZE OF OPENING
33		307727	14" - 07	Up to 60"
34		307728	24" - 07	61" to 96"

PKG NO. 33	PKG NO. 34	ITEM DESCRIPTION
1 - 103155 (6)  1 - 307664 1 - 402497 1 - 409318 1 - 515430	1 - 103159 (60) 1 - 307665 1 - 402498 1 - 409319 1 - 515430	OPERATOR OS 14" RH (LH) OPERATOR OS 24" RH (LH) ACCESSORY PACKAGE - 07 OPERATING LEVER DOOR ROD PLUG-IN RELAY

### FOR HEAVY INDUSTRIAL APPLICATIONS For ALL AIR, See Page CP-7B

PKG NO.	PART NO.*	DESCRIPTION	SIZE OF OPENING
35	307729	14" - 07D	60" to 100"
36	307730	24" - 07D	101" to 144"

PKG NO. 35	PKG NO. 36	ITEM DESCRIPTION
1 - 103155 (6) 1 - 103164 (5)   1 - 307639 1 - 402498	 1 - 103159 (60) 1 - 103168 (9) 1 - 307640 1 - 306584	OPERATOR OS 14" RH (LH) OPERATOR OSS 14" RH (LH) SLAVE OPERATOR OS 24" RH (LH) OPERATOR OSS 24" RH (LH) SLAVE ACCESSORY PACKAGE - 07D OPERATING LEVER
1 - 409318 1 - 409319 1 - 515430	 2 - 409319 1 - 515430	DOOR ROD DOOR ROD PLUG-IN RELAY

\*Note: For LH Packages, change 2nd digit of part number to = 8

# Carey Automatic Door, LLC PNEUMATIC OPERATOR FOR SINGLE SLIDING DOOR

#### **ALL AIR INDUSTRIAL & HEAVY DUTY APPLICATIONS**

PKG NO.	PART NO.*	DESCRIPTION	SIZE OF OPENING
33AA	347727	14" 07 - ALL AIR	Up to 60"
34AA	347728	24" 07 - ALL AIR	61" to 96"
35AA	347729	14" 07D - ALL AIR	60" to 100"
36AA	347730	24" 07D - ALL AIR	101" to 144"

PKG NO. 33AA	PKG NO. 34AA	PKG NO. 35AA	PKG NO. 36 AA	ITEM DESCRIPTION
1 - 103305 (6)  1 - 920100 1 - 307664  1 - 402497 1 - 409318  2 - 402839	1 - 103307 (8) 1 - 920100 1 - 307665  1 - 402498  1 - 409319 2 - 402839	2 - 103305 (6)  1 - 920100  1 - 307639 1 - 402498 1 - 409318 1 - 409319 2 - 402839	2 - 103307 (8) 1 - 920100  1 - 307640 1 - 306584  2 - 409319 2 - 402839	OSX - 14" R.H. (LH) All Air Operator OSX - 24" RH (L.H) All Air Operator ALL AIR VALVE PACKAGE ACCESSORY PACKAGE - 07 ACCESSORY PACKAGE - 07D OPERATING LEVER DOOR ROD DOOR ROD PULL CORD - MA-10 OR
2 - 402839 2 - 409693				

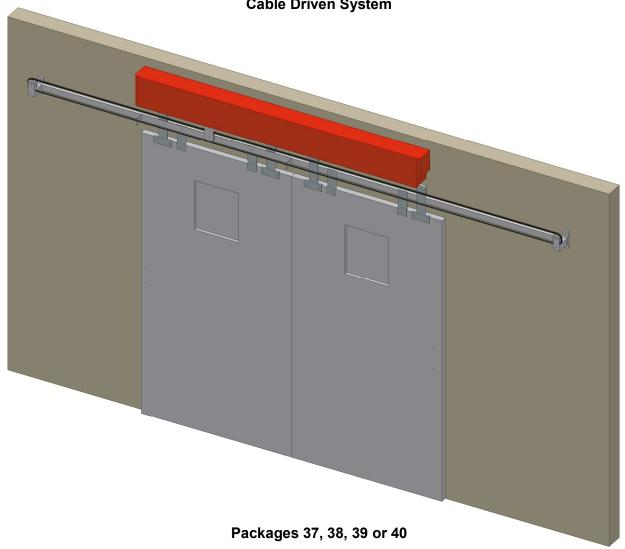
<sup>\*</sup>NOTE: For LH Packages, change 2nd digit of part number to = 5.

See Page C-3 for additional ALL AIR and Explosion Proof information.

PAGE: CP-7B

## Carey Automatic Door, LLC 1 - PNEUMATIC OPERATOR FOR BI-PART SLIDING DOORS

### FOR COMMERCIAL OR CONCEALED APPLICATIONS Cable Driven System



#### **FACTORS TO CONSIDER BEFORE ORDERING:**

**OPENING**: Determines size of operator required.

**SAFETY SWITCH**: Safety Switch 408987 required when safety device is used.

All operators shipped as single acting. Closing Valve Kit (307381) is available as extra for double acting. Recommended where windy conditions exists.

#### CONSIDER WHETHER YOU NEED ANY OR ALL OF THE FOLLOWING:

Closing Valve Kit 307381 for Double Acting Operation; Safety Switch 408987; Controls; Track and Hangers refer to Pages CPD-16 & CPD-17.

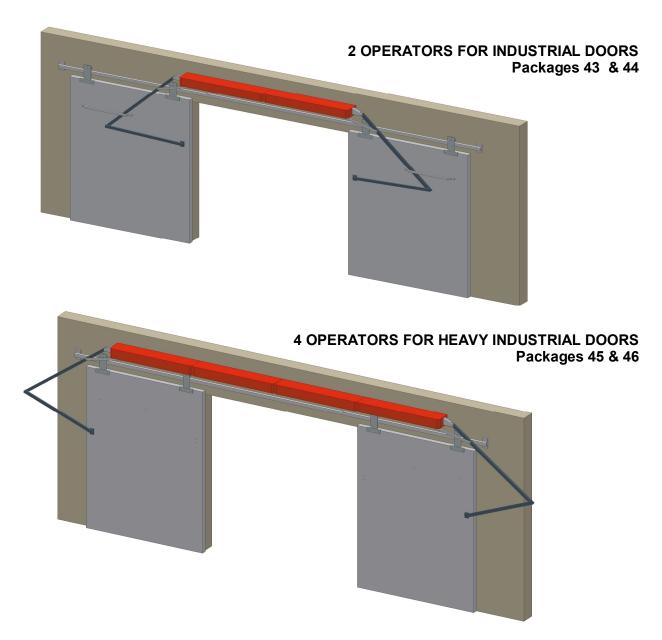
# Carey Automatic Door, LLC 1 - PNEUMATIC OPERATOR FOR BI-PART SLIDING DOORS

## FOR COMMERCIAL OR CONCEALED APPLICATIONS Not Available in ALL AIR

PKG NO.	PART NO.	DESCRIPTION	SIZE OF OPENING
37	307731	14" 021 - Spring Closing	48" to 55"
38	307732	18" 021 - Spring Closing	56" to 71"
39	307733	24" 021 - Spring Closing	72" to 97"
40	307734	36" 021 - Power Closing	98" to 144"

PKG NO. 37	PKG NO. 38	PKG NO. 39	PKG NO. 40	ITEM DESCRIPTION
1 - 103155   1 - 307482 1 - 307855 1 - 515430	1 - 103159  1 - 307482 1 - 307858 1 - 515430	 1 - 103159 - 1 - 307482 1 - 307859 1 - 515430	 1 - 103161 1 - 307482 1 - 307860 1 - 515430	OPERATOR OS 14" RH OPERATOR OS 24" RH OPERATOR OD 36" RH ACC. PACKAGE - 021 COMMON ACC. PACKAGE - 021 SIZED PLUG-IN RELAY

## Carey Automatic Door, LLC PNEUMATIC OPERATOR FOR BI-PART SLIDING DOORS



#### **FACTORS TO CONSIDER BEFORE ORDERING:**

**OPENING**: Determines size of operator required. **SAFETY SWITCH**: Required when safety device is used.

All operators shipped as single acting. 307479 Closing Valve Kit is available as extra for double acting. Packages 43 & 44. Two Closing Valve Kits (307381, ALL AIR 940100) should be specified for Packages 45 & 46.

FIRE DOOR APPLICATIONS: Refer to Page CP-10.

#### CONSIDER WHETHER YOU NEED ANY OR ALL OF THE FOLLOWING:

Closing Valve Kit 307479, 307381 or 940100 for Double Acting Operation; Safety Switch 408987; Controls; Track and Hangers refer to Pages CPD-16 & CPD-17.

# Carey Automatic Door, LLC PNEUMATIC OPERATOR FOR BI-PART SLIDING DOORS

#### 2 OPERATORS FOR BI-PART INDUSTRIAL DOORS For ALL AIR, See Page CP-9B

PKG NO.	PART NO.	DESCRIPTION	SIZE OF OPENING
43	307737	14" - 09	Up to 120"
44	307738	24" - 09	121" to 192"

PACKAGE NO. 43	PACKAGE NO. 44	ITEM DESCRIPTION
1 - 103156 1 - 103164   2 - 307664 1- 307549	1 - 103160 1 - 103168 2 - 307665 1 - 307550	OPERATOR OS 14" LH OPERATOR OSS 14" RH SLAVE OPERATOR OS 24" LH OPERATOR OSS 24" RH SLAVE ACCESSORY PACKAGE - 07 SYNCH. CABLE ASSEMBLY
2 - 409318 1 - 515430	2 - 409318 1 - 515430	DOOR ROD PLUG-IN RELAY

#### 4 OPERATORS FOR BI-PART HEAVY INDUSTRIAL DOORS For ALL AIR, See Page CP-9B

PKG NO.	PART NO.	DESCRIPTION	SIZE OF OPENING
45*	307739	14" - 09D	132" to 192"
46*	307740	24" - 09D	193" to 288"

PACKAGE NO. 45	PACKAGE NO. 46	ITEM DESCRIPTION
2 - 103155 (6) 2 - 103164 (5)   2 - 307639 4 - 409318 2 - 515430	 2 - 103159 (60) 2 - 103168 (9) 2 - 307640 4 - 409318 2 - 515430	OPERATOR OS 14" RH (LH) OPERATOR OSS 14" RH (LH) SLAVE OPERATOR OS 24" RH (LH) OPERATOR OSS 24" RH (LH) SLAVE ACCESSORY PACKAGE - 07D DOOR ROD PLUG-IN RELAY

<sup>\*</sup>NOTE: These units are not mechanically synchronized. A Closing Valve Kit and safety switches are required for each pair of operators where double acting operators are used.

# Carey Automatic Door, LLC PNEUMATIC OPERATOR FOR BI-PART SLIDING DOORS

### ALL AIR (2) & (4) OPERATORS FOR BI-PART (HEAVY) INDUSTRIAL DOOR

PKG NO.	PART NO.	DESCRIPTION	SIZE OF OPENING
43AA	347737	14" 09 - ALL AIR	Up to 120"
44AA	347738	24" 09 - ALL AIR	121" to 192"
45AA	347739	14" 09D - ALL AIR	132" to 192"
46AA	347740	24" 09D - ALL AIR	193" to 288"

PKG NO 43AA	PKG NO 44AA	PKG NO 45AA	PKG NO 46AA	ITEM DESCRIPTION
1 - 103305 1 - 103306  1 - 920100  2 - 307664	 1 - 103307 1 - 103308 1 - 920100  2 - 307665	2 - 103305 2 - 103306  2 - 920100 2 - 307639 	 2 - 103307 2 - 103308 2 - 920100 - 307640	OSX 14" RH ALL AIR OPERATOR OSX 14" LH ALL AIR OPERATOR OSX 24" RH ALL AIR OPERATOR OSX 24" LH ALL AIR OPERATOR ALL AIR VALVE PACKAGE ACCESSORY PACKAGE - 07D ACCESSORY PACKAGE - 07
1 - 970105 2 - 409318 2 - 402839 2 - 409693	1 - 970105 2 - 409319 2 - 402839 2 - 409693	1 - 970105 4 - 409318 2 - 402839 2 - 409693	1 - 970105 4 - 409319 2 - 402839 2 - 409693	SYNCHRONIZING FLOW CONTROL DOOR ROD PULL CORD MA-10 OR PALM BUTTON

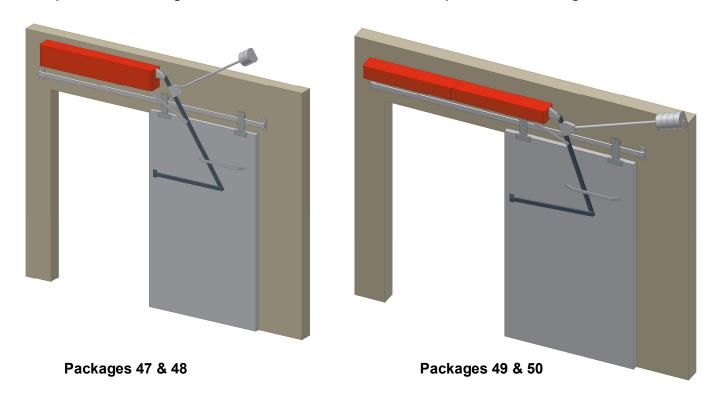
See Page C-3 for additional ALL AIR and Explosion Proof information.

PAGE: CP-9B

## Carey Automatic Door, LLC PNEUMATIC OPERATOR FOR SINGLE SLIDING FIRE DOOR

#### 1 - Operator for Sliding Fire Door

#### 2 - Operators for Sliding Fire Door



#### **FACTORS TO CONSIDER BEFORE ORDERING:**

**HAND**: Specify Right Hand if door opens toward the left when facing operator.

Specify Left Hand if door opens toward the right when facing operator.

**OPENING**: Determines size of operator required.

**SAFETY SWITCH**: Safety Switch 408987 required when safety device is used.

COUNTERWEIGHTS: Additional 707047 weights may be required depending on weight of doors and head room

available.

### COUNTERWEIGHT ARM MAY BE CUT TO A SHORTER LENGTH BY ADDING ANOTHER COUNTERWEIGHT OR WEIGHTS

DOOR WEIGHT	CUT-OFF DIMENSION	PKGS. 47 & 49 CLEARANCE FOR COUNTERWEIGHT ABOVE OPENING	PKGS. 48 & 50 CLEARANCE FOR COUNTERWEIGHT ABOVE OPENING	NUMBER OF COUNTERWEIGHTS REQUIRED
Up to 300 lbs.	14"	31" to 46"	38" to 46"	4 Weights
301 to 600 lbs.	12"	36" to 41"	43" to 48"	6 Weights
601 to 1000 lbs.	10"	40" to 43"	47" to 50"	8 Weights

NOTE: All operators must be single acting as shipped.

#### CONSIDER WHETHER YOU NEED ANY OR ALL OF THE FOLLOWING:

Counterweights 707047 Additional if required (see above chart); Safety Switch 408987; Controls; Track and Hangers refer to Pages CPD-16 & CPD-17.

# Carey Automatic Door, LLC PNEUMATIC OPERATOR FOR SINGLE SLIDING FIRE DOOR

#### 1 - OPERATOR FOR SINGLE SLIDING FIRE DOOR For ALL AIR, See Page CP-10B

PKG NO.	PART NO.*	DESCRIPTION	SIZE OF OPENING
47	307741	14" - 07 FIRE	Up to 60"
48	307742	24" - 07 FIRE	61" to 96"

PACKAGE NO. 47	PACKAGE NO. 48	ITEM DESCRIPTION
1 - 103155 (6)  1 - 307664 1 - 402497 1 - 409318 1 - 306774 1 - 707047 1 - 705967 1 - 515430	1 - 103159 (60) 1 - 307665 1 - 402498 1 - 409319 1 - 306774 1 - 707047 1 - 705967 1 - 515430	OPERATOR OS 14" RH (LH) OPERATOR OSS 24" RH (LH) ACCESSORY PACKAGE - 07 OPERATING LEVER DOOR ROD COUNTERWEIGHT ASSEMBLY WEIGHT ONLY SWITCH THERMAL PLUG-IN RELAY

### 2 - OPERATORS FOR SINGLE HEAVY SLIDING FIRE DOOR For ALL AIR, See Page CP-10B

PKG NO.	PART NO.*	DESCRIPTION	SIZE OF OPENING
49	307743	14" - 07D FIRE	60" to 100"
50	307744	24" - 07D FIRE	101" to 144"

PACKAGE NO. 49	PACKAGE NO. 50	ITEM DESCRIPTION
1 - 103155 (6)		OPERATOR OS 14" RH (LH)
1 - 103164 (5)	<del></del>	OPERATOR OSS 14" RH (LH) SLAVE
	1 - 103159 (60)	OPERATOR OS 24" RH (LH)
	1 - 103168 (69)	OPERATOR OSS 24" RH (LH) SLAVE
1 - 307639	1 - 307640	ACCESSORY PACKAGE - 07D
1 - 402498	1 - 402498	OPERATING LEVER
1 - 409318		DOOR ROD
1 - 409319	2 - 409319	DOOR ROD
1 - 306774	1 - 306774	COUNTERWEIGHT ASSEMBLY
2 - 707047	2 - 707047	WEIGHT ONLY
1 - 705967	1 - 705967	SWITCH THERMAL
1 - 515430	1 - 515430	PLUG-IN RELAY

\*NOTE: For LH Packages, change 2nd digit of part number to = 8.

PAGE: CP-10A

# Carey Automatic Door, LLC PNEUMATIC OPERATOR FOR SINGLE SLIDING FIRE DOOR

#### ALL AIR (1) OPERATOR FOR SINGLE SLIDING FIRE DOOR

PKG NO.	PART NO.*	DESCRIPTION	SIZE OF OPENING
47AA	347741	14" - 07 FIRE	Up to 60"
48AA	347742	24" - 07 FIRE	61" to 96"

PACKAGE NO. 47AA	PACKAGE NO. 48AA	ITEM DESCRIPTION
1 - 103305 (6)	 1 - 103307 (8)	OPERATOR OSX 14" RH (LH) OPERATOR OSX 24" RH (LH)
1 - 920100	1 - 92010Ò ´	ALL AIR VALVE PACKAGE
1 - 307664 1 - 402497	1 - 307665 1 - 402498	ACCESSORY PACKAGE - 07 OPERATING LEVER
1 - 409318	1 - 409319	DOOR ROD
1 - 306774 1 - 707047	1 - 306774 1 - 707047	COUNTERWEIGHT ASSEMBLY WEIGHT ONLY
1 - 306265 1 - 402839	1 - 306265 1 - 402839	FUSIBLE NOZZLE ASSEMBLY PULL CORD MA-10 OR
1 - 409693	1 - 409693	PALM BUTTON

#### ALL AIR (2) OPERATORS FOR SINGLE HEAVY SLIDING FIRE DOOR

PKG NO.	PART NO.*	DESCRIPTION	SIZE OF OPENING
49AA	347743	14" - 07D FIRE	60" to 100"
50AA	347744	24" - 07D FIRE	101" to 144"

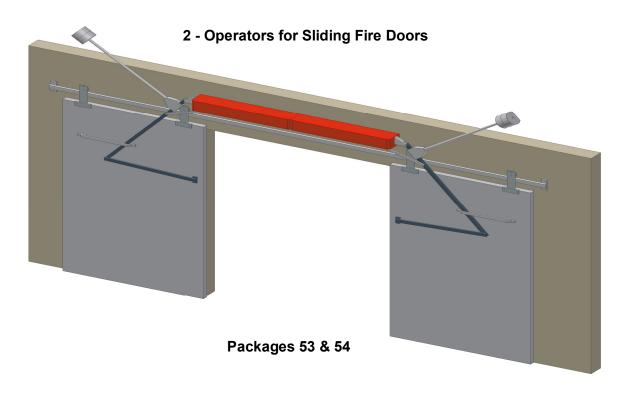
PACKAGE NO. 49AA	PACKAGE NO. 50AA	ITEM DESCRIPTION
1 - 103305 (6)		OPERATOR OSX 14" RH (LH)
1 - 103305 (6)	<del></del>	OPERATOR OSX 14" RH (LH) SLAVE
	1 - 103307 (8)	OPERATOR OSX 24" RH (LH)
	1 - 103307 (8)	OPERATOR OSX 24" RH (LH) SLAVE
1 - 920100	1 - 92010Ò ´	ALL AIR VALVE PACKAGÈ
1 - 307639	1 - 307640	ACCESSORY PACKAGE - 07D
1 - 402498	1 - 306584	OPERATING LEVER
1 - 409318	<del></del>	DOOR ROD
1 - 409319	2 - 409319	DOOR ROD
1 - 306774	1 - 306774	COUNTERWEIGHT ASSEMBLY
2 - 707047	2 - 707047	WEIGHT ONLY
1 - 306265	1 - 306265	FUSIBLE NOZZLE ASSEMBLY
1 - 402839	1 - 402839	PULL CORD MA-10 OR
1 - 409693	1 - 409693	PALM BUTTON

<sup>\*</sup>For LH Packages, change 2nd digit of part number to = 8.

See Page C-3 for additional ALL AIR and Explosion Proof information.

PAGE: CP-10B

## Carey Automatic Door, LLC PNEUMATIC OPERATOR FOR BI-PART SLIDING FIRE DOORS



#### **FACTORS TO CONSIDER BEFORE ORDERING:**

**HAND**: Specify Right Hand if door opens toward the left when facing operator.

Specify Left Hand if door opens toward the right when facing operator.

**OPENING**: Determines size of operator required.

**SAFETY SWITCH**: Safety Switch 408987 required when safety device is used.

COUNTERWEIGHTS: Additional 707047 weights may be required depending on weight of doors and head room

available.

### COUNTERWEIGHT ARM MAY BE CUT TO A SHORTER LENGTH BY ADDING ANOTHER COUNTERWEIGHT OR WEIGHTS

DOOR WEIGHT	CUT-OFF DIMENSION	PKG. 53 CLEARANCE FOR COUNTERWEIGHT ABOVE OPENING	PKG. 54 CLEARANCE FOR COUNTERWEIGHT ABOVE OPENING	NUMBER OF COUNTERWEIGHTS REQUIRED
Up to 300 lbs.	14"	31" to 39"	38" to 46"	4 Weights
301 to 600 lbs.	12"	36" to 41"	43" to 48"	6 Weights
601 to 1000 lbs.	10"	40" to 43"	47" to 50"	8 Weights

NOTE: All operators must be single acting as shipped.

#### FOR COMPLETE AUTOMATION, YOUR ORDER MUST CONSIST OF THE FOLLOWING:

Package No. 53 or 54, See Page CP-11A; Relay - included 515430; Controls.

#### CONSIDER WHETHER YOU NEED ANY OR ALL OF THE FOLLOWING:

Counterweights 707047 Additional if required (see above chart); Safety Switch 408987; Controls; Track and Hangers refer to Pages CPD-16 & CPD-17.

# Carey Automatic Door, LLC PNEUMATIC OPERATOR FOR BI-PART SLIDING FIRE DOORS

#### 2 - OPERATORS FOR SLIDING FIRE DOOR For ALL AIR, See Below

PKG NO.	PART NO.	DESCRIPTION	SIZE OF OPENING
53	307747	14" - 09 FIRE	Up to 120"
54	307748	24" - 09 FIRE	121" to 192"

PACKAGE NO. 53	PACKAGE NO. 54	ITEM DESCRIPTION
1 - 103156		OPERATOR OS 14" LH
1 - 103164		OPERATOR OSS 14" RH SLAVE
	1 - 103160	OPERATOR OS 24" LH
	1 - 103168	OPERATOR OSS 24" RH SLAVE
2 - 307664	2 - 307665	ACC. PACKAGE - 07
1 - 307549	1 - 307550	SYNCHRONIZING CABLE ASSEMBLY
2 - 409318	2 - 409319	DOOR ROD
2 - 306774	2 - 306774	COUNTERWEIGHT ASSEMBLY
2 - 707047	2 - 707047	WEIGHT ONLY
1 - 705967	1 - 705967	SWITCH THERMAL
1 - 515430	1 - 515430	PLUG-IN RELAY

#### ALL AIR (2) OPERATORS FOR SLIDING FIRE DOOR

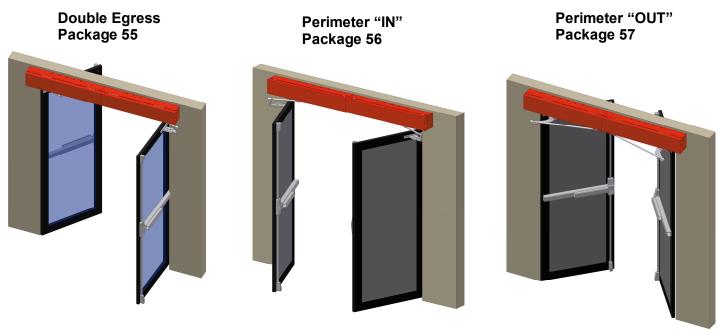
PKG NO.	PART NO.	DESCRIPTION	SIZE OF OPENING
53AA	347747	14" - 09 FIRE	Up to 120"
54AA	347748	24" - 09 FIRE	121" to 192"

PACKAGE NO. 53AA	PACKAGE NO. 54AA	ITEM DESCRIPTION
1 - 103306		OPERATOR OSX 14" LH
1 - 103305		OPERATOR OSX 14" RH SLAVE
	1 - 103308	OPERATOR OSX 24" LH
	1 - 103307	OPERATOR OSX 24" RH SLAVE
1 - 920100	1 - 920100	ALL AIR VALVE PACKAGE
2 - 307664	2 - 307665	ACCESSORY PACKAGE - 07
1 - 970105	1 - 970105	SYNCHRONIZING FLOW CONTROL
2 - 409318	2 - 409319	DOOR ROD
2 - 306774	2 - 306774	COUNTERWEIGHT ASSEMBLY
2 - 707047	2 - 707047	WEIGHT ONLY
1 - 306265	1 - 306265	FUSIBLE NOZZLE ASSEMBLY
1 - 402839	1 - 402839	PULL CORD MA-10 OR
1 - 409693	1 - 409693	PALM BUTTON

See Page C-3 for additional ALL AIR and Explosion Proof information.

### Carey Automatic Door, LLC 1 - PNEUMATIC OPERATOR FOR SWINGING FIRE DOORS

The Automatic Swinging Fire Door Package has been previously tested to meet the Provisions of the National Fire Protection Association Standards 80 and 101. The Package fills a need required by Life Safety Codes in hospitals, nursing homes, industrial plants, institutions, office buildings and schools.



#### **FACTORS TO CONSIDER BEFORE ORDERING:**

DOUBLE EGRESS: Two doors swinging in opposite direction. "A" labeled with Astragal; "B" labeled without

Astragal.

**PERIMETER:** Doors swinging in same direction (either IN or OUT). "B" labeled Doors Only.

FOR INFORMATION ON INSTALLATION DETAILS AND WIRING, REFER TO: DETAIL SHEET P-97 (MDS-445)

#### FOR A COMPLETE PACKAGE, THE FOLLOWING EQUIPMENT MUST BE ORDERED:

FIRE DOOR PACKAGES Nos. 55, 56 OR 57	Page CP-12A
FIRE EXIT HARDWARE	By Others
CONTROLS	By Others
SMOKE AND HEAT DETECTOR	By Others
CONTROL BOX	By Others
DOORS (Sizes as indicated)	
U.L. LISTED DOOR S	IZES:
OPENING HEIGHT: 6' - 8" TO 8' - 0" In 2" Increments	OPENING WIDTH: 6' - 0" TO 8" - 0" In 4" Increments

PAGE: CP-12

### Carey Automatic Door, LLC 1 - PNEUMATIC OPERATOR FOR SWINGING FIRE DOORS

#### **SWINGING FIRE DOORS**

PKG NO.	PART NO.	DESCRIPTION	SIZE OF OPENING	MAX. REVEAL SEE MDS-255	SIDE CLEARANCE
55	310267	14" DOUBLE EGRESS (Specify Oper. Hand)	72" - 96"	4"	8 1/8"
56	310268	14" PERIMETER "IN"	72" - 96"		8 1/8"
57	310269	14" PERIMETER "OUT"	72" - 96"	4"	8 1/8"

PKG NO. 55	PKG NO. 56	PKG NO. 57	ITEM DESCRIPTION
2 - 103155 OR	1 - 103155	1 - 103155	OPERATOR OS 14" RH Pneumatic Operator
2 - 103156	1 - 103156	1 - 103156	OPERATOR OS 14" LH Pneumatic Operator
2 - 403257	2 - 403257	2 - 403257	SLIDE BAR UNIVERSAL
1 - 502494	2 - 502494		DOOR BRACKET SDB - 114 IN
1 - 502495		2 - 502495	DOOR BRACKET SDB - 114 OUT
1 - 409318	2 - 409318	2 - 409318	DOOR ROD
2 - 515430	2 - 515430	2 - 515430	PLUG IN RELAY

Carey Automatic Door, LLC, its employees and associates are not architects, electrical engineers, sensor experts or building code experts. Automatic doors if not installed or maintained properly can cause serious bodily injury. Always consult the proper experts before purchasing a fire door application.

PAGE: CP-12A



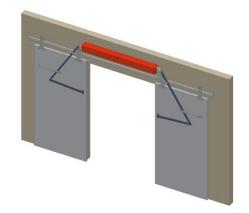
### **CAREY AUTOMATIC DOOR, LLC**

### MAGIC-DOOR Pneumatic Door Operator Replacement Parts Catalog

(Formerly known as STANLEY MAGIC-DOOR Pneumatic Operator)







**Relays** 



**Checking Cylinders** 



**Power Cylinders** 



Valve & Manifold Assemblies

The **Most Reliable, Durable & Cost Effective** Automatic Door Operator in the Industry for 70 years!

Virtually Maintenance Free for 20 - 30 years!



Wheels/Door Hanger Sheaves



Double Hanger Assemblies



**Retractable Top Pivots** 

Please call (203) 267-4278 for availability & pricing.

### Carey Automatic Door, LLC INDEX: MAGIC-DOOR REPLACEMENT PARTS

CPD-1	Index
CPD-2	OSX ALL AIR (Explosion Proof) Operators and Valves
CPD-3	OSX ALL AIR (Explosion Proof) Valves
CPD-4	OSX ALL AIR (Explosion Proof) Operator Parts
CPD-5	OSX ALL AIR (Explosion Proof) Palm Buttons and Pull Cords
CPD-6	Operators & Case Covers
CPD-7	Carriage & Slide Assembly
CPD-8	Slide Bar
CPD-9	Ball Studs & Trip Rod Switch
CPD-10	Rod & Safety Switch Assembly
CPD-11	Checking Cylinder Assembly
CPD-12	Power Cylinder Assembly
CPD-13	Plug-In Relays
CPD-14	Valve Assembly (DC Valves for OS Operator)
CPD-15	Valve Assembly (AC Valves & Auto-Slide Valves)
CPD-16	Monorail Tracks
CPD-17	Monorail Hangers & Wheels
CPD-18	Rollers & Wheels
CPD-19	Pivots
CPD-20	Door Brackets
CPD-21	MAGIC MOLE Pivots (Concealed Under the Floor)
CPD-22	MAGIC STAR Pivots (Concealed Above the Ceiling)
CPD-23	Cables
CPD-24	Door Rods
CPD-25	Emergency Release (Brackets & Door Arms)
CPD-26	Accessories
CPD-27	Counterweights
CPD-28	Accessory, Angle & Cable Packages
CPD-29	Auto-Slide Replacement Parts
CPD-30	Accessory Packages
CPD-31	Exploded View of 0-11-14" Pneumatic Operator & Parts
CPD-32	Decals

**REV. 10/09** 

## Carey Automatic Door, LLC OSX ALL AIR (EXPLOSION PROOF) OPERATORS & VALVES

103305 103306 103307 103308 OSX - 14" R.H. ALL AIR Operator OSX - 24" R.H. ALL AIR Operator OSX - 24" L.H. ALL AIR Operator	
Notes: Moving components manufactured from non-sparking materials.	
Valve Package - OPEN Includes: 409852 Normally Closed Valve, Opening Cylinder 304207 Valve, Flow Control 303354 Valve, Needle 304528 Regulator (Qty. 2) 705961 Gauge, Pressure (Qty. 2) 705431 Strainer, Air (See Page CP-13C)	
Valve Package - CLOSED Includes: 409853 Normally Open Valve, Closing Cylinder 303354 Valve, Needle 304528 Regulator (Qty. 1) 705961 Gauge, Pressure (Qty. 1) 304631 Plug, Pipe 1/16 NPTE 706063 Fitting, Elbow 90° (See Page CP-13C)	
409852 Normally CLOSED Valve, Opening Cylinder	
409853 Normally OPEN Valve, Closing Cylinder	

## Carey Automatic Door, LLC OSX ALL AIR (EXPLOSION PROOF) VALVES

	PART NO.	DESCRIPTION
	409831	Valve, 3 way Normally Open Push Button Operated
	409692	Time Delay, OSX ALL AIR
TO PALL CORD VALVE  5-19 TIBERS  FROM CORPORATE  FROM CORPORAT	511670	Control Box Assembly (See Page CP-13C)
	304207	Valve, Flow Control
	303354	Valve, Needle
DEV 40/00	, , , , , , , , , , , , , , , , , , ,	roydoor com

## Carey Automatic Door, LLC OSX ALL AIR (EXPLOSION PROOF) OPERATOR PARTS

PART NO.	DESCRIPTION
304528	Regulator, Pressure
705961	Gauge, Pressure
705431	Strainer, Air
306265	Fusible Nozzle

## Carey Automatic Door, LLC OSX ALL AIR (EXPLOSION PROOF) PALM BUTTONS & PULL CORDS

	PART NO.	DESCRIPTION
	409693	OSX ALL AIR Palm Button (2.25" in diameter)
	800105	OSX ALL AIR Palm Button (2.50" in diameter)
	800201	OSX ALL AIR Palm Button (3" in diameter)
	800100	OSX ALL AIR Wall or Foot Push Button (6" in diameter)
	402839	Pull Cord Assembly for ALL AIR Operator (MA-10) (Includes MA-10 Valve, Pull Knob, Rope & Bracket)
	605657	Pull Knob & Rope Only for 402839
REV. 10/09	www.care	vdoor.com PAGE: CPD-5

### Carey Automatic Door, LLC OPERATORS & CASE COVERS

	PART NO.	DESCRIPTION
	103155	Operator - OS-14" RH, Master
	103156	Operator - OS-14" LH, Master
	103157	Operator - OS-18" RH, Master
Standard Equipment:	103158	Operator - OS-18" LH, Master
300 Series Stainless Steel	103159	Operator - OS-24" RH, Master
on 14" Operator Cases	103160	Operator - OS-24" LH, Master
Cold Rolled Steel Painted Grey	103161	Operator - OS-36" RH, Master
Other colors available	103162	Operator - OS-36" LH, Master
	506991	Cover for 14" Operator
	506992	Cover for 18" Operator
	506993	Cover for 24" Operator
	506994	Cover for 36" Operator
Standard Equipment:		
300 Series Stainless Steel on 14" Operator Covers		
Cold Rolled Steel Painted Grey		
Other colors available		
	706544	Hinge, RH
	706545	Hinge, LH
	İ	I

### Carey Automatic Door, LLC CARRIAGE & SLIDE ASSEMBLY

	PART NO.	DESCRIPTION
	506954 506955 506956 506957	Carriage Assembly 14" R.H. Carriage Assembly 18" R.H. Carriage Assembly 24" R.H. Carriage Assembly 36" R.H.
	506958 506959 506960 506961	Carriage Assembly 14" L.H. Carriage Assembly 18" L.H. Carriage Assembly 24" L.H. Carriage Assembly 36" L.H.
	502431	Universal Slide Assembly
	406219	Rear End Slide Assembly with Bushing
	406220	Front End Slide Assembly with Bushing
	306698	Power Spring Stud

### Carey Automatic Door, LLC CARRIAGE & SLIDE ASSEMBLY

	PART NO.	DESCRIPTION
	306704	Slide Assembly Oilite Bushing (Pkg. of 4)
	705225 705226 705227 705231	Tie Rod 14" Stroke Operator Tie Rod 18" Stroke Operator Tie Rod 24" Stroke Operator Tie Rod 36" Stroke Operator
9	310891	Lubricating Wiper Kit (Pkg. of 2)
	504540	End Bracket, LH
	504541	End Bracket, RH
DEV 40/00		DAGE: ODD 74

### Carey Automatic Door, LLC CARRIAGE & SLIDE ASSEMBLY

	PART NO.	DESCRIPTION
	705278	End Bracket Bumper Assembly (Pkg. of 2)
	307477	Slide Latch Assembly
	705867 705866 705865	Power Spring 24" Stroke Operator Power Spring 18" Stroke Operator Power Spring 14" Stroke Operator
120 VOLTS 140 WATTS 409401	308360	Heater - Fits All Size Operators
120 VOLTS 140 WATTS 409401	308361	Universal Heater Kit (O-24 Pneumatic 4000 & 8000)
DEV 10/09	140404 COFO	videor com PACE: CDD 7P

### Carey Automatic Door, LLC SLIDE BAR

PART NO.	DESCRIPTION
403257	Slide Bar - Universal
606910	Slide Bar - for 07
404664	Slide Bar - for 07D - 14"
404671	Slide Bar - for 07D - 24"

### Carey Automatic Door, LLC BALL STUDS & TRIP ROD SWITCH

	PART NO.	DESCRIPTION
RRR	306706	Ball Studs - Long
	306707	Ball Studs - Medium
	306708	Ball Studs - Short
	307690	Ball Stud - for O-11S
	409058	Transformer  Notes: Primary voltage 115V Secondary voltage 24V Frequency 50-60 cycles
	706162 706163	Trip Rod Switch Assembly, RH Trip Rod Switch Assembly, LH

### Carey Automatic Door, LLC ROD & SAFETY SWITCH ASSEMBLY

	PART NO.	DESCRIPTION
	706362	Rod Assembly - Trip RH
	706363	Rod Assembly - Trip LH
	303208	Trip Rod Spring
<b>\$</b>		
	202000	Trip Dod
	303209	Trip Rod
	408987	Safety Switch Assembly
0X-2RL2 0318 WORD 0	304221	Safety Switch, Micro Switch Roller Type
DEM 40/00		

### Carey Automatic Door, LLC CHECKING CYLINDER ASSEMBLY

	PART NO.	DESCRIPTION
	406142	Checking Cylinder
	306713	Checking Cylinder Tube & Head Assembly
	306697	Checking Cylinder Rubber Assembly (Pkg. of 4) Includes: 705357 Ferrule 302872 Pin
	306720	Checking Cylinder Cap
	310254	Checking Cylinder Repair Kit Includes: 708140 Cup Packing Spring 708297 Cup Packing
DEV 40/00		door com

### Carey Automatic Door, LLC CHECKING CYLINDER ASSEMBLY

	PART NO.	DESCRIPTION
	605538	Checking Cylinder Spring
Grands.	701172	Checking Cylinder Special Screw & Valve Spring (Pkg. of 4)
	705277	Checking Cylinder Extension - Long
	303621	Checking Cylinder Cap Bushing
	799200	Checking Cylinder Support

### Carey Automatic Door, LLC CHECKING CYLINDER ASSEMBLY

 PART NO.	DESCRIPTION
302936	Checking Cylinder Felt Washer (Pkg. of 10)
605534	Checking Cylinder Shaft
705194	Checking Cylinder Delrin Washer

### Carey Automatic Door, LLC POWER CYLINDER ASSEMBLY

PART NO.	DESCRIPTION
407244 407245 407246 407247	Power Cylinder Double-Acting 14" Stroke Power Cylinder Double-Acting 18" Stroke Power Cylinder Double-Acting 24" Stroke Power Cylinder Double-Acting 36" Stroke
303218	Power Cylinder Pin - Piston Rod
311582	Power Cylinder Cap Double-Acting with Plug
709343	Gasket for Cap - Double-Acting Power Cylinder
304851	Bushing for Cap - Double-Acting Power Cylinder

### Carey Automatic Door, LLC POWER CYLINDER ASSEMBLY

PART NO.	DESCRIPTION
310255	Repair Kit - Double-Acting Power Cylinder Includes: 304419 Neoprene Cup Packing Washer
705959	Dust Seal, Power Cylinder Cap
303210	Pin, Power Cylinder
506950 506951 506952 506953	Valve Control Assembly, 14" Valve Control Assembly, 18" Valve Control Assembly, 24" Valve Control Assembly, 36"
407440 407441 407442 407443	Tubing Channel, 14" Tubing Channel, 18" Tubing Channel, 24" Tubing Channel, 36"

### Carey Automatic Door, LLC PLUG-IN RELAYS

PART NO.	DESCRIPTION
515430 515430 515430	Relay for OS Operator Relay for OS Operator Time Delay Relay for OS Operator Carpet Control (Replaces 408096, 408097 & 408706)
515431	Relay for Hydraulic Operator (Replaces 408203)
515432	Relay for Auto-Slide Operator (Replaces 409139 & 705478)
515433	Relay - Ratchet (No time delay function)
402267 402924	Relay for 01-B Operator with Carpets  Relay for 01-DA Operator with Carpets (Picture N/A)

## Carey Automatic Door, LLC VALVE ASSEMBLY (DC VALVES FOR OS OPERATORS)

PART NO.	DESCRIPTION
407474	Valve & Manifold Assembly
505626	Manifold Assembly Includes: 406850 Seat
708833	DC Valve for OS Pneumatic Operator (without Manifold)
708826	Coil for DC Valve 24 Volt
707739	Spring and Plunger

## Carey Automatic Door, LLC VALVE ASSEMBLY (DC VALVES FOR OS OPERATORS)

	PART NO.	DESCRIPTION
	708816	Sleeve for DC Valve 24 Volt
0	707741	"O" Ring (Pkg. of 4)
	705924	Metering Assembly
	306729	Muffler Assembly
	705961	Air Gauge

## Carey Automatic Door, LLC VALVE ASSEMBLY (AC VALVES & AUTO-SLIDE VALVES)

	PART NO.	DESCRIPTION
PICTURE N/A	310034	115 VOLT VALVE (AC) - OBSOLETE 1/07  Conversion Kit for 01B & MHO Operator to OS Operator (110 volt to 24 volt includes Valve Assembly)
706423 Coil - 24v AC	706423 706813 505626	24 VOLT VALVE (AC)  Coil - 24 Volt AC (for 505419) Valve  Screw Muffler Adjusting  Manifold Assembly (includes 406850)
	310754	AUTO-SLIDE VALVES  Valve N.C. Closing D.C. Coil Includes: 708829 Solenoid Valve D.C.
	310755	Valve N.C. <b>Opening</b> D.C. Coil Includes: 708830 Solenoid Valve D.C.

### Carey Automatic Door, LLC MONORAIL TRACKS







#### Notes:

- For bi-parting doors, order separate track packages for each leaf. (2 packages per opening)
- 2. Mounting bolts are included in Track Package.



### PART NO. DESCRIPTION

Track for Doors w/Motion up to 40"
Track for Doors w/Motion over 40" up to 46"
Track for Doors w/Motion over 46" up to 52"
Track for Doors w/Motion over 52" up to 58"
Track for Doors w/Motion over 58" up to 64"
Track for Doors w/Motion over 64" up to 70"
Track for Doors w/Motion over 70" up to 76"
Track for Doors w/Motion over 76" up to 82"
Track for Doors w/Motion over 82" up to 88"
Track for Doors w/Motion over 88" up to 94"
Track for Doors w/Motion over 94" up to 100"
Track for Doors w/Motion over 100" up to 106"
Track for Doors w/Motion over 106" up to 112"
Track for Doors w/Motion over 112" up to 118"
Track for Doors w/Motion over 118" up to 124"
Track for Doors w/Motion over 124" up to 130"
Track for Doors w/Motion over 130" up to 136"
Track for Doors w/Motion over 136" up to 142"
Track for Doors w/Motion over 142" up to 148"

705367 Bolt, Special Track

### Carey Automatic Door, LLC MONORAIL HANGERS & WHEELS

 PART NO.	DESCRIPTION
308201	Single Hanger Assembly for Doors Weighing 300 - 500 lbs.
308134	Double Hanger Assembly for Doors Weighing 600 - 1000 lbs.  Note: Two Hanger Assemblies required for each door.
408044	Replacement Sheave w/Axle  Plated Steel/Polyurethane, 3.250 Running Diameter 17mm Internal Bearing Diameter Supplied with axle, spacer, lock washer & nut.
306065	Hanger Wheel & Stud for Auto-Slide 1000/Magic-Slide  Plated Steel/Polyurethane, 2.500 Running Diameter 17mm Internal Bearing Diameter Supplied with axle, spacer, lock washer & nut.

### Carey Automatic Door, LLC ROLLERS & WHEELS

PART NO.	DESCRIPTION
900100	4000 Steel Roller  Zinc Plated Steel 1.000 (25.4 mm) Running Diameter .354 (9 mm) Internal Bearing Diameter
900200	3000 Delrin Roller  2.328 (59.13 mm) Running Diameter .590 (15 mm) Internal Bearing Diameter
900300	Delrin Roller 2.109 (53.57 mm) Running Diameter .590 (15 mm) Internal Bearing Diameter
900400	1000 Load Wheel  Zinc Plated Steel Eccentric Shaft 1.000 (25.4 mm) Running Diameter Eccentric Shaft Threaded 5/8-11 UNC -2A
900500	Anti-Riser Wheel 2.281 (57.94 mm) Running Diameter .984 (25 mm) Internal Bearing Diameter

### Carey Automatic Door, LLC ROLLERS & WHEELS

	PART NO.	DESCRIPTION
PICTURE N/A	900600	Plated Steel/Polyurethane 2.50 (63.5 mm) Running Diameter Solid Shaft with 7/16-14 NC-2 Thread
	900700	Astro-Slide Roller  1.516 (38.5 mm) Running Diameter .312 (7.92 mm) Internal Diameter
	900800	Anti-Riser  2.218 (28.6 mm) Running Diameter Eccentric Shaft Threaded 5/8 24 UNEF - 2A
	900900	Delrin Roller Wheel w/Brass Bushing  1.069 (27.15 mm) Running Diameter 1.500 (38.10 mm) Outside Diameter .250 (6.350 mm) Internal Bushing Diameter Supplied w/screw, lock washer & nut.

# Carey Automatic Door, LLC

PART NO.	DESCRIPTION
310079	Top Pivot Assembly
710821 710820	Bottom Pivot Stud only  Bottom Pivot <b>Floor</b> Portion Assembly, Recessed
311764	Bottom Pivot <b>Door</b> Portion, Recessed
405113	Ferguson Pivot

### Carey Automatic Door, LLC DOOR BRACKETS

	PART NO.	DESCRIPTION
	502494 502492	Door Bracket - 14" IN  Base Plate S.D.B. Bracket
	304038	Door Bracket - 24" IN
	502495	Door Bracket - 14" OUT
A PORT OF THE PROPERTY OF THE	502492	Base Plate S.D.B. Bracket
	502891	Door Bracket - 14" OUT Swing Clear
	304040	Door Bracket - 24" OUT
	402673	Arm only for 304040

## Carey Automatic Door, LLC MAGIC MOLE PIVOTS - CONCEALED UNDER THE FLOOR

	PART NO.	DESCRIPTION
The state of the s	103035	MAGIC MOLE PIVOT
		See Page CP-6A for Shaft Lengths.
	502651	Door Arm, Magic Mole
	402121	Operating Lever WITHOUT Emergency Release
	406234	Operating Lever WITH Emergency Release

## Carey Automatic Door, LLC MAGIC MOLE PIVOTS - CONCEALED UNDER THE FLOOR

	PART NO.	DESCRIPTION
	302844	Pivot Top Bearing Only, Magic Mole
	302845	Pivot Bottom Bearing Only, Magic Mole
The second secon	705279	Rubber Bumper on Stud for Stop Bracket, Magic Mole (Pkg. of 2)
	304493	Spindle Seal Bearing Only, Magic Mole

## Carey Automatic Door, LLC MAGIC STAR PIVOTS - CONCEALED ABOVE THE CEILING

PART NO.	DESCRIPTION
 102126	MAGIC STAR PIVOT
	See Page CP-6 for Shaft Lengths.
402371	Door Arm, Magic Star
402121	Operating Lever without Emergency Release
406234	Operating Lever with Emergency Release

## Carey Automatic Door, LLC MAGIC STAR PIVOTS - CONCEALED ABOVE THE CEILING

	PART NO.	DESCRIPTION
PICTURE N/A	302890	Needle Bearing for Pivot Shaft, Magic Star
	402102	Pivot Shaft, Magic Star
** THE STREET STREET	705279	Rubber Bumper on Stud for Stop Bracket, Magic Star (Pkg. of 2)

**REV. 10/09** 

# Carey Automatic Door, LLC CABLES

PART NO.	DESCRIPTION
	SYNCHRONIZED CABLES
306910	76-1 2" Sync. Cables for Double Case 14" Operator (Type A)
306911	79-1 2" Sync. Cables for Double Case 14" Operator (Type B)
306702	93" Sync. Cables for Double Case 18" Operator
306703	123" Sync. Cables for 2 Double Cases 24" Operator
306717	78" Sync. Cables for 2 Single Cases 14" Operator
306718	94" Sync. Cables for 2 Single Cases 18" Operator
306719	120" Sync. Cables for 2 Single Cases 24" Operator
409659	0-20 & 0-21 Cable 43 1/8" Long
409660	0-20 & 0-21 Cable 51 1/8" Long
409661	0-20 & 0-21 Cable 64 1/4" Long
409662	0-20 & 0-21 Cable 68 1/4" Long
409663	0-20 & 0-21 Cable 93" Long

### Carey Automatic Door, LLC DOOR RODS

PART NO.	DESCRIPTION
409318 409319	Door Rod for 14", 18" & 24" Operators  Door Rod for 02, 07 & 07D - 14" & 24"
707182	Door Rod BALL Fitting
707566	Door Rod END Fitting

### Carey Automatic Door, LLC EMERGENCY RELEASE - BRACKETS & DOOR ARMS

	PART NO.	DESCRIPTION
	402121	Lever for 14" Concealed Operator O-14 MLSL
	402923	Emergency Cut-Off Switch
	406234	Emergency Release Lever for 14" Concealed Operator O-17M and S-14  For IN doors when required. Use in place of 402121
	311806	Door Bracket - 14" Emergency Release
	311808	Base Plate
	502651	Door Arm with Concealed Under the Floor Operator (Magic Mole)
	402371	Door Arm with Concealed Overhead Operator (Magic Star)

### Carey Automatic Door, LLC ACCESSORIES

	PART NO.	DESCRIPTION
	402233	Operator Coupling
PICTURES N/A	502814 502816	Connecting Rod for 14" Operators  Connecting Rod for 24" Operators
	502845	Lever Bracket - 14"
	502846	Lever Bracket - 24"
	402497	Operating Lever - 14"
PICTURES N/A	402498	Operating Lever - 24" and 07D - 14"
	306584	Operating Lever - 07D - 24"

### Carey Automatic Door, LLC COUNTERWEIGHTS

	PART NO.	DESCRIPTION
• 6	606900	Sliding Door Ball Stud
PICTURE N/A	502847	Lever Guide Assembly
	306774	Counterweight Assembly
	707047	Counterweights only

# Carey Automatic Door, LLC ACCESSORY, ANGLE & CABLE PACKAGES

PART NO.	DESCRIPTION
307481 307482	0-20 Common Acc. Package 0-21 Common Acc. Package
307854 307856 307857	0-20 - 18 Angle & Cable Package 0-20 - 24 Angle & Cable Package 0-20 - 36 Angle & Cable Package
307855 307858 307859 307860	0-21 - 14 Angle & Cable Package 0-21 - 18 Angle & Cable Package 0-21 - 24 Angle & Cable Package 0-21 - 36 Angle & Cable Package
304786	Stroke Reduction Kit

### Carey Automatic Door, LLC AUTO-SLIDE REPLACEMENT PARTS

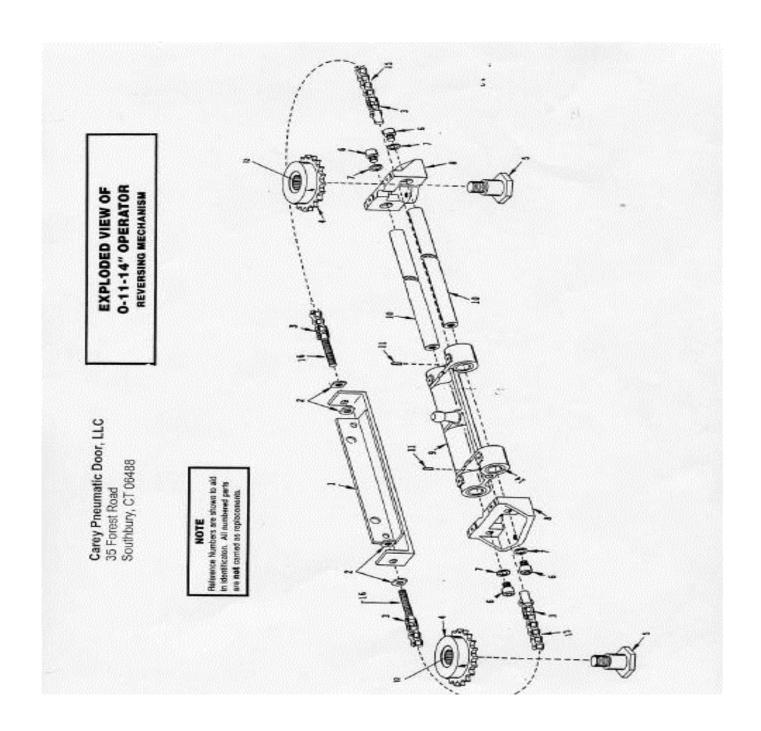
PART NO.	DESCRIPTION
410212	Power Cylinder, Auto-Slide 36" Stroke
410213	Power Cylinder, Auto-Slide 42" Stroke
410214	Power Cylinder, Auto-Slide 48" Stroke
410215	Power Cylinder, Auto-Slide 52" Stroke
410216	Power Cylinder, Auto-Slide 52 1/2" Stroke
406079	Checking Cylinder, Auto-Slide
310257	Power Cylinder Repair Kit, Auto-Slide
0.405-5	
310258	Checking Cylinder Repair Kit, Auto-Slide

### Carey Automatic Door, LLC ACCESSORY PACKAGES

ACCESSORY PACKAGE	PART NO.	DESCRIPTION
307664 0 - 7 - 14"	606910 502814 502845	Slide Bar Assembly Connecting Rod Assembly Lever Bracket Assembly
	502847 606900	Lever Guide Assembly Ball Stud Assembly
307665 07 - 24"	606910 502816 502846	Slide Bar Assembly Connecting Rod Assembly Lever Bracket Assembly
	502847 606900 402498	Lever Guide Assembly Ball Stud Assembly Lever Assembly
307639 0 - 7D - 14"	502814 502845 307638 502847 606900 404664 404671	Connecting Rod Assembly Lever Bracket Assembly Tubing Kit Lever Guide Assembly Ball Stud Assembly Slide Bar Slide Bar
307640 0 - 7D - 24"	502814 502846 307638 502847 606900 404664 404671 402498	Connecting Rod Assembly Lever Bracket Assembly Tubing Kit Lever Guide Assembly Ball Stud Assembly Slide Bar Slide Bar Lever Assembly
307549 Synchronized Cable Package 14"	402233 606914 303982	Operator Coupling Operator Shims Synchronized Cable for (2) 14" Operators
307550 Synchronized Cable Package 24"	402233 606914 304006	Operator Coupling Operator Shims Synchronized Cable for (2) 24" Operators

### Carey Automatic Door, LLC EXPLODED VIEW OF 0-11-14" PNEUMATIC OPERATOR

#### **REVERSING MECHANISM**



#### **NOTE**

Reference Numbers are shown to aid in identification. All numbered parts are **NOT** carried as replacements.

## Carey Automatic Door, LLC 0-11-14" PNEUMATIC OPERATOR PARTS

REF. NO.	PART NO.	DESCRIPTION
3	303767	Connecting Link
4	408912	Sprocket Assembly
5	605776	Stud
11	707008	Roll Pin (min. 5)
12	303769	Needle Bearing
13	707011	Chain
14	306704	Oilite Bearing
15	707013	Chain
16	605777	Chain Stud
		For 011 Operators
	306274 707009 707010 311120 312056	No. 41 Roller Chain 39 1/2" Slide Rod 14" Slide Rod 24" Conversion Kit for 011-18 Slide Assembly Conversion Kit for 011-14 Slide Assembly

PAGE: CPD-31A

# Carey Automatic Door, LLC DECALS

PART NO.	DESCRIPTION
310396	Directional decals (D-2) includes:  (1) In/do not exit decal (1) Out/do not enter decal (2) Caution auto door decal (1) Daily safety check decal (1) Installation Guide