# Novel approach for software defect classification by support vector machine with kernel approch

Preeti Sharma, Mr Mohan Singh

Abstract - The approach is based upon a quality improvement paradigm that addresses the role of experimentation and process improvement in the context of industrial development. The paper outlines a classification scheme for characterizing such experiments. Progress in any discipline depends on our ability to understand the basic units necessary to solve a problem. It involves the building of models1 of the application domain, e.g., domain specific primitives in the form of specifications and application domain algorithms, and models of the problem solving processes, e.g., what techniques are available for using the models to help address the problems. In order to understand the effects of problem solving on the environment, we need to be able to model various product characteristics, such as reliability, portability, efficiency, as well as model various project characteristics Developing a defect free software system is very difficult and most of the time there are some unknown bugs or unforeseen deficiencies even in software projects where the principles of the software development methodologies were applied care-fully. Due to some defective software modules, the maintenance phase of software projects could become really painful for the users and costly for the enterprises. In previous work, original data was taken with 21 features and 21 features are having high dimension features which increases the complexity of processing. Ignored the boundary decision for software default predictor because boundary condition is not detected by previous used classifier. Features of compaction were not considered because of that information is overlapped and prediction error is increased. They are not able to trained the component based classifier which results in more prediction error

# Keywords: SVM, classification, prediction

#### I. INTRODUCTION

A software process is a model that describes an approach to the production and evolution of software. Software process models are frequently called "life-cycle" models, and the terms are interchangeable. A good process model will help minimize the problems associated with each translation. A software process also provides for a common software development framework both within a project and across projects. The process allows for productivity improvements and it provides for a common language, and common skills among organizational members. These benefits foster a high level of traceability and efficient communication throughout the project. In fact, it is very difficult to apply correct project management principles when an appropriate process model is not in place.

### **Software Defect Prediction**

Progress in any discipline depends on our ability to understand the basic units necessary to solve a problem[1]. It involves the building of models1 of the application domain, e.g., domain specific primitives in the form of specifications and application domain algorithms, and models of the problem solving processes, e.g., what techniques are available for using the models to help address the problems. In order to understand the effects of problem solving on the environment, we need to be able to model various product characteristics, such as reliability, portability, efficiency, as well as model various project characteristics such as cost and schedule. However, the most important thing to understand is the relationship between various process characteristics and product characteristics[3],

#### II. RELATED STUDY

States distinct software metrics that are used for defect prediction and defines the set of metrics that are most significant for predicting the defectiveness in the software module. The two more metrics i.e. number of developers and the source code quality are defined other than the promise data set. Experiments outcomes that lines of code and lack of coding quality are the most systematic metrics whereas coupling among objects and lack of cohesion of techniques are less adequate metrics on defect proneness [1]. AhmetOkutan developinga defect free software system is very difficult and most of the time there are some unknown bugs or unforeseen deficiencies even in software projects where the principles of the software development methodologies were applied carefully. Due to some defective software modules, the maintenance phase of software projects could become really painful for the users and costly for the enterprises. That is why, predicting the defective modules or files in a software system prior to project deployment is a very crucial activity, since it leads to a decrease in the total cost of the project and an increase in overall project success rate [2].

# IJRECE VOL. 6 ISSUE 2 APR.-JUNE 2018

Anapproach was proposed towards developing an experimental component of such a paradigm. The approach is based upon a quality improvement paradigm that addresses the role of experimentation and process improvement in the context of industrial development. The paper outlines a classification scheme for characterizing such experiments. Progress in any discipline depends on our ability to understand the basic units necessary to solve a problem. It involves the building of models1 of the application domain, e.g., domain specific primitives in the form of 26 specifications and application domain algorithms, and models of the problem solving processes, e.g., what techniques are available for using the models to help address the problems. In order to understand the effects of problem solving on the environment, we need to be able to model various product characteristics, such as reliability, portability, efficiency, as well as model various project characteristics such as cost and schedule [3].Predicting the fault-proneness of program modules when the fault labels for modules are inaccessible is a practical issue adaptively confront in the software industry. Due to fault data association to prior software version is not possible, supervised learning perspective cannot be enforced, leading to the requirement for new techniques, tools, or methods. In this research, they suggest a clustering and metrics thresholds on the basis of software fault prediction prospect for this limitations issues and analyze it on three datasets, gathered from a Turkish white-goods manufacturer advancing fixed controller software. Experiments admit that unsupervised software fault prediction can be automated and understandable outcomes can be generated with methods on the basis of metrics thresholds and clustering. The outcomes of this research determine the performance of metrics thresholds and display that the standalone uses of metrics thresholds (one-stage) is existing easier than the clustering and metrics thresholds on the basis of (two-stage) prospect because the choice of cluster number is implement heuristically in this clustering based technique [4].

Data mining is a part in the process of Knowledge discovery from data (KDD). The enforcement of data mining algorithms primarily builds upon the efficiency of preprocessing algorithms. Dimensionality minimization plays a crucial role in preprocessing. By research, many techniques have been suggested for dimensionality minimization, cutback the component subset choice and feature-ranking techniques show important attainment in dimensionality minimization by removing inappropriate and repeated components in high-dimensional data. This enhances the prediction accuracy of the classifier, minimize the false prediction ratio and minimize the time and space difficulty for building the prediction model. This paper portrays an empirical study analysis on elements subset evaluators Cfs, Consistency and Filtered, Feature

#### ISSN: 2393-9028 (PRINT) | ISSN: 2348-2281 (ONLINE)

Rankers Chi-squared and Information-gain. The performance of these methods is investigated with the focal point on dimensionality minimization and enhancement of categorization accuracy with the use of broad range of test 27 datasets and categorization algorithms particularly probability-based Naive Bayes, tree-based C4.5(J48) and instance-based IBI [7].

David Gray et al have suggested the reason of important preprocessing of data set for appropriate of defect prediction. Researchers require investigating the data that how it will be used by removal of steady attributes repeated attributes, missing values and inpersistent instances. The experiments that have been used on the basis of NASA metrics data program that outcomes in errors findings and finish that errors are mainly because of repeated data points [8]. Automated software defect prediction is a process where classification and/or regression algorithms are used to predict the presence of non-syntactic implementation errors (henceforth; defects) in software source code. To make these predictions such algorithms attempt to generalize upon software fault data; observations of software product and or process metrics coupled with a level of defectiveness value. This value typically takes the form of a number of faults reported metric, for a given software unit after a given amount of time (post either code development or system deployment) [9].

The prime expectation from dependable software is the minimization of the number of failures that occur when the program runs. Pertaining whether software modules are prone to fault is necessary because doing so assists in recognizing modules that require refactoring or detailed testing. Software fault forecast is a discipline that predicts the fault proneness of future modules by using necessary prediction metrics and historical fault data. This study presents the first application of the Adaptive Neuro Fuzzy Inference System (ANFIS) for the software fault prediction problem. Furthermore non-natural Neural Network (ANN) and maintain Vector Machine (SVM) methods, which were knowledgeable formerly are built to discuss the presentation of ANFIS. Data used in this study are composed from the PROMISE Software Engineering Repository, and McCabe metrics are elected because they comprehensively address the programming effort. ROC-AUC is used as a presentation measure [10].

#### III. PROPOSED WORK

Principle Component Analysis is an approach which is used to emphasize the variation and bring out the strong patterns from the dataset. It makes data easy to explore and visualize. PCA

#### IJRECE VOL. 6 ISSUE 2 APR.-JUNE 2018

#### ISSN: 2393-9028 (PRINT) | ISSN: 2348-2281 (ONLINE)

is mainly used for dimension reduction in large dataset of variables into low dimension small dataset. It changes the correlated variables into uncorrelated variables which are called as principal component. PCA is also similar to multivariate procedure and also called as factor analysis

**Step 1**: Take the promise data set with 21 different features like cyclomatic complexity, design

Complexity, effort, time estimator, line count etc for defect prediction in software module.

**Step 2**: Implement feature extraction on promise data set by using Principle component Analysis

(PCA). Feature Extraction is used to merge the data set. In feature extraction merging process is

based on eigen values, having high eigen value means contain more information.

**Step 3:** Take the different features x1, x2, x3.....xn and find out the status that whether

they are default or not default [+1, -1]. If the value is +1 that means its 'default' and if -1 then it is not default'.

**Step 4**: Implement Hybrid Adaptive Boost with SVM -RBF Kernel for component learning and to remove compaction and boundary error condition.

**Step 5**: Apply Classifier model to find out precision, recall and accuracy of the software

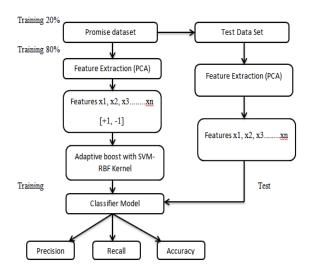


Figure 1.1 Flow chart of proposed methodology

#### **IV. RESULTS**

In this paper work on software defect prediction by machine learning model below tables and figures represent comparison between SVM with different kernel approaches and Adaptive boost with different features. For feature extraction use Principle component analysis, which transform the features according to its Eigen value and Eigen vectors.

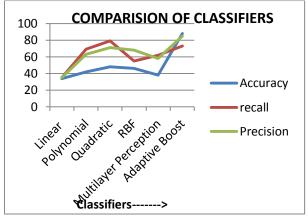


Figure 1.2 Comparison of Classifiers

In this Figure1 represent the different classifiers performance on ten features. In this figure x-axis represent the different classifiers and y-axis represent parameters value which is taken by software itself. This figure describes the adaptive boost with SVM that shows maximum precision, recall and accuracy as compared to the other classifiers.

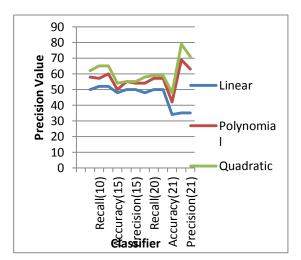


Figure 1.3 Comparison of Precision

In Figure1.3 represent the different classifiers performance and comparison between ten, fifteen, twenty and twenty one features. In this figure x-axis represent the different classifiers and y-axis represent parameters value which is taken by software itself. This figure describes the adaptive boost with SVM that shows maximum precision, recall and accuracy as compared to the other classifiers. In future work, new hybrid model for intrusion detection can be built by optimizing the different machine learning algorithms.

#### INTERNATIONAL JOURNAL OF RESEARCH IN ELECTRONICS AND COMPUTER ENGINEERING

# IJRECE VOL. 6 ISSUE 2 APR.-JUNE 2018 V. CONCLUSION

The test results proves the feature selection Software defect prediction of get improved the selected features are used alone instead of the all features. All features are produces the redundancy, complexity in the system and decreases the accuracy. But a selected feature increases the accuracy, precision and recall for all the features set.

## VI. REFERENCES

- A.Okutan&Yıldız, O. T. (2014). Software defect prediction using Bayesian networks. Empirical Software Engineering, 19(1), 154-181.
- [2]. Ahmet, Okutan , and OlcayTanerYıldız."Software defect prediction using Bayesian networks." Empirical Software Engineering 19.1 (2014): 154-181.
- [3]. Barry Boehm, Hans Dieter Rombach, and Marvin V. Zelkowitz, eds. Foundations of empirical software engineering: the legacy of Victor R. Basili. Springer Science & Business Media, 2005.
- [4]. C. CatalandDiri, B. (2009). A systematic review of software fault prediction studies. Expert Systems with Application, 36:7346–7354.
- [5]. Catal, C., Sevim, U., &Diri, B. (2009, April). Clustering and metrics thresholds based software fault prediction of unlabeled program modules. In Information Technology: New Generations, 2009. ITNG'09. Sixth International Conference on (pp. 199-204). IEEE.
- [6]. Catal, C., Sevim, U., &Diri, B. (2010). Metrics-driven software quality prediction without prior fault data.In Electronic Engineering and Computing Technology (pp. 189-199).Springer Netherlands.
- [7]. D. AsirAntonyGnanasingh, Balamurugan, S. A. A., &Leavline, E. J. (2012, December). An empirical study on dimensionality reduction and improvement of classification accuracy using feature subset selection and ranking.In Emerging Trends in Science, Engineering and Technology (INCOSET), 2012 International Conference on (pp. 102-108).IEEE.
- [8]. David Gray et al. "The misuse of the NASA metrics data program data sets for automated software defect prediction." Evaluation & Assessment in Software Engineering (EASE 2011), 15th Annual Conference on.IET, 2011.
- [9]. David Gray, Hall, T., Beecham, S., Bowes, D., &Counsell, S. (2012). A systematic literature review on fault prediction performance in software engineering. IEEE Transactions on Software Engineering, 38(6), 1276-1304.
- [10].EzgiErturk, Mills, Software Metrics 1998, Tech. Rep., DTIC Document.