Virginia Band & Orchestra Directors Association

All-Virginia Audition Wind Requirements

1. Major Scales (20% of total score)

Please note the following major scale requirements:

- a. All major scales are required and must be memorized
- b. Scales are called by KEY NAME, not CONCERT PITCH.
- c. Scales are to be played only in the number of octaves listed below.
- d. Scales are to be played only in the in the ranges found in the attached chart.
- e. Articulation is legato tongue up and down.
- f. Tempo is MM = 100 for wind players
- g. The following rhythm pattern will be used for all octaves: quarter note (tonic) followed by eighth notes.



- Piccolo
 - \circ 1 Octave Major scales: C, C^{\sharp}/D^{\flat}
 - o 2 Octave Major Scales: D, E, E, F, F, G, G, A, A, B, B, B/C
- Flute
 - \circ 2 Octave Major scales: C^{\sharp}/D^{\flat} , D, E^{\flat} , E, F, F^{\sharp}/G^{\flat} , G, A^{\flat} , A, B^{\flat} , B/ C^{\flat}
 - 3 Octave Major scales: C
- Oboe
 - o 1 Octave Major scales: F, F[#]/G¹, G, A¹, A, B¹, B/C¹
 - \circ 2 Octave Major scales: C, C^{\sharp}/D^{\flat} , D, E^{\flat} , E
- English Horn
 - \circ 1 Octave Major scales: E^{\downarrow} , F, $F^{\sharp}/G^{\downarrow}$, G, A^{\downarrow} , A, B^{\downarrow} , B/ C^{\downarrow}
 - \circ 2 Octave Major scales: C, C^{\sharp}/D^{\flat} , D, E
- Bassoon
 - \circ 2 Octave Major scales: B/C, C, C, C, D, D, E, E, F, F, F, G, G, A, A
 - 3 Octave Major scales: B
- E Soprano Clarinet
 - o 2 Octave Major scales: C, C[#]/D¹, D, E¹, A¹, A, Bb, B/C¹
 - \circ 3 Octave Major scales: E, F, F[#]/G¹, G
- B Soprano Clarinet
 - o 2 Octave Major scales: C, C[#]/D¹, D, E¹, A¹, A, B¹, B/C¹
 - o 3 Octave Major scales: E, F, F[♯]/G[♭], G
- Bass Clarinet
 - \circ 1 Octave Major scales: $C^{\sharp}/D^{\downarrow}$, D, E^{\downarrow}
 - \circ 2 Octave Major scales: E, F, F[#]/G¹, G, A¹, A, B¹, B/C¹, C
- Contra Clarinet
 - \circ 1 Octave Major scales: B/C¹, C, C[#]/D¹, D, E¹
 - \circ 2 Octave Major scales: E, F, F^{\sharp}/G^{\flat} , G, A^{\flat} , A, B^{\flat}
- All Saxophones
 - \circ 1 Octave Major scales: F^{\sharp}/G^{\flat} , G, A^{\flat} , A
 - \circ 2 Octave Major scales: B^{\flat} , B/C^{\flat} , C, C^{\sharp}/D^{\flat} , D, E^{\flat} , E, E

- Cornet/Trumpet
 - o 1 Octave Major Scales: E[♭], E, F
 - 2 Octave Major Scales: $F^{\sharp}/G^{\downarrow}$, G, A^{\downarrow} , A, B^{\downarrow} , B/C $^{\downarrow}$, C, $C^{\sharp}/D^{\downarrow}$, D
- French Horn
 - \circ 1 Octave Major Scales: B, C, C^{\sharp}/D^{\flat} , D, E^{\flat} , E 2 Octave Major Scales: F, F[#]/G^b, G, Ab, A, B^b
- Tenor Trombone
 - o 1 Octave Major scales: D, D, E
 - o 2 Octave Major scales: E, F, F[#]/G¹, G, A¹, A, B¹, B/C¹, C
- **Bass Trombone**
 - All major scales two octaves (starting from lowest octave possible)
- Euphonium TC
 - o 1 Octave Major Scales: E, E, F
 - \circ 2 Octave Major Scales: F^{\sharp}/G^{\flat} , G, A^{\flat} , A, B^{\flat} , B/C^{\flat} , C, C^{\sharp}/D^{\flat} , D
- Euphonium BC

 - 1 Octave Major scales: D^b, D, E^b
 2 Octave Major scales: E, F, F[†]/G^b, G, A^b, A, B^b, B/C^b, C
- Tuba

 - 1 Octave Major scales: D, D, E
 2 Octave Major scales: E, F, F, G, G, A, A, B, B, B, C, C

2. Chromatic Scale (20% of total score)

Please note the following scale requirements: Slur ascending, tongued descending (except trombones). Instruments play their chromatic scale in sixteenth notes at the tempo given below. (Quarter note = one beat; see Administrative Handbook) All tempos given are the required MINIMUM; students may play faster.

- Piccolo: D below staff to altissimo C (2 octaves + 7th) MM = 120
- Flute: C below staff to altissimo C (3 octaves) MM = 120
- Oboe: C below staff to E above high C (2 octaves + 3rd) MM = 120
- English Horn: C below staff to D above staff (2 octaves + 2nd) MM = 120
- Bassoon: B^{\flat} below staff to high B^{\flat} one octave above staff MM = 96 *
- Eb Clarinet: Same as Bb Clarinet (see below)
- Bb Clarinet: E below staff to G above high C (3 octaves + 3rd) MM = 120
- Bass Clarinet: E below staff to C above the staff (2 octaves + 6th) MM = 120
- Contra Clarinet: E below staff to G^{\dagger} above staff (2 octaves + 3rd) MM = 96
- Alto Saxophone: B^b below staff to F above staff (2 octaves + 5th); hold high F for two counts prior to descending. MM = 120
- Tenor Saxophone: Same as Alto Saxophone (see above)
- Baritone Saxophone: Same as Alto Saxophone (see above) MM = 96
- Cornet/Trumpet: G below staff to C above staff (2 octaves + 4th) MM = 120
- French Horn: F below staff to B above staff MM = 120 *
- Tenor Trombone: Low F to 4th ledger line B (2 octaves + 4th); legato tongue ascending, staccato tongue descending. MM = 96
- Bass Trombone: C below staff to F above staff (2 octaves + 4th); legato tongue ascending, staccato tongue descending. MM = 96 *
- Euphonium TC: G below staff to C above staff (2 octaves + 4th) MM = 120
- Euphonium BC: Low F to 4th ledger line B^{\flat} (2 octaves + 4th) MM = 120
- Tuba: Lowest F to highest B^{\flat} (2 octaves + 4th) MM = 112


Prepared Etude (30% of total score)

Students perform the prepared etude for their instrument as posted on the VBODA website.

4. Sight-Reading (30% of total score)

Students are given one sight-reading exercise.

Students are given 30 seconds to study the exercise prior to performing.

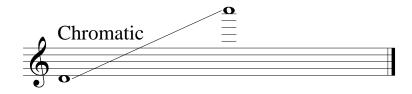


		C [♭] /B [‡] / \begin{array}{c} \ho \\ \equiv \	E ∕ <u>⊕</u>	A ∕ <u>Ω</u> ≡	D <u>•</u>	G E	Chroma ti c
Picc.	6 • • • • • • • • • • • • • • • • • • •)O (O)	0	0		0	
	G ^b /F [‡]	C ^b /B ^b ≡	E <u>\equiv </u>	A / =	D <u>a</u>	G E	Chroma <u>ti</u> c
Fl.	\$ bo/ #o/	po' (o)	0	o/	0	0	•
	G ^b /F [#] → 0 (#0)	C ^b /B ^b (o)	E 🚊	A	D <u>©</u>	G	Chroma f c
Ob.	bo #o	,	0	0	0	0	0
E. Hn.		C ^b /B ^t <u>o</u> (o)	E =	A	D <u>=</u>	G	Chroma <u>e</u> c
	G ^b /F# <u>b</u>	C ^b /B ^b • (o)	E 👲	A ∕ <u>°</u>	D o	G 👱	Chroma <u>ti</u> c
Bsn.	9: 10			0		•	
	G ^b /F [#]	C ^b /B ^b be (a)	E <u>e</u>	A	D <u></u>	G E	Chroma ti c
E♭Cl.		þe (o)	=/	<u> </u>	0	ō	=/
B♭ Cl.	□ □ □ □ □ □ □ □ □ □ □ □ □ □ □ □ □ □ □	C ^b /B ^b (Q)	E E	A	D <u>©</u>	G E	Chromatic
D- C1.		þ o (0)	E E	ē	0	ਰ	=
B. Cl.	G ^b /F [#] o #o	C ^b /B [‡] b•• (0)	Ĕ	A	D	G	Chroma <u>ti</u> c
	• ha #=	De (0)	= o E	⊕	0	ਰ	<u> </u>
Contra	G ^b /F [#]	C ^b /B ^b	Е	A	D	G	Chromatic
Contra		po (0)	=	ē/	0	ō	= 0
All. Sx.	G ^b /F [#] bo (#o)	C ^b /B ^b (a)	E E	A	D <u>•</u>	G	Chroma <u>Hi</u> c
All. Sx.	(to (to ())	Þ o (0)	0	0-	0	0	Þo
B♭ Tpt.	G ^b /F [#] bo #o	C ^b /B [‡] • • • • • • • • • • • • • • • • • • •	Е	A	D <u>•</u>	G	Chroma <u>ti</u> c
	• • • • • • • • • •) e (o)	0	<u>•</u>	0	ਰ	ō
**	G ^b /F [#] c (#o)	C ^b /B ^b	E	A	D	G	Chromatic
Hn.		Þ o (0)	0	ē/	0	ō	ē
TI.	G-/F# 10 (#a)	C ^b /B ^t ≡ ≡	E <u>•</u>	A (=	D o	G €	Chroma <u>ti</u> c
Tbn.	#0)	po e	0	o/	92	0	0/
B. Tbn.	G ⁵ /F#	C ^b /B ^t bo (0)	E <u>•</u>	A	D o	G	Chroma <u>e</u> c
B. Ton.	\\\\\\\\\\\\\\\\\\\\\\\\\\\\\\\\\\\\\\		0	Ē	o	=	0 /
Bar.	G ^j /F [#] / <u>P</u> (# <u>Q</u>)	C ^b /B ^b /≡ = =	E <u>•</u>	A (=	D o	G =	Chroma <u>ti</u> c
Dai.	Ch Tit	Ch /Dh	•	0		6	o Cl
Bar.	g G ⁵ /F [‡] to #o	C ^b /B ^t • (Q)	Е	A	D <u>a</u>	G	Chroma ti c
	© bo #= G ^b /F#	C^{\flat}/B^{\natural} be (0)	Е	A A	D	G G	Chromatic
Tuba	9: 10 10		0		0	0	
		C ^b /B ^b be (O)	≣	Ā	D <u>a</u>	G O	Ehroma ti c
Mal.) o (o)	0	 	0	+	
				9		σ⁄	










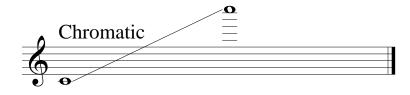








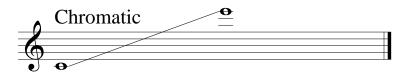










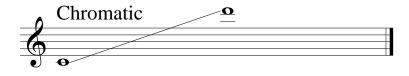


All-Virginia Auditions Scale Ranges English Horn












Bassoon













Clarinet in Eb













Clarinet in Bb













Bass Clarinet













Eb Contra Alto/Bb Contra Bass








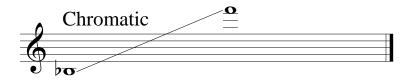


All-Virginia Auditions Scale Ranges All Saxes








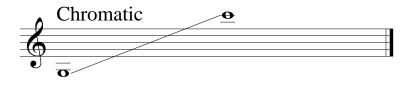


Trumpet in Bb













All-Virginia Auditions Scale Ranges Horn in F










Trombone












Bass Trombone










Baritone (B.C.)








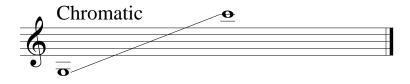



All-Virginia Auditions Scale Ranges Baritone (T.C.)






















Virginia Band & Orchestra Directors Association

All-Virginia Audition Percussion Requirements

The following information is for percussionists auditioning for All-Virginia Band & Orchestra. This is in addition to (not in place of) the information for all students auditioning for All-Virginia Band & Orchestra.

All percussionists will audition on Snare Drum, Mallets, and Timpani. You will rotate through a total of four rooms for the audition process as described below.

Students may not speak during the audition. Any questions by the student must take place between the student and the guide outside the audition room. Students are subject to disqualification for speaking during the audition.

Room #1- Snare Rudiments, Rolls & Sight-reading

- A snare drum will be provided (you may use your own snare drum).
 Sticks and mallets will not be provided.
- Set up quickly!
- You will be asked to play the long roll then the concert roll.
- Double Stroke Open Roll (Rudiment #1 from the <u>PAS Standard 26 Rudiments</u>) 30 second time limit* open-closed-open
- Concert Roll (closed or "buzz") sustained sound from ppff-pp 15 second time limit*
- You will be asked to play two rudiments (from the PAS Standard 26 Rudiments) open-closed.
- http://www.pas.org/resources/rudiments
- *Both of these rudiments will have a 15 second time limit*.
- After completing the second rudiment, you will turn over the sight-reading and have thirty seconds to study. After the thirty second time limit, you will be asked to perform the sight-reading.
- After completing the sight-reading, quickly gather your personal items and proceed to the next room.

Room #2 - Percussion Prepared Selection

- The following items will be provided:
 - A standard three and one-half (3.5) octave xylophone (F to C).
 - o A set of four timpani, which will already be tuned to the correct pitches.
 - A snare drum & trap table (or you may use your own snare drum).
- You must provide your own sticks and mallets.
- You will have no more than 30 seconds to set up for your prepared performance.
- After completing the prepared selection, quickly gather your personal items and proceed to the next room.

^{*}Students will drop off snare drums at a secure location between Rooms 2 & 3 and pick them up at the conclusion of audition.

Room #3 - Timpani Sight-reading

- A set of four timpani will be provided you will need your own timpani mallets.
- The following pitch sources may be used for tuning: a pitch pipe, tuning fork or bell set (bell set is provided).
- No electronic devices will be allowed in the tuning process.
- You will have 45 seconds to study the sight-reading and tune the timpani to the appropriate pitches.
- After the time limit, you will be asked to play the pitches on each drum from lowest to highest. After playing the pitches, you will be asked to perform the sight-reading.
- After completing the sight-reading, quickly gather your personal items and proceed to the next room.

Room #4 - Mallets Scales & Sightreading

- A standard three and one-half (3.5) octave xylophone (F to C).
- You will need to supply appropriate mallets (hard rubber, string wound, etc. NOT hard plastic or metal).
- You will be given a tempo (quarter = 160), and asked to play one major scale, **two octaves only***. Starting pitch will be the lowest note of that scale on the provided 3.5 octave xylophone.
- The following rhythm will be used for major scales, both ascending and. descending:



- The process will be repeated for a second major scale, **two octaves only***.
- You will then be given a tempo (quarter = 144 minimum), and asked to play the chromatic scale, three octaves only*. The chromatic scale should be played in sixteenth notes, re-attacking the top note before descending. The chromatic scale will be the "C" chromatic scale, starting on the lowest "C' of the instrument.
- After completing the chromatic scale, you will be given 30 seconds to study the sight-reading.
- After the thirty second time limit, you will be asked to perform the sight-reading.
- After completing the sight-reading, quickly gather your personal items. You have completed your audition.

*Students who exceed the time limit on rudiments or the octave limit on scales will be cut off by the judges. Students will be assessed on the material performed within the time limit.

