# A Comparatively Improvement of Biometrics Recognition Systems

Kanchan Bharti Electrical Department, Jabalpur Engineering College Jabalpur, India Guided By:- Mr. Hemant Amhia, Electrical Department, Jabalpur Engineering College Jabalpur, India

*Abstract-* Proficient unique mark with face check framework is required in numerous spots for individual recognizable proof to get to physical offices, data and so forth. This paper proposes vigorous confirmation framework dependent on highlights removed from human fingerprints and face an example classifier called Support Vector Machine (SVM). Three arrangement of highlights are combined and go to the classifier. The combined component is utilized to prepare the framework for viable check of client's unique finger impression pictures and face. The outcome got in the wake of testing 100 fingerprints is extremely reassuring.

*Keywords-* fingerprint, fused feature, Support Vector Machine and verification

## I. INTRODUCTION OF RECOGNITION SYSTEMS

The face is our essential focal point of consideration in public activity assuming a vital job in passing on personality and feelings. We can perceive various countenances learned all through our life expectancy and distinguish faces initially even following quite a while of detachment. This ability is very powerful regardless of huge varieties in visual improvement because of evolving condition, maturing and diversions, for example, facial hair, glasses or changes in haircut [1].

Computational models of face acknowledgment are fascinating on the grounds that they can contribute not exclusively to hypothetical learning yet in addition to handy applications. PCs that distinguish and perceive appearances could be connected to a wide assortment of assignments including criminal recognizable proof, security framework, picture and film preparing, character confirmation, labeling purposes and human-PC collaboration. Sadly, building up a computational model of face location and acknowledgment is very troublesome in light of the fact that faces are perplexing, multidimensional and important visual Simulink.

## II. PREVIOUS METHODOLOGY

Face and unique mark pictures from a standard database which is an auxiliary source information will be removed and utilized for this paper. There are various standard databases accessible for research purposes which could be utilized to test the execution of face acknowledgment framework. For the reasons for this undertaking Faces 94 database is considered. It contains 152 people with 180 x 200 pixels in goals and in representation design, 20 of which are female, 112 as guys and 20 as male staff taken at various edges and varieties.

i. The strategy for arrangement will be PCA technique.

ii. The examination will be coded with MATLAB which will be actualized in MATLAB 2015a adaptation.

## III. A FACE RECOGNITION SYSTEM

A programmed face acknowledgment framework is generally a methodology of four fundamental stages. As a rule these four phases or squares are to be specific: pre-handling, face location, highlight extraction lastly arrangement. The stream graph of a face acknowledgment framework is exhibited in Figure1. The information pictures acquired from picture securing gadgets for example cameras, probably won't be reasonable for acknowledgment because of commotion or brightening conditions. In this way, initial step is the prepreparing stage to expel clamor, fix the brightening and standardize the shading. At that point countenances ought to be found and divided in info pictures. Some face discovery calculations are displayed in this section. Subsequent stage is extricate some predefined includes so as to make an element vector. These highlights must incorporate unmistakable data about every individual in the database so we can perceive the individual dependent on these highlights. Lastly the last stage is where we expect to perceive an obscure example by allotting a class to its element vector dependent on the database of highlights that we have from recently observed examples.

#### IV. PROPOSED METHODOLOGY

#### • SVM:

In AI, Support vector machines (SVMs, likewise bolster vector networks [1]) are administered learning models with related learning calculations that investigate information utilized for characterization and relapse examination. Given a lot of preparing precedents, each set apart as having a place with either of two classifications, a SVM preparing calculation constructs a model that allots new guides to one class or the other, making it a non-probabilistic twofold straight classifier (in spite of the fact that strategies, for example, Platt scaling exist to utilize SVM in a probabilistic characterization setting) [2].

Support Vector Machines depend on the idea of choice planes that characterize choice limits. A choice plane is one that isolates between a lot of items having diverse class participations. A schematic precedent is appeared in the outline underneath. In this model, the articles have a place either with class GREEN or RED. The isolating line characterizes a limit on the correct side of which all items are GREEN and to one side of which all articles are RED. Any new item (white hover) tumbling to the privilege is named, i.e., arranged, as GREEN (or delegated RED should it tumble to one side of the isolating line).

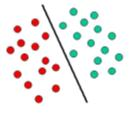
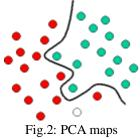


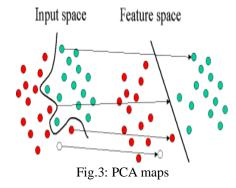
Fig.1: PCA maps.

The above is a great case of a direct classifier, i.e., a classifier that isolates a lot of items into their particular gatherings (GREEN and RED for this situation) with a line. Most grouping errands, in any case, are not excessively straightforward, and frequently progressively complex structures are required so as to make an ideal partition, i.e., effectively arrange new articles (experiments) based on the precedents that are accessible (train cases). This circumstance is portrayed in the outline beneath. Contrasted with the past schematic, unmistakably a full division of the GREEN and RED articles would require a bend (which is more intricate than a line). Characterization assignments dependent on attracting isolating lines to recognize objects of various class enrollments are known as hyperplane classifiers. SVM are especially fit to deal with such assignments.



The delineation beneath demonstrates the fundamental thought behind SVM. Here we see the first articles (left half of the schematic) mapped, i.e., revamped, utilizing a lot of scientific capacities, known as parts. The way toward improving the items is known as mapping (change). Note that in this new setting, the mapped articles (right half of the schematic) is directly distinct and, in this way, rather than

building the intricate bend (left schematic), we should simply to locate an ideal line that can isolate the GREEN and the RED items[3].



SVM is essentially a more tasteful technique that performs grouping errands by developing hyper planes in a multidimensional space that isolates instances of various class marks. SVM bolsters both relapse and grouping assignments and can deal with different consistent and all out factors. For all out factors a spurious variable is made with case esteems as either 0 or 1. Subsequently, an all out ward variable comprising of three dimensions, state (A, B, C), is spoken to by a lot of three sham factors:

# A: {100}, B: {010}, C: {001}

V.

#### CLASSIFICATION SVM TYPE

For this type of SVM, training involves the minimization of the error function:

$$\frac{1}{2}w^Tw + C\sum_{i=1}^N \xi_i$$

Subject to the constraints:

$$y_i(w^T\phi(x_i)+b) \ge 1-\xi_i \text{ and } \xi_i \ge 0, i=1,...,N$$

Where C is the capacity constant, w is the vector of coefficients, b is a constant, and  $\xi_i$  represents parameters for handling nonseparable data (inputs). The index i labels the N training cases. Note that  $\mathcal{Y} \in \pm 1$  represents the class labels and xi represents the independent variables. The kernel  $\phi$  is used to transform data from the input (independent) to the feature space. It should be noted that the larger the C, the more the error is penalized. Thus, C should be chosen with care to avoid over fitting[4].

## VI. FINGERPRINT RECORGNIZATION

The component extraction technique proposes in this paper is not quite the same as the one that had been done previously. In many existing frameworks false details are wrongly treated as obvious particulars. In this paper the entire example indicates are utilized get the highlights. Three highlights are extricated from unique finger impression square pictures. These highlights catch the quality of human unique mark at nearby and worldwide dimension [5-6].

The proposed unique finger impression check calculation stream outline is as appeared in Figure 4. The main part of the framework is the biometric input sensor. It is utilized to procure computerized picture from human unique finger impression. The gained grayscale unique mark picture is sent to pre-preparing stage. The third stage is the component extraction calculation where hearty highlights are extricated from the pre-prepared picture. The following stage is the preparation procedure.

A. Depiction of Proposed System: The proposed unique mark check calculation stream graph is as appeared in Fig.1. The main segment of the framework is the biometric input sensor. It is utilized to secure computerized picture from human unique mark. The obtained grayscale unique mark picture is sent to pre-handling stage. The third stage is the element extraction calculation where hearty highlights are removed from the pre-handled picture. The following stage is the preparation procedure, where display is created for every one of the clients. The last segment is the check calculation dependent on SVM.

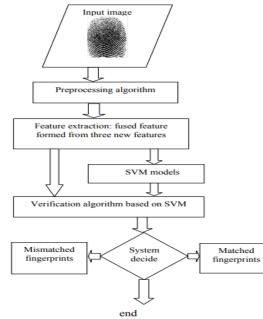


Fig.4: Proposed fingerprint verification algorithm flow chart

**B.** Unique mark Image Acquisition Device: The finger impression catch gadget utilized in this work is Secugen Hamster Plus Fingerprint Scanner delivered by SecuGen Biometric Solutions. The gadget is as appeared in Figure 8. It utilizes a development method called Surface Enhanced Irregular Reflection (SEIR). It creates a 8-bit grayscale picture of size 260x300 pixels. It has a powerful goals of 500 dpi +0.2%.

*C. Pre-preparing of Fingerprint Image:* Two morphological tasks are performed on the info grayscale unique finger impression picture. The principal task is called binarization. Binarization is utilized to isolate the closer view data from the foundation. That is it changes over the grayscale picture to parallel picture by setting the edge esteem with the goal that dim an incentive beneath the limit is change to '0' and those incentive over the edge is change to '1'. After then the parallel unique finger impression pictures are passed to the diminishing calculation [7].

**D.** Bolster Vector Machine for Verification: Support Vector Machine (SVM) is a component order system. It has capacity to part highlight space into two noteworthy classes, by means of ideal hyper plane with the end goal that the normal speculation blunder is limited. An ideal hyper plane is spoken to by the biggest edge of detachment between the two classes.

# VII. RESULT AND SIMULATION

Investigations are performed to decide the adequacy of the proposed framework. Preparing and testing of the framework calculation are done utilizing our database. Six unique finger impression pictures are gathered from every one of the fifty understudies of JEC, (M.P.) India. Four unique finger impression pictures are utilized amid preparing to create display for every one of the clients. 100 unique mark pictures are tried, 80 unique mark pictures are effectively coordinated while 4 unique finger impression pictures are bungled. Fig.10 demonstrates the stem plot of test highlight of a specific client and comparing coordinated client detail. The usage of the framework calculations is done utilizing MATLAB R2015a stage [8].



Fig.5: GUI and Frame work.



Fig.6: Apply Input Sample.



Fig.7: Thining Process Output.




Fig.8: Minutia Outputs.



(9.1) (9.2) (9.3) Fig.9: face recognition Input Sample and output sample.







(10.1)

(10.3)

Fig.10: Sample 2 input and output sample.

| Comparison of base paper | and our proposed biometrics |
|--------------------------|-----------------------------|
| systems:                 |                             |

| S.N. | Base paper | Proposed biometrics<br>systems(Hybrid System) |
|------|------------|---|
| 1    | 60         | 79  |
| 2    | 65         | 80  |
| 3    | 75         | 92  |

# Error and loss Factor:

| S.N. | Loss factor | Proposed biometrics<br>systems(Hybrid System) |
|------|-------------|---|
| 1    | 0.995       | 0.0589  |
| 2    | 1           | 0.188   |
| 3    | 1           | 0.0336  |
| 4    | 0.024       | 0.4516  |
| 5    | 0.97        | 0.024   |

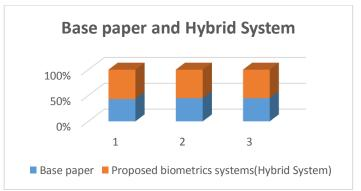


Fig.11: Improvement of Base paper and Hybrid System.

INTERNATIONAL JOURNAL OF RESEARCH IN ELECTRONICS AND COMPUTER ENGINEERING

A UNIT OF I2OR

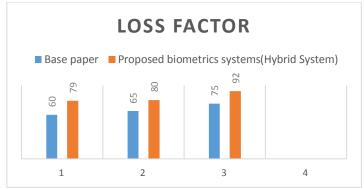


Fig.12: Loss factor and variation.

#### VIII. FUTURE WORK

Unique mark arrangement effectiveness increments with increment in number of circle parts picked for pre-handling of unique mark picture. The execution in eventual fate of RNN is observed to be better when contrasted with SVM as far as order rate and reaction time.

Contact less unique finger impression acknowledgment have been an ongoing enthusiasm of numerous scientists. A protected advanced camera based touch-less unique finger impression confirmation framework is proposed. In this work, we focused on pre-preparing; details include extraction and arrangement execution utilizing SVM and old Method. Analyses demonstrates that old strategy contributes marginally preferred acknowledgment execution over SVM. Every one of the workstations, ATM focuses, mobiles and so forth gadgets have a camera. In this way, one of the principle applications which can be executed in future will be establishment of such acknowledgment framework in these gadgets. Precision should be kept an eye on bigger database which is an essential necessity for any unique finger impression acknowledgment framework.

# IX. CONCLUSION

Unique mark confirmation framework dependent on Support Vector Machine is proposed for compelling individual ID. Unique mark picture is into littler squares at moderate goals so as to catch prevail include at nearby and worldwide dimension. The execution of the proposed framework which depends significantly on the powerful highlights extricated from the entire unique finger impression design is empowering.

#### X. REFERENCES

- C.LakshmiDeepika, Dr. A Kandaswamy, C. Vimal, and B. Sathish "Invariant feature extraction from fingerprint biometric using pseudo zernike moments". International Journal of Computer Communication and Information System Vol.2. No1, July – Dec 2010.
- [2]. D. Singh, P.K Singh and R.K Shukla "Fingerprint recognition system based on mapping approach" International Journal of Computer Applications, Vol 5, No.2, pp1-5, 2010.
- [3]. J.K Gupta and R.Kumar, "An efficient ANN based approach for latent fingerprint matching", International Journal of Computer Applications, Vol. 7, No.10, pp18-21, 2010.
- [4]. S. A Daramola and C. N Nwankwo "Algorithm for fingerprint verification system", Journal of Emerging Trends in Engineering and Applied Sciences, Vol. 2(2), 2011.
- [5]. B Kekre, T. Sarode and R. Vig, "Fingerprint identification using sectorizedcepstrum complex plane", International Journal of Computer Applications, Vol.8-No.1,pp12-15,2010.
- [6]. Ching-Tang Sieh, Shys-RongShyu "Principal Component Analysis for minutiae verification on fingerprint image", Proceedings of the 7th WSEAS International Conference on Multimedia Systems & Signal Processing, Hangzhou, China, April 15-17, 2007.
- [7]. J. Ravi, K.B Raja, K.R Venugopac, "Fingerprint recognition using minutiae score matching", International Journal of Engineering Science and Technology, Vol.1(2), pp35-42,2009.
- [8]. Manvjeet Kaur, Mukhwinder Singh, AkshayGirdhar, and Parvinder S. Sandhu "Fingerprint verification system using minutiae extraction technique", World Academy of Science, Engineering and Technology, 2008.