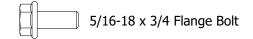
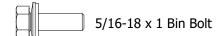


PARTS LIST, MRHE01 Entry Section						
ITEM	QTY	PART NUMBER	DESCRIPTION			
1	1	ARD-1024	Roof Deck Hand Rail			
2	1	ARD-1025	Mid-Rail			
3	2	MR-H01	Mid Roof Handrail Base Ring			
4	2	MR-H02	Mid Roof Handrail Outer Ring			
5	2	MR-H03	Mid Roof Handrail Post			
6	2	MR-H04	Mid Roof Handrail Post Brace			
7	2	* MRV_1	Mount Foot (varies by bin brand)			

\* Mount foot must be ordered separately.



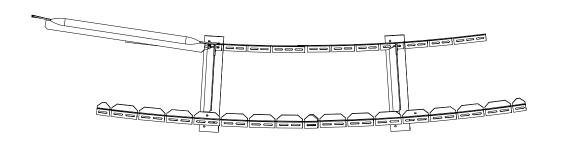
5/16-18 Whiz Lock Nut



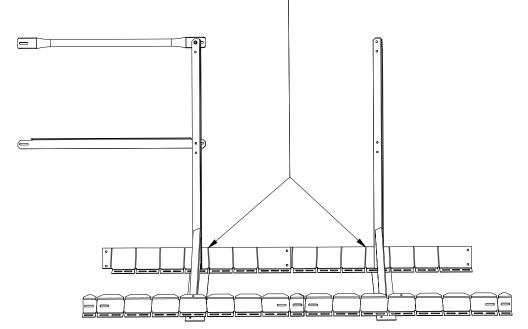
5/16-18 x 1 Carriage Bolt

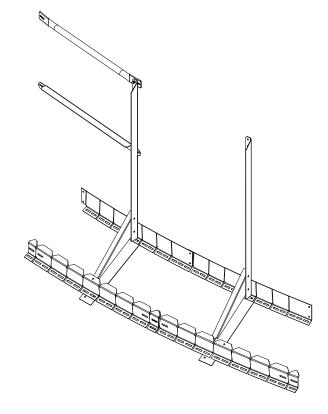
5/16-18 High-Crown Acorn Nut

DRAWN Bill Huff CHECKED	12/14/2017	Greene Galvanized Stairs East Lynn, IL 217.375.4244 www.greenebinstairs.com
QA		TITLE
MFG		MDHE01 Entry Costion
APPROVED		MRHE01 Entry Section
		SIZE DWG NO REV
		A MRHE01 1
		SCALE 1 / 14 SHEET 1 OF 2



Sections of base and outer rings may be removed for clearance, – after the complete rings are finished





DRAWN Bill Huff CHECKED OA	12/14/2017	Greene Galvanized Stairs East Lynn, IL 217.375.4244 www.greenebinstairs.com				
,		TITLE				
MFG						
APPROVED		MRHE01 Entry Section				
		SIZE DWG NO	REV			
		A MRHE01	1			
		SCALE 1 / 24 SHEET 2 OF 2				