

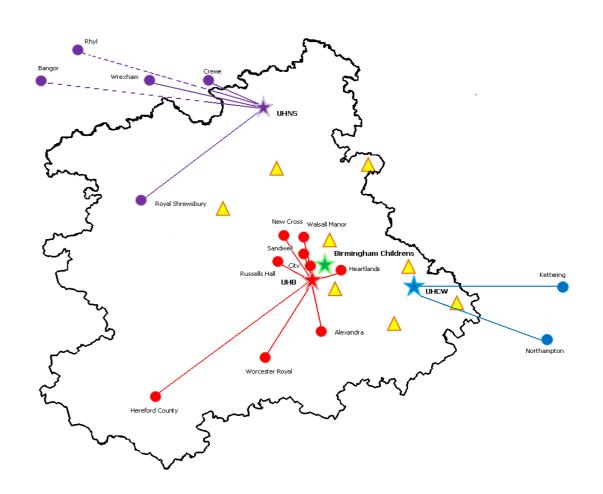
West Midlands Ambulance Service NHS Foundation Trust

West Midlands Ambulance Service Major Trauma Report 2015/16

May-15

Page	
#1	Index
#2	Total triage tool activations
#3	Step 1 analysis
#4	Step 2 analysis
#5	Step 3 analysis
#6	Step 4 analysis
#7	Triage tool activations summary *
#8	Daily tool activations
#9	Activity against contract - weekly and monthly figures *
#10	Activity against contract - chart *
#11	Activity trends*
#12	Conveyance charts *
#13	Average time distributions by division
#14	Average conveyance times by destination
#15	Map - Activity by postcode area *
#16	Map - Activity by postcode area and shift *
#17	Map - Incident location by type of incident *
#18	Map - Incident location by destination *
#19	Deceased patients *
#20	Out of area activity *
#21	Transfers *
#22-31	MERIT Report

Please note: (please refer to individual page notes where applicable)



^{1:} Information correct on 1st June 2015

^{* -} Year to date figures are provided for these reports



Deceased patients and cases where crew discretion has triggered the tool will appear in the total figures but not within one of the Steps 1 – 4.

Total Triage Tool Triggers
(n=217)

Vital Signs (n=45) 20.7%	
Vital Signs (n=55) 25.3%	
Vital Signs (n=68) 31.3%	
Vital Signs (n=27) 12.4%	

Trauma Injury Type	Count
RTC	106
Falls	48
Assault	6
Stabbing	24
Burns	8
Industrial Injury	5
Leisure Activity	7
Other	5
Other Transport Collision	4
Agricultural Accident	2
Unknown	1
Shooting	1
Total:	217





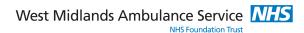
Step 1 Vital Signs (n=45) Respiratory Rate <10 or >29 / min (n=8) 17.8%

Systolic Blood Pressure <90 mmHg (n=7) 15.6%

Glasgow Coma Scale <14 (n=30) 66.7%

Trauma Injury Type	Count
Falls	14
Assault	3
RTC	18
Stabbing	2
Industrial Injury	3
Burns	1
Other Transport Collision	1
Unknown	1
Other	2
Total:	45





Step 2
Anatomy of Injury
(n=55)

Penetrating to Neck/ Chest/ Abdomen
(n=21)
38.2%

Suspected Fractured Pelvis (n=19) 34.5%

2 or more Long Bone Fractures (n=6) 10.9%

Crushed/ De-gloved /Mangled Extremity (n=3) 5.5%

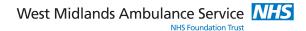
Amputation Proximal to Wrist/Ankle (n=1) 1.8%

Open or Depressed Skull Fracture (n=3) 5.5%

Sensory or Motor Deficit (now onset)
(n=2)
3.6%

Trauma Injury Type	Count
RTC	17
Stabbing	18
Falls	8
Leisure Activity	4
Assault	3
Agricultural Accident	1
Industrial Injury	1
Other	2
Other Transport Collision	1
Total:	55





Step 3 Mechanism of Injury

(n=68)

Fall > 6m / 2 storeys in Adult	
(n=9)	
13.2%	

Fall > 3m / 2x height of Child (n=3) 4.4%

Vehicle - Ejection (partial or complete) (n=2) 2.9%

Vehicle - Intrusion >30cm at Patient Site (n=16) 23.5%

Vehicle - Death in same Compartment (n=0) 0.0%

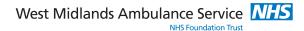
Motorcycle Crash > 20 mph (n=15) 22.1%

Pedestrian / Bicyclist vs Motor Vehicle thrown/run over/ significant Impact (n=17) 25.0%

> Entrapment (n=6) 8.8%

Trauma Injury Type	Count
RTC	56
Falls	11
Leisure Activity	1
Total:	68





Step 4
Special Conditions
(n=27)

Age> 55
(n=17) 63.0%
00.070
Children < 8 years old
(n=2) 7.4%
Pregnancy > 20 weeks
(n=0)
0.0%
Renal Dialysis Patients
(n=0)
0.0%
Bleeding Disorders / Anticoagulants
(n=2)
7.4%
Time Critial Extremity Injury
(n=0)
0.0%
Burns: Circumforantial or 2004 (BSA)
Burns: Circumferential or 20% (BSA) (n=3)
11.1%
Specialist Trauma Pathway
(n=3)
11.1%

Trauma Injury Type	Count
Burns	5
RTC	5
Falls	13
Industrial Injury	1
Other	1
Agricultural Accident	1
Stabbing	1
Total:	27



Step 1 Breakdown Glasgow Coma Scale <14

Total

Respiratory Rate <10 or >29 / min

Systolic Blood Pressure <90 mmHg

West Midlands Ambulance Service **NHS**

63

15

11

89

Total

Major Trauma Network Year to Date Summary From 01/04/2015 to 31/05/2015

Deceased patients and cases where crew discretion has triggered the tool will appear in the total figures but not within one of the Steps 1 - 4

Total Triggers	
Step 1: Vital Signs	89
Step 2: Anatomy of Injury	96
Step 3: Mechanism of Injury	137
Step 4: Special Conditions	64
Crew Discretion	8
Injuries Incompatible With Life – Deceased	28
Total	422

Trauma Type	
RTC	199
Falls	115
Stabbing	40
Burns	16
Leisure Activity	11
Other	9
Industrial Injury	8
Other Transport Collision	8
Assault	7
Unknown	5
Shooting	2
Agricultural Accident	2
Total	422

Total	422	
Step 2 Breakdown		
Penetrating to Neck/ Chest/ Abdom	en	35
Suspected Fractured Pelvis		31
2 or more Long Bone Fractures		13
Sensory or Motor Deficit (now onse	t)	8
Open or Depressed Skull Fracture		5
Crushed/ De-gloved /Mangled Extre	emity	3
Amputation Proximal to Wrist/Ankle		1

Step 3 Breakdown		5
Pedestrian / Bicyclist vs Motor Vehicle thrown/run over/ significant Impact	49	1
Motorcycle Crash > 20 mph	29	E
Vehicle - Intrusion >30cm at Patient Site	20	(
Fall > 6m / 2 storeys in Adult	16	5
Fall > 3m / 2x height of Child	12	E
Entrapment	7	
Vehicle - Ejection (partial or complete)	4	1
Total	137	

Step 4 Breakdown	
Age> 55	42
Burns: Circumferential or 20% (BSA)	10
Children < 8 years old	6
Specialist Trauma Pathway	3
Bleeding Disorders / Anticoagulants	2
Time Critial Extremity Injury	1
Total	64

Step 1 - Trauma Type	
RTC	34
Falls	32
Industrial Injury	6
Assault	4
Other	4
Unknown	3
Stabbing	2
Leisure Activity	1
Shooting	1
Burns	1
Other Transport Collision	1
Total	89

Step 2 - Trauma Type		Step 3 - Trauma Type
Stabbing	32	RTC
RTC	30	Falls
Falls	19	Stabbing
Leisure Activity	5	Other Transport Collisio
Assault	3	Leisure Activity
Other Transport Collision	2	Total
Other	2	
Unknown	1	
Agricultural Accident	1	
Industrial Injury	1	
Total	96	

	Step 4 - Trauma Type	
107	Falls	33
27	Burns	13
1	RTC	9
1	Other	3
1	Leisure Activity	2
137	Unknown	1
	Industrial Injury	1
	Agricultural Accident	1
	Stabbing	1
	Total	64

This data does not include cases where the crews are not contacting the Regional Trauma Desk, any trauma transfers or cases which are responded to by out of area resources.

96

Other Transport Collision



					No. of Patie Specialist	nts Seen by Resources			Patient :	Initally Tra	ansported			Major T Cei	rauma ntre	
Date	No. of Tool Activations	Non- Conveyances	Cases That By Passed Their Nearest Hospital	Air Amb	Day Air Amb / ECT / MERIT	Night Air Amb / ECT / MERIT	Voluntary BASICS / MARS etc	MTC	Trauma Unit	LEH	Out of Area	Not Transported	UHB	ВСН	RSUH	UHCW
01/05/2015	8	0	4	2		3	1	6	2					1		5
02/05/2015	4	1	2	2	2	1		3				1	1			2
03/05/2015	6	1	2		1			3	2			1	2	1		
04/05/2015	3	0	2		1			3					1	1	1	
05/05/2015	8	2	4	4	3			4	2			2	3		1	
06/05/2015	7	0	3	4		1		6	1				3		1	2
07/05/2015	3	0	2			1		3					3			
08/05/2015	3	0	3		1			3					1	1	1	
09/05/2015	4	0	1	1			3	4					1		3	
10/05/2015	4	0	2					2	2				2			
11/05/2015	3	0	1						3							
12/05/2015	5	0	4		1	2		3	2				2		1	
13/05/2015	6	0	4	1	1			6					4		1	1
14/05/2015	9	2	4	1	1		1	4	3			2	3			1
15/05/2015	14	1	8		3		4	7	6			1	1	2	3	1
16/05/2015	8	0	3	1		2	1	6	2				5			1
17/05/2015	11	1	6		2	3	1	6	4			1	4		2	
18/05/2015	6	1	1	2				3	2			1	1			2
19/05/2015	3	0	0	1				2	1				1			1
20/05/2015	4	0	3					3	1				1	1	1	
21/05/2015	12	1	6	1	7	1		8	2	1		1	3		1	4
22/05/2015	10	0	5			1	1	7	2	1			2		4	1
23/05/2015	10	0	5	1		2		8	2				6			2
24/05/2015	11	0	9	4	3	1	3	7	3		1		4	1	1	1
25/05/2015	9	1	4	1		1	1	6	2			1	3		3	
26/05/2015	2	0	0			1		1	1				1			
27/05/2015	13	0	9	3	1	6	2	11	2				6	2	2	1
28/05/2015	3	0	1						2	1						
29/05/2015	14	1	7	2		2		8	5			1	5			3
30/05/2015	3	1	1	2	1			2				1	2			
31/05/2015	11	0	9		1	1	3	9	2				6	2	1	
Total	217	13	115	33	29	29	21	144	56	3	1	13	77	12	27	28



West Midlands Ambulance Service

Major Trauma Network Activity against Contract Year to Date

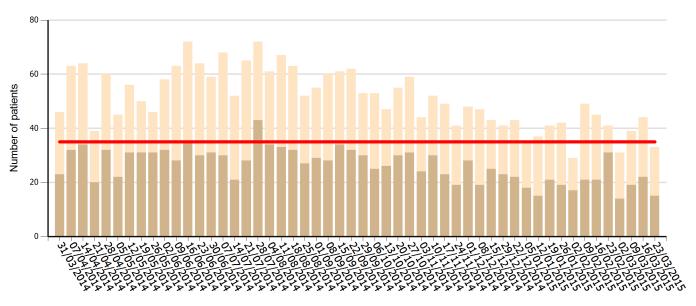
From 30/03/2015 **to** 31/05/2015

A	В	С	D	E
Week Commencing	No. of triage tool +ve patients	Non- Conveyances	Total no. of cases within Column B that were that MTCs natural DGH catchment (therefore not new activity shifts)	Additional triage tool +ve patients that transferred within their major trauma catchment population (i.e. that bypassed their nearest hospitals)
30/03/2015	39	3	20	16
06/04/2015	45	2	24	19
13/04/2015	49	3	23	23
20/04/2015	53	3	19	31
27/04/2015	46	6	17	23
04/05/2015	32	2	13	17
11/05/2015	56	4	22	30
25/05/2015	55	3	21	31
18/05/2015	56	2	25	29
Overall Total	431	28	184	219

A	В	С	D	E
Month	No. of triage tool +ve patients	Non- Conveyances	Total no. of cases within Column B that were that MTCs natural DGH catchment (therefore not new activity shifts)	Additional triage tool +ve patients that transferred within their major trauma catchment population (i.e. that bypassed their nearest hospitals)
April	205	15	90	100
May	217	13	89	115
Overall Total	422	28	179	215

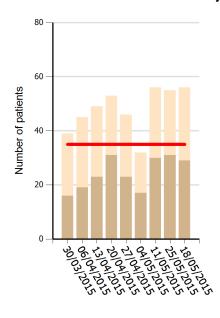


Weekly Activity against Contract: 2014/15



Week commencing

Weekly Activity against Contract: 2015/16

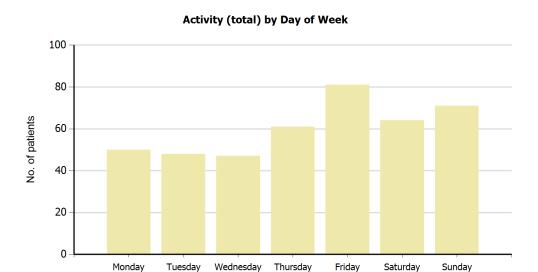


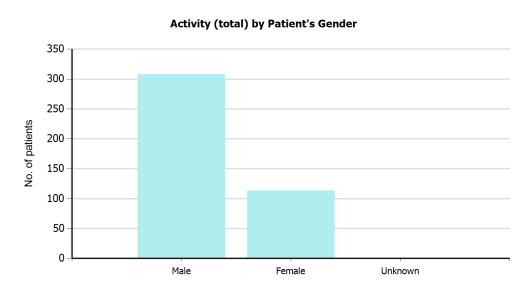
- --- Weekly Contract (relates to 5 cases per day where the triage tool is triggered and the ambulance is required to bypass a hospital in order to reach the...

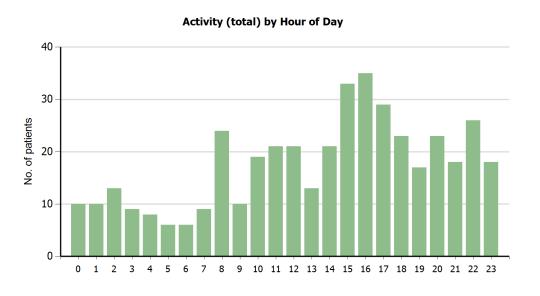
 Total Activity: Total number of triage triggers
- Contract Activity: Triage tool triggers where we had to bypass the hospital in order to reach the Major Trauma Centre

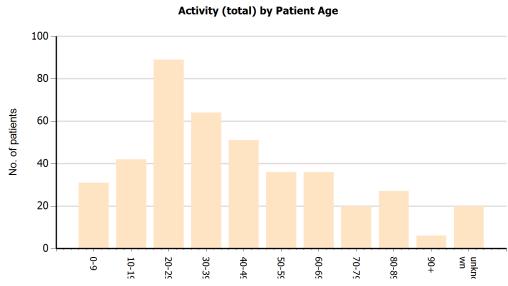
Major Trauma - Activity Trends Year to Date Summary

From 01/04/2015 **to** 31/05/2015 Report Ref: 186



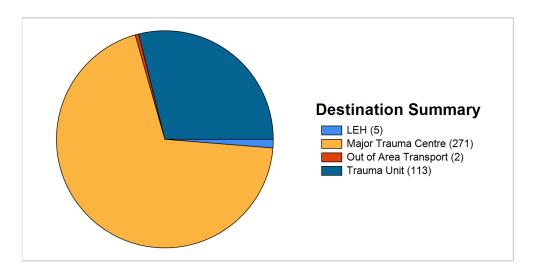


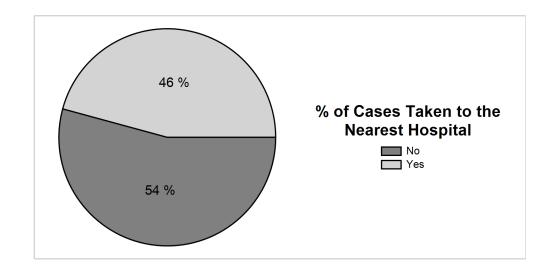


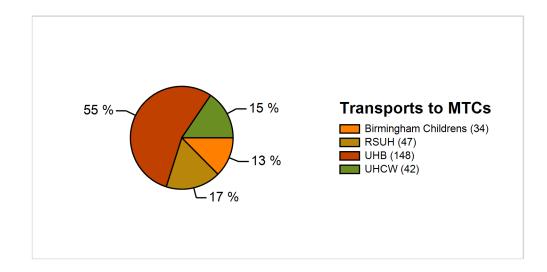


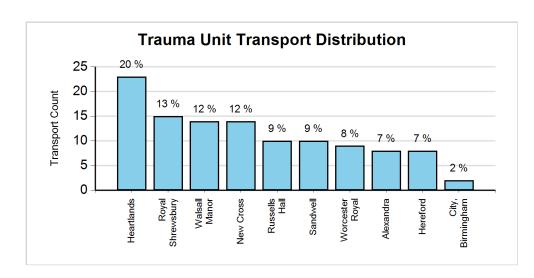


West Midlands Ambulance Service NHS Foundation Trust









Major Trauma Time Reports by Division From **01/05/2015** to **31/05/2015**

Average Time Mobile to At Scene (hh:mm:ss)

Incident based. First mobile time to first on scene

LAND Crews only		
Division	Day	Night
Birmingham Division	0:05:43	0:05:42
Black Country Division	0:04:58	0:04:46
C&W Division	0:08:56	0:06:37
Staffordshire Division	0:06:16	0:05:49
West Mercia Division	0:07:02	0:06:52
Total	0:06:38	0:05:53

AIR Crews only		
Division	day	night
Birmingham Division	0:11:55	
Black Country Division	0:11:33	0:19:00
C&W Division	0:08:32	
Staffordshire Division	0:11:43	
West Mercia Division	0:12:49	
Total	0:11:39	0:19:00

Average Time Spent on Scene (hh:mm:ss)

Incident based. First on scene to first left scene (where subsequently conveyed) Ambulances and Air Crews only. Entrapments and RSI on scene excluded (where known).

ALL Crews				
Division	day	night		
Birmingham Division	0:29:50	0:30:41		
Black Country Division	0:45:35	0:37:51		
C&W Division	0:35:40	0:51:03		
Staffordshire Division	0:44:40	0:39:41		
West Mercia Division	0:50:54	0:42:40		
Total	0:41:50	0:37:21		

Average Travel Time to Hospital (hh:mm:ss)Response based. Time left scene to time at hospital

LAND Crews only				
Division	day	night		
Birmingham Division	0:12:31	0:13:28		
Black Country Division	0:16:58	0:15:11		
C&W Division	0:18:37	0:18:48		
Staffordshire Division	0:24:19	0:26:34		
West Mercia Division	0:26:22	0:29:33		
Total	0:19:48	0:19:38		

AIR Crews only	
Division	day
Black Country Division	0:08:02
C&W Division	0:08:49
Staffordshire Division	0:17:21
West Mercia Division	0:13:46
Total	0:12:38

Average Total Time spent on Cases (hh:mm:ss)

Incident based. First allocated time to latest time clear

ALL Crews		
Division	day	night
Birmingham Division	1:23:12	1:31:08
Black Country Division	1:48:16	1:41:55
C&W Division	1:46:22	2:11:37
Staffordshire Division	1:58:00	1:54:35
West Mercia Division	2:00:16	2:06:22
Total	1:47:37	1:47:08

This data does not include cases where the crews are not contacting the Regional Trauma Desk, any trauma transfers or cases which are responded to by out of area resources. The 'division' is based on the location of incident. Excluding defib responses



Major Trauma Network Conveyance Times From 01/05/2015 to 31/05/2015

Average Travel Time to Hospital (hh:mm:ss)

Response based. Time left scene to time at hospital

LAND Crews only	MTCs				
Hospital Attended	day	night			
Birmingham Childrens	0:13:18	0:31:43			
UHB	0:18:00	0:19:06			
UHCW	0:18:02	0:18:35			
Total	0:17:12 0:20:04				

AIR Crews only	MTCs
Hospital Attended	day
UHB	0:12:48
UHCW	0:14:05
Total	0:13:29

LAND Crews only	Other Des	stinations		
Hospital Attended	day	night		
Alexandra	0:19:28			
Burton		0:27:42		
City (Birmingham)	0:13:45			
County Hospital (Stafford)	0:25:23	0:06:49		
Good Hope	0:18:26			
Heartlands	0:15:56	0:14:22		
Hereford County	0:19:19	0:20:23		
New Cross	0:18:17	0:05:21		
Princess Royal	0:17:23	0:13:34		
Royal Shrewsbury	0:25:02	0:26:11		
Royal Stoke Univ Hosp	0:24:15	0:26:59		
Russells Hall	0:19:05	0:10:31		
Sandwell	0:08:13	0:04:00		
Walsall Manor	0:26:11	0:29:17		
Warwick	0:20:40	0:21:03		
Worcestershire Royal	0:31:48	0:11:45		
Total	0:21:19	0:18:50		

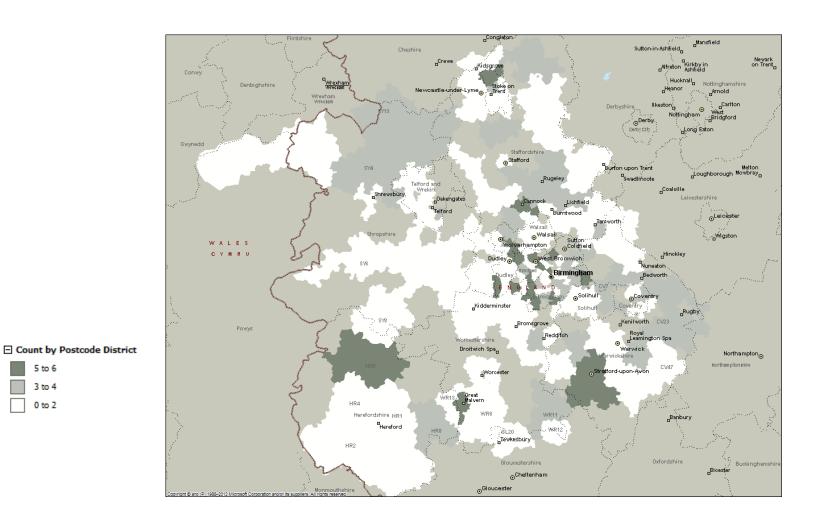
AIR Crews only	Other Destinations
Hospital Attended	day
Royal Stoke Univ Hosp	0:10:09
Unspecified Hospital	0:16:26
Total	0:10:50

This data does not include cases where the crews are not contacting the Regional Trauma Desk, any trauma transfers or cases which are responded to by out of area resources. Excluding defib responses



Major Trauma Activity by Postcode Area

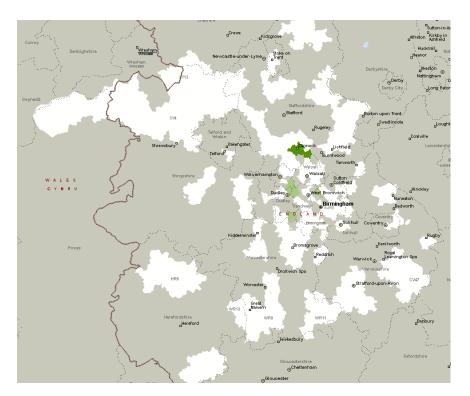
April to May 2015



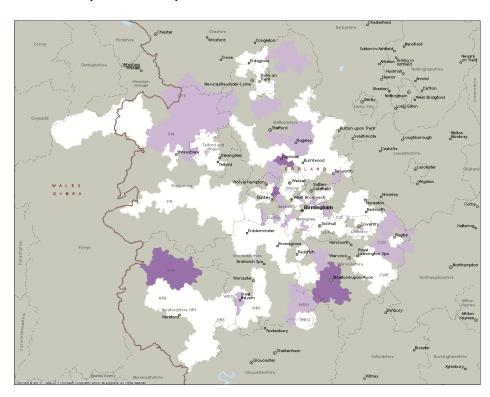
Major Trauma Activity by Postcode Area and Shift

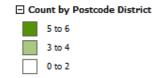
April to May 2015

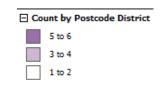
DAY Shift (07:00 - 18:59)



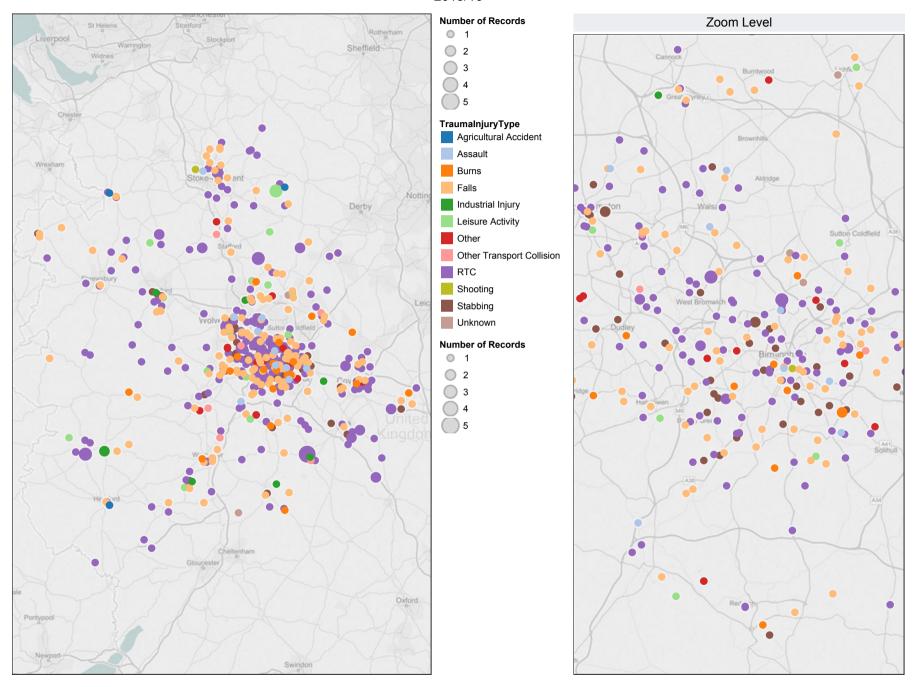
NIGHT Shift (19:00 - 06:59)



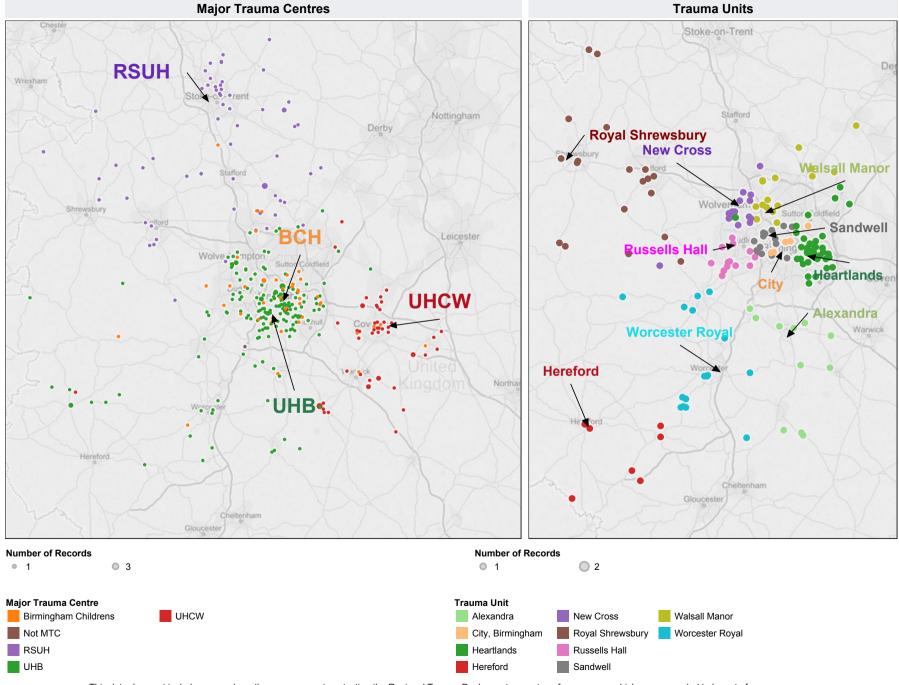




Incident Location of Major Trauma Patients by Type of Incident 2015/16



Incident Location of Patients Conveyed to MTCs and TUs 2015/16





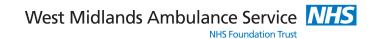


	April	May	June	July	August	September	October	November	December	January	February	March	No Value	YTD
No. of deceased patients	16	16												32

Trauma Injury Type	General Area	Deceased Notes
Stabbing	Handsworth	pt had recieved multiple stab wounds to torso 1 of 2 pts Thoracotomy on scene. pronounced life extinct.
RTC	Henley in Arden	
Shooting	Bignall End, Stoke -on - Trent	Pt shot himself in the stomach with a Shotgun. Two entry wounds, no exit wounds and minimal blood loss but organs disintegrated. Pt was asystolic on arrival
Other Transport Collision	MALVERN	PT HIT BY TRAIN
RTC	Leominster	
Burns	Kingstanding	Pt was extricated by fire from a house fire and cpr given by fire and o/a of Amb pt in cardiac arrest
RTC	Eardisland, Leominster	single vehicle RTC, car overteurned and in hedge. Crew state massive haemorrhage on scene. ROLE @08.59 pr crew.
RTC	Bilston	ASO states pt is deceased - massive neck trauma - asystolic - multiple upper chest injs
Other Transport Collision	Stone	Female Pt hit by train- deceased. baby found nearby safe and well uninjured
RTC	SANDWELL	RTC Traumatic cardiac arrest passenger of car vs van
Stabbing	Warwick	?Events ?assault ?DSH
RTC	HINSTOCK	traumatic cardaic arrest
RTC	TAMWORTH	Push bike vs Car RTC- traumatic cardaic arrest hmed53 confirmed deceased at scene
Falls	Hanley	Pt fell down stairs ? neck inj. Deceased on arrival
RTC	Hereford Hospital	
Stabbing	Warwick	

Total 16

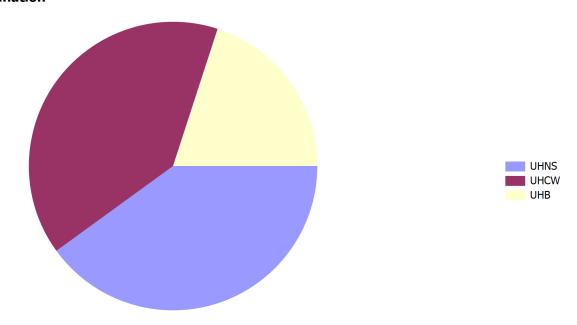




	April	May	June	July	August	September	October	November	December	January	February	March	YTD
No. of Out of Area Cases	3	2											5

Case Origin						
Other / Unknown 1						
NWAS	1					
South Central	1					
EMAS	1					
WELSH AMB Service	1					
Total	5					
Tool Triggered By						
Step 1: Vital Signs	2					
Step 2: Anatomy of Injury	3					
Total	5					
Trauma Injury Type						
Falls	1					
RTC	3					
Leisure Activity 1						
Total	5					

Patient Destination

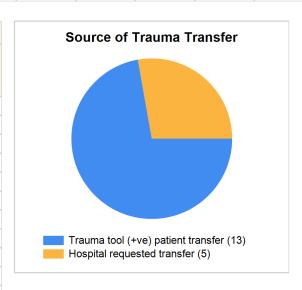




Data includes out of area transfers

	April	May	June	July	August	September	October	November	December	January	February	March	YTD
No. of Transfers	5	13											18

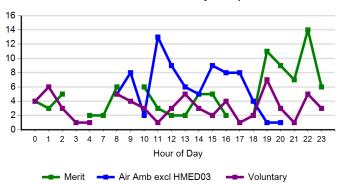
		Transfer To							
Transfer From	Birmingham Childrens	Not MTC	RSUH	ИНВ	инсм	Tota			
Alexandra	0	0	0	1	0	1			
City, Birmingham	1	0	0	0	0	1			
Heartlands	1	0	0	1	0	2			
Hereford	0	1	0	0	1	2			
LEH	1	0	0	0	2	3			
Royal Shrewsbury	0	0	5	0	0	5			
Russells Hall	0	0	0	1	0	1			
Sandwell	1	0	0	0	0	1			
UHB	0	1	0	0	0	1			
Walsall Manor	1	0	0	0	0	1			
Total	5	2	5	3	3	18			



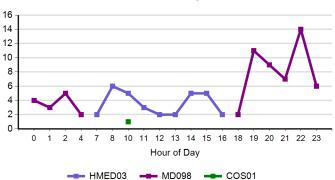


West Midlands Ambulance Service NHS Foundation Trust

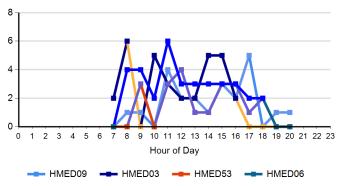
All Cases Attended - By Group



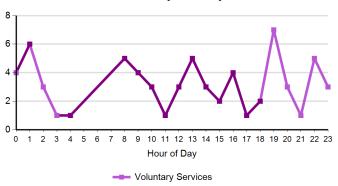
All Cases Attended by MERIT



All Cases Attended by Air Ambulance

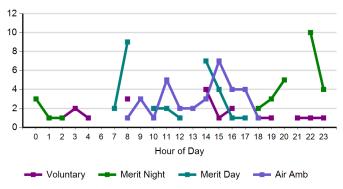


All Cases Attended by Voluntary Services

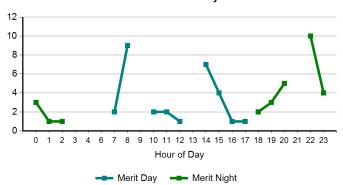


^{*} Please note the scales on the charts above are not the same

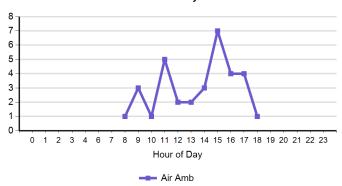
Trauma Cases Attended - By Group



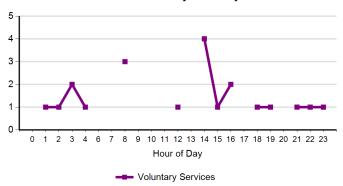
Trauma Cases Attended by MERIT



Trauma Cases Attended by Air Ambulance



Trauma Cases Attended by Voluntary Services







MERIT Report From 01/05/2015 to 31/05/2015

Responses at scene by Chief Complaint (All Cases)

	Total	Air Amb excl HMED03	Merit	Voluntary
Trauma	32	14	12	6
Falls	31	12	13	6
Unconscious	30	9	8	13
RTC	26	11	9	6
RTC EntrapmentEjection Rollover	22	7	9	6
RTC Multiple Patients	21	5	13	3
Stabbing	11	1	7	3
Assaults	10		4	6
Cardiac Arrest	9	1	6	2
Generally III	8	4		4
Psychiatric or Suicide	8		5	3
Life Threatening Situation	6		3	3
Chest Pain	4	3		1
Red 2	3	2	1	
Breathing Problems	2		1	1
Green 2	2	2		
Overdose	2		1	1
Convulsions	1			1
Abdo Pain	1	1		
Drowning	1		1	
Head Pain	1		1	
Traumatic Inj	1	1		
Dx011	1		1	
Building On Fire	1			1
Burn	1		1	
Bleeding Non Traumatic	1	1		
Running Call	1			1
Red 1	1	1		
No Value	1	1		
Stroke	1	1		
Fainting	1	1		
Unknown Problem	1	1		
Total	242	79	96	67

Responses at scene by Injury Type (Trauma Cases)

	Total	Air Amb	Merit Day	Merit Night	Voluntary
RTC	71	22	21	17	11
Falls	19	4	4	5	6
Stabbing	8	1		4	3
Industrial Injury	4	3	1		
Other Transport Collision	3	1		1	1
Leisure Activity	3	1	2		
Burns	2			2	
Assault	1		1		
Agricultural Accident	1	1			
Other					
Unknown					
Shooting					
Total	112	33	29	29	21



West Midlands Ambulance Service NHS Foundation Trust

Transports by Destination (All Cases)

	Total	Air Amb excl HMED03	Merit	Voluntary
New Queen Elizabeth Hosp	19	4	14	1
Royal Stoke Univ Hosp	17	10	7	
Uni Hospital Cov & War	15	12	3	
Worcestershire Royal	4	3		1
Hereford County	3	3		
Birmingham Childrens	2	1	1	
Russells Hall	2		1	1
Unspecified Hospital	2	2		
Heartlands	2		2	
Alexandra	1	1		
ROYAL DERBY HOSPITAL	1	1		
City (Birmingham)	1			1
Gloucester Dialysis Unit	1	1		
Total	70	38	28	4

Transports by Destination (Trauma Cases)

	Total	Air Amb	Merit	Voluntary
Heartlands	2		2	
UHB	14	2	11	1
Royal Stoke Univ Hosp	9	3	6	
Russells Hall	1			1
UHCW	10	9	1	
Unspecified Hospital	1	1		
Total	37	15	20	2

Average time on scene per response (All Cases)

	Total	Air Amb excl HMED03	Merit	Voluntary
Average	0:38:22	0:37:16	0:36:41	0:42:04

Average time on scene per response * (Trauma Cases)

	Total	Air Amb	Merit	Voluntary
Average	0:48:48	0:45:53	0:45:45	1:01:47

* For Trauma cases where the callsigns are in the specified list Merit = COS01,HMED03,MD098
Air Amb = HMED06, HMED09, HMED53
Voluntary = MD callsigns excluding MD098 and MD099
Entrapments and RSI on scene are excluded (where known).

Average time on scene per response * (Trauma Cases where RSI was undertaken)

	Total	Air Amb	Merit	Voluntary
Average	1:04:47	0:55:35	0:39:00	2:27:38

* For Trauma cases where the callsigns are in the specified list Merit = COS01,HMED03,MD098
Air Amb = HMED06, HMED09, HMED53
Voluntary = MD callsigns excluding MD098 and MD099
Entrapments are excluded (where known).



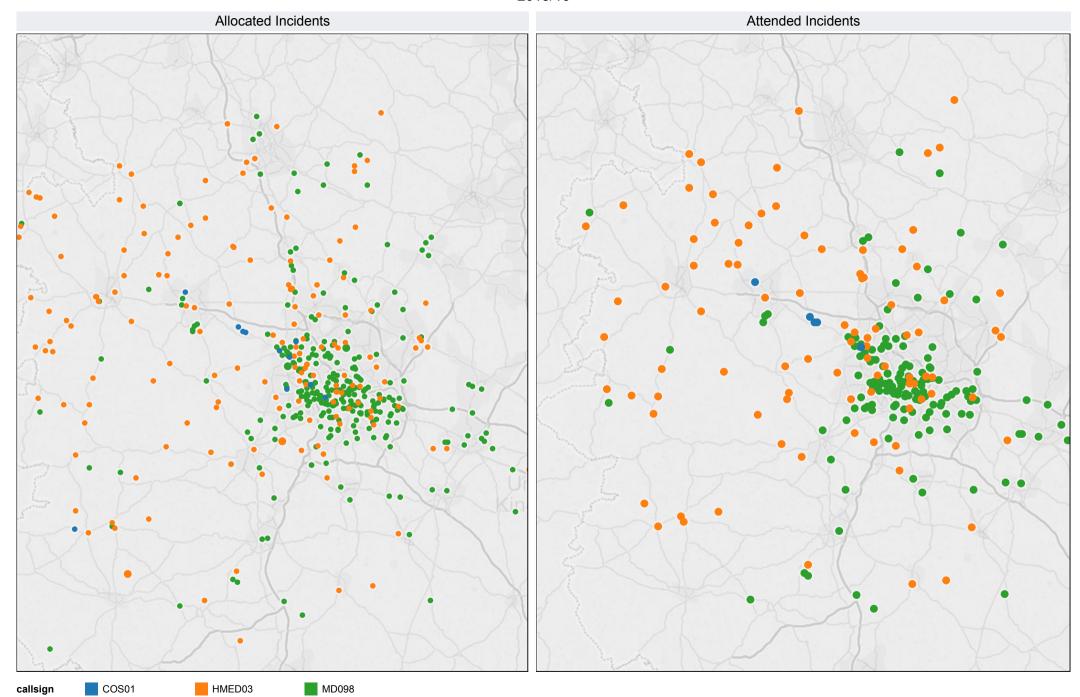
MERIT Report From 01/05/2015 to 31/05/2015

Incident Job Cycle Time for Transfers to MTC undertaken by MERIT (All Cases)

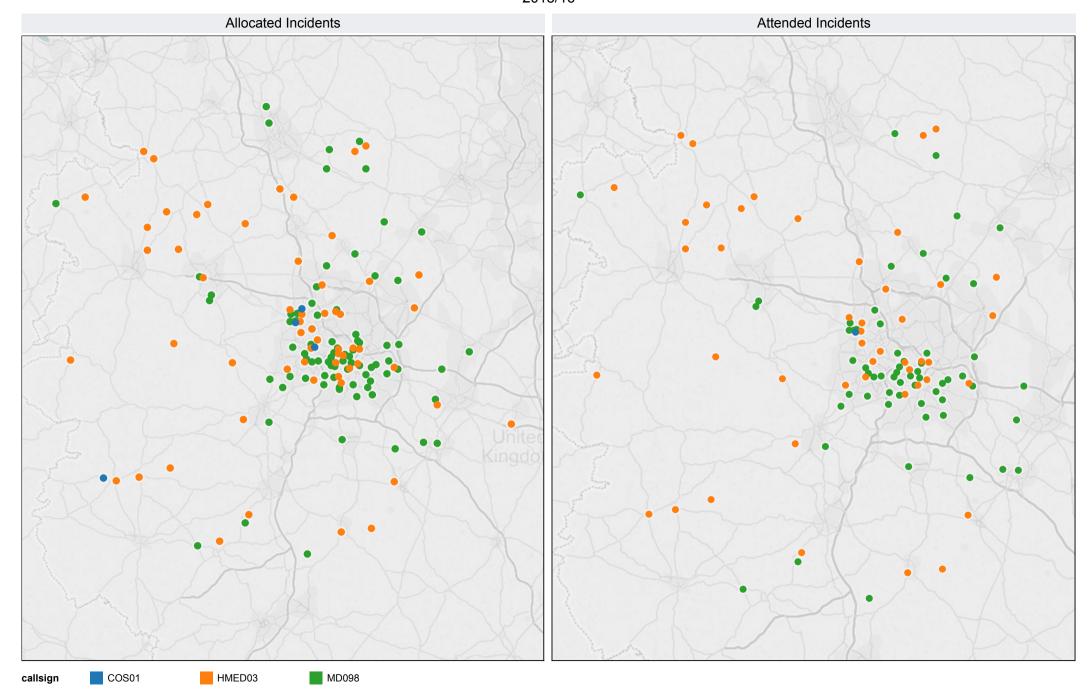
Case Nr	Date	Call Sign	Transfer From	Transfer To (MTC)	Time Call Connected	Max Clear	Job Cycle
W10052015_02369	10/05/15	MD098	Staffs General	Birmingham Childrens	10/05/2015 20:15:42	10/05/2015 23:08:42	2:53:00
1 Cases Average Incident Job Cycle (Call Connect to maximum clear time)						2:53:00	

Data shows transfers from a WMAS hospital (TU / LEH) to an MTC undertaken by MERIT (call signs HMED03, COS01 or MD098).

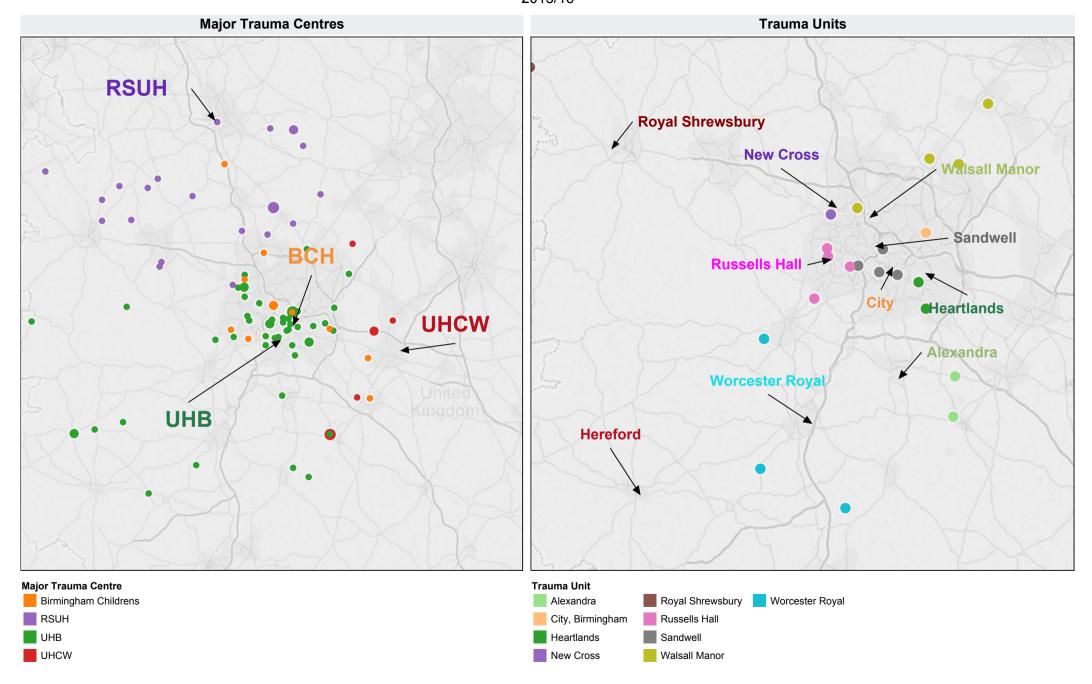
MERIT Activity (All cases from CAD) 2015/16



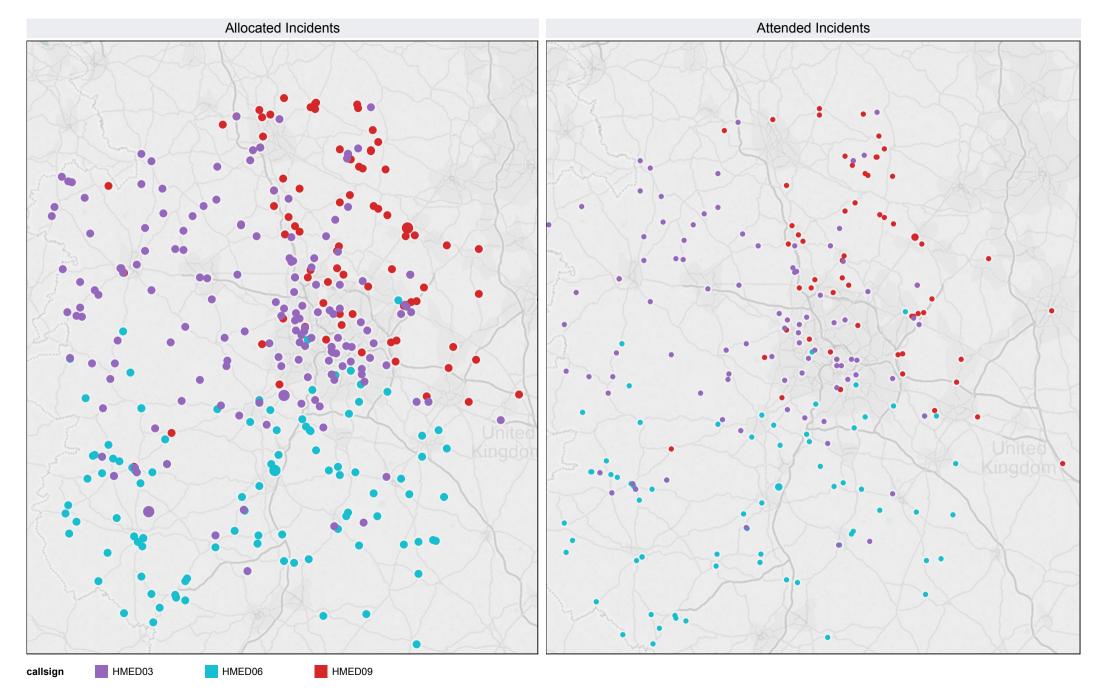
MERIT Activity (Trauma +ve cases only)



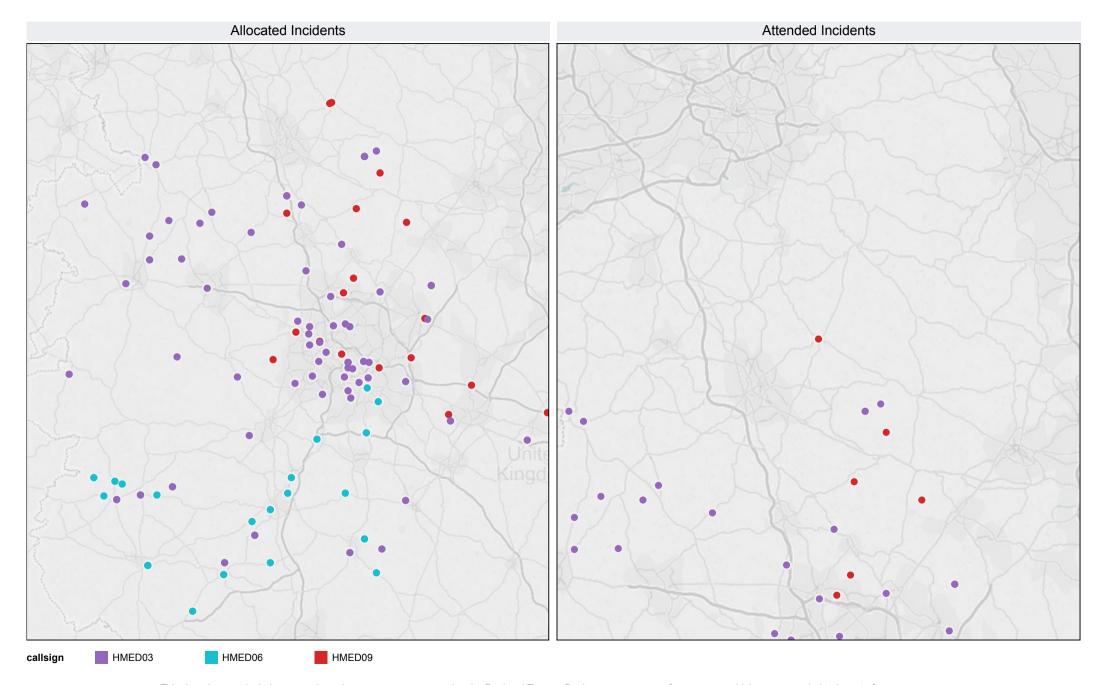
Incident Location of Trauma +ve Patients Conveyed to MTCs and TUs by MERIT 2015/16



Air Ambulance Activity (All cases from CAD) 2015/16



Air Ambulance Activity (Trauma +ve cases only)



Incident Location of Trauma +ve Patients Conveyed to MTCs and TUs by Air Ambulance 2015/16

